Door Spec Examples



60 in. x 80 in. Craftsman Bungalow 6 Lite Right-Hand Inswing Wheat Stained Wood Prehung Front Door 10 in. Sidelites

Dimensions

Door Height (in.)	80	Jamb Size (in.)	4-9/16"
Door Thickness (in.)	1.75 in	Rough Opening Height (In.)	82 in
Door Width (in.)	60	Rough Opening Width (In.)	61.5 in

Details

Bore Type	Double Bore	Glass Shape	Square Lite
Color Family	Light Brown	Glass Style	Clear
Color/Finish	Autumn Wheat	Hinge Finish	Bronze
Door Configuration	Single door with Sidelites	Hinge Type	Ball Bearing
Door Glass Insulation	Low-E	Included	No Additional Items Included
Door Handing	Right-Hand/Inswing	Material	Wood
Door Style	Craftsman	Number of Hinges	3
Door Type	Exterior Prehung	Number of Lites	6 Lite
Features	Brickmold,Interior Casing,Lockset Bore (Double Bore),Tamper-Proof Hinges,Weatherstripping	Panel Type	3 Panel
Finish Type	Stained	Product Weight (lb.)	360 lb
Frame Material	Wood	Returnable	90-Day
Glass Caming Finish	No caming	Suggested Application	Front
Glass Layout	1/4 Lite		

Window Spec examples:










Dimensions

Difficultions			
Grid Width (in.)	None	Product Width (in.)	37.625
Jamb Depth (in.)	4.5	Rough Opening Height (In.)	56.875
Product Depth (in.)	6.13	Rough Opening Width (in.)	37.625
Product Height (n.)	56.875	Width (in.) x Height (in.)	37.625 x 56.875


Details

Exterior Color/Finish Family	White	Interior Colou/Finish Family	Unfinished Wood
Features	Paintable/Stainable,Titt-In Cleaning	Number of Locks	1
Frame Material	Wood	Product Weight (lb.)	72lb
Glass Type	Low-E Glass	Solar Heat Gain Coefficient	0.31
Glazing Type	Double-Pane	U-Factor	0.29
Hardware Color/Finish Family	Gray	Window Use Type	New Construction,Replacement
Included	Hardware,Screen		



Please include an inset drawing that shows measurements for trims/sills/ etc for windows and doors

#105 pattern wood siding






#117 pattern wood siding





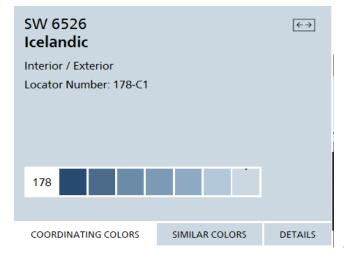
Paint chip samples



Main body color



Trim color



Accent color


Masonry






































Holmes 10X8 Wh 4200 Garage Door A632531

SPECIFICATIONS

Color	White
Insulated	No
Material	Steel
Size	10 Ft. W X 8 Ft. H
Spring	Ez-set Torsion Spring (1)
UPC	092134033023
Weight	181.9000
Track Radius	12 ln.