### Memorandum



**DATE** October 20, 2023

TO Honorable Mayor and Members of the City Council

October 25, 2023 City Council FINAL Agenda – Additions/Revisions/Deletions Memorandum

On October 13, 2023, a DRAFT City Council Agenda for October 25, 2023, was provided for your review. This memorandum outlines any additions, revisions or deletions made to the FINAL agenda after the distribution of the DRAFT agenda. In addition, we have highlighted agenda items which have been briefed to the City Council and/or Committee by briefing memorandums.

Additional items and deletions to the DRAFT agenda are outlined below, including *revisions* to the FINAL agenda are underlined in blue and *deletions* are strikethrough in red. A brief explanation for revisions along with staff's contact information is provided.

### **Additions:**

34. 23-2774 Authorize a public hearing to be held on November 8, 2023 to receive comments on the proposed amendments to the Project Plan and Reinvestment and Reinvestment Zone Financing Plan ("Plan") for Tax Increment Reinvestment Zone Number Fifteen, the Fort Worth Avenue Tax Increment Financing ("TIF") District (the "TIF District") to: (1) increase the geographic area of the TIF District by approximately 372 acres. extending west along West Commerce Street and Singleton Boulevard, to west of North Hampton Road, primarily to Manila Road, and incorporating property north of Fort Worth Avenue and south of Remond Drive, east of North Hampton Road; (2) maintain 70% City participation in the TIF District through the remaining term of the TIF District; (3) redefine and reallocate budget categories; and (4) make corresponding modifications to the TIF District's boundary and Plan; and, at the close of the public hearing, consider an ordinance amending Ordinance No. 27129, previously approved on March 26, 2008, as amended, to reflect these

### **Revisions:**

11. 23-2616 Authorize the Dallas Public Facility Corporation to (1) acquire, develop, and own Banyan Flats, a mixed-income, multifamily development to be located at 2020 North Beckley Avenue (Project); and (2) enter into a seventy-five-year lease agreement with Bishop Arts JV, LLC or its affiliate, for the development of the Project - Estimated Revenue Foregone: General Fund

amendments - Financing: No cost consideration to the City

DATE October 20, 2023

SUBJECT October 25, 2023 City Council FINAL Agenda – Additions/Revisions/Deletions Memorandum

PAGE 2 of 3

\$2,277,286.00155,356.00 (15 Years of Estimated Taxes For 75 years; see Fiscal Information)

This item is being revised to update the Agenda Information Sheet to reflect lease revenues and forgone taxes over the 75-year period to show net revenue. Please contact Cynthia Rogers-Ellickson, Interim Director, Department of Housing & Neighborhood Revitalization, at 214-670-3601, for more information.

### **Deletions:**

- 18. 23-2706 Authorize (1) rescinding Resolution No. 22-1011, previously approved on June 22, 2022 that authorized the execution of an interlocal agreement with Dallas County (County) to accept funds in an amount not to exceed \$10,000,000.00; (2) the acceptance of a \$2,500,000.00 grant from the County's allocated American Rescue Plan Act (ARPA) Coronavirus State and Local Fiscal Recovery Grant Funds; and (3) execution of a subrecipient agreement using such funds for the redevelopment of 4150 Independence Drive, Dallas, Texas 75237 (city-owned real property) to provide supportive housing and services for households at or below the 30% Area Median Income for the period October 25, 2023 to September 30, 2026 Not to exceed \$2,500,000.00 Financing: FY22 Dallas County ARPA Grant Funds This item is being deleted due to pending approval by the Dallas County Commission Court. Please contact Christine Crossley, Director, Office of Homeless Solutions, at 214-671-1291, for more information.
- 26. 23-2546 Authorize two-year construction services contracts, with two one-year renewal options, for job order contracting services at City facilities with Brown & Root Industrial Services, LLC, Phoenix I Restoration and Construction, LLC, METCO Engineering dba METCO, Gilbert May Inc. dba Phillips May Corporation, and York Builders Inc., most advantageous proposers of sixteen Not to exceed \$15,000,000.00 with renewable options in an amount of \$250,000.00 for each additional year Financing: Park and Recreation Facilities (General Obligation Bond Funds) (\$9,200,000.00); Multi-Year Funds (\$1,050,000.00); Texas Parks and Wildlife Department Coronavirus State and Local Fiscal Recovery Fund Grant Funds (\$2,700,000.00); and General Funds (\$2,050,000.00) (subject to annual appropriations)

This item is being deleted due to funding. Please contact John Jenkins, Director, Park & Recreation Department, at 214-670-4073, for more information.

October 20, 2023

SUBJECT October 25, 2023 City Council FINAL Agenda – Additions/Revisions/Deletions Memorandum

PAGE 2 of 3

A memorandum was previously provided to Committee and/or City Council regarding the following items. A link to the memorandums is attached for more information.

5. 23-2622 An ordinance authorizing the issuance and sale of City of Dallas, Texas Waterworks and Sewer System Revenue Bonds, Series 2023C, in the amount of \$34,000,000 to the Texas Water Development Board; awarding the sale of the bonds; approving the execution of agreements in connection with the sale of the bonds; and all other matters related thereto - Not to exceed \$330,050 - Financing: Dallas Water Utilities Fund

The City Council was briefed by memorandum regarding this matter on April 15, 2022.

The Government Performance and Financial Management Committee was briefed by memorandum regarding this matter on August 22, 2022.

The Government Performance and Financial Management Committee was briefed by memorandum regarding this matter on October 24, 2022

- 9. 23-2612 Authorize (1) the approval of the City Council of the City of Dallas, to act as the applicable elected representative, as defined by Section 147(f)(2)(E) of the Internal Revenue Code of 1986, as amended (Code), of the issuance of multifamily residential mortgage revenue bonds (Bonds) issued by the City of Dallas Housing Finance Corporation (DHFC or Issuer) in one or more series of tax-exempt bonds in an amount not to exceed \$25,000,000.00; proceeds of the Bonds will be loaned to TX Ferguson 2022, LTD to finance a portion of the cost of the renovation of units for an affordable multifamily complex to be known as Estates at Ferguson and located at 9220 Ferguson Road, Dallas, Texas (Development); and (2) the approval of the application of the Texas Housing Finance Corporations Act, Chapter 394, Local Government Code (Act), to the property on which the Development will be constructed and the use of proceeds of the bonds issued by the DHFC pursuant to the Act to finance and construct the Development: a public hearing with respect to the Bonds and the Development was held on September 14, 2023, after reasonable public notice was published in a newspaper of general circulation in the City of Dallas all in compliance with Section 147(f) of the Code - Financing: No cost consideration to the City The Housing and Homelessness Solutions Committee was briefed by memorandum regarding this matter on September 19, 2023.
- 10. 23-2609 Authorize a resolution to authorize (1) the Dallas Housing Finance Corporation (DHFC or Corporation) to issue Qualified Mortgage Revenue Bonds (Bonds) for the purpose of obtaining funds to finance home mortgage loans for persons of low and moderate income; and (2) the assignment of the Bonds to be administered by the Texas Department of Housing & Community Affairs (TDHCA) through the Texas Homebuyer Program in an

DATE October 20, 2023

SUBJECT October 25, 2023 City Council FINAL Agenda – Additions/Revisions/Deletions Memorandum

PAGE 2 of 3

amount not to exceed \$61,000,000.00 – Financing: No cost consideration to the City

The Housing and Homelessness Solutions Committee was briefed regarding this matter on September 19, 2023.

Authorize the (1) acceptance of a grant from Cities for Financial Empowerment Fund (CFE) for Financial Empowerment Cities (FE Cities) in the amount of \$170,000.00 to support a financial empowerment programming division for the period July 1, 2023 through August 31, 2025; (2) establishment of appropriations in an amount not to exceed \$170,000.00 in the CFE FE Cities Grant Fund; (3) receipt and deposit of funds in an amount not to exceed \$170,000.00 in the CFE FE Cities Grant Fund; and (4) execution of the grant agreement and all terms, conditions, and documents required by the agreement - Not to exceed \$170,000.00 - Financing: Cities for Financial Empowerment Grant Funds

The Workforce, Education and Equity Committee was briefed by memorandum regarding this matter on October 10, 2023.

Please feel free to reach out to me or Kimberly Bizor Tolbert, Deputy City Manager if you have questions or should you require additional information at this time.

c: Tammy Palomino, City Attorney
Mark Swann, City Auditor
Bilierae Johnson, City Secretary
Preston Robinson, Administrative Judge
Kimberly Bizor Tolbert, Deputy City Manager
Jon Fortune, Deputy City Manager

Majed A. Al-Ghafry, Assistant City Manager
M. Elizabeth (Liz) Cedillo-Pereira, Assistant City Manager
Dr. Robert Perez, Assistant City Manager
Carl Simpson, Assistant City Manager
Jack Ireland, Chief Financial Officer
Genesis D. Gavino, Chief of Staff to the City Manager
Directors and Assistant Directors

### Memorandum



**DATE October 19, 2023** 

TO Honorable Mayor and Members of the City Council

### SUBJECT M/WBE Participation for October 25, 2023 Council Agenda

The policy of the City of Dallas is to engage certified Minority and Women-owned Business Enterprises (M/WBEs) to the greatest extent feasible on the City's architecture & engineering, construction, goods, and professional services contracts. The City's Business Inclusion and Development Policy (BID Policy) is overseen by the Business Inclusion and Development (BID) division of the Small Business Center, which is providing this summary of M/WBE participation for the October 25, 2023 City Council Agenda.

As a reminder, the M/WBE goals that became effective on October 1, 2020 are:

Architecture & Engineering	Construction	Professional Services	Other Services	Goods
34.00%	32.00%	38.00%	N/A	32.00%

For this agenda, BID reviewed **7** agenda items; **4** items on this agenda include an M/WBE goal. Of those **4** items, **1** exceeded the goal, **1** met the goal, and **2** did not meet the goal but complied with the BID policy. This agenda includes **3** items that did not have an applicable M/WBE. The table below provides a summary of M/WBE participation for this agenda.

#	Contract Amount	Procurement Category	M/WBE Goal	M/WBE Subcontracting %	M/WBE Overall Participation %	M/WBE Overall \$	Status
13	\$576,128.50	Construction	32.00%	0.00%	0.00%	\$0.00	M/WBE N/A Emergency Ratification.
19	\$0.00	Other Services	N/A	N/A	N/A	N/A	M/WBE N/A Interlocal Agreement
20	\$182,000.00	Other Services	N/A	N/A	N/A	N/A	M/WBE N/A Other Services. Prime is MBE.
21	\$4,081,988.85	Other Services	23.80%*	23.79%	23.79%	\$971,513.21	Does not meet goal
24	\$360,000.00	Architecture & Engineering	34.00%	35.55%	35.55%	\$127,997.50	Exceeds Goal
26	\$15,000,000.00	Construction	32.00%	32.00%	32.00%	\$4,800,000.00	Meets Goal
30	\$378,600.00	Architecture & Engineering	25.66%*	3.43%	21.64%	\$13,000.00	Does Not Meet Goal

<sup>\*</sup>This item reflects the previous BID Policy goal.

October 19, 2023

SUBJECT M/WBE Participation for October 25, 2023 Council Agenda

PAGE 2 of 2

### The following items do not meet the M/WBE goal, but comply with the BID Policy:

**Agenda Item No. 21** Authorize Supplemental Agreement No. 2 to increase the service contract with Sigma Surveillance, Inc. dba STS360 for the purchase and installation of hardware and software for a video surveillance camera system. Award amount will not exceed \$4,081,988.85. One MBE firm is subcontracted for this project.

**Agenda Item No. 30** Authorize Supplemental Agreement No. 1 to the professional services contract with Terracon Consultants, Inc. to provide additional work at various sites to complete elevator systems maintenance, roof and heating, ventilation, and air conditioning replacements. Award amount will not exceed \$378,600.00. One WBE firm is subcontracted for this project.

#### **Local Businesses**

The table below provides the count of businesses by location for prime contractors and M/WBE subcontractors. There are a total of 11 prime contractors considered in this agenda. The local status for each prime contractor and the percentage of local workforce is also included in the agenda information sheet.

Vendor	Local		Non-Local		Total
Prime	7 63.63%		4	36.36%	11
M/WBE Sub	3	60.00%	2	40.00%	5

Please feel free to contact me or Joyce Williams, Director of the Small Business Center, if you have any questions or should you require additional information.

Kimberly Bizor Tolbert Deputy City Manager

C:

TC Broadnax, City Manager
Tammy Palomino, City Attorney
Mark Swann, City Auditor
Bilierae Johnson, City Secretary
Preston Robinson, Administrative Judge
Kimberly Bizor Tolbert, Deputy City Manager
Jon Fortune, Deputy City Manager

Majed A. Al-Ghafry, Assistant City Manager
M. Elizabeth (Liz) Cedillo-Pereira, Assistant City Manager
Dr. Robert Perez, Assistant City Manager
Carl Simpson, Assistant City Manager
Jack Ireland, Chief Financial Officer
Genesis D. Gavino, Chief of Staff to the City Manager
Directors and Assistant Directors



Agenda Item #	Contract Amount	Procurement Category	M/WBE Goal			
	\$576,128.50	Construction	32.00%			
23-2523 13	M/WBE Subcontracting %	M/WBE Overall %	M/WBE Overall Participation \$			
	0.00%	0.00%	\$0.00			
Subject:	Authorize an increase in the emergency construction services contract with Camino Construction, L.P. to add funding for the extra work to stabilize the slope next to the pavement at the 1300 block of North Cockrell Hill Road from Davis Street to Pinnacle Point Drive - Not to exceed \$576,128.50, from \$1,225,088.00 to \$1,801,216.50 - Financing: Street and Alley Improvement Fund (subject to annual appropriations)					
The Business Inclusion and Development Policy does not apply to Emergency Ratifications, however the prime is MWBE.						
· · · · · · · · · · · · · · · · · · ·	Camino Construction, L.P., Non-Local, HM, 100% - Construction Services (Prime Contractor)					
Camino Construction,	L.P Non-local; W	orkforce – 75.00% Local				

Agenda Item #	Contract Amount	Procurement Category	M/WBE Goal			
	\$0.00	Other Services	N/A			
23-2524 19	M/WBE Subcontracting %	M/WBE Overall %	M/WBE Overall Participation \$			
	N/A	N/A	N/A			
Subject:	Authorize a three-year interlocal purchasing agreement for prepaid payroll card services for the City Controller's Office with U.S. Bank National Association through the Housing Authority of the City of Dallas interlocal agreement - Financing: No cost consideration to the City					
The Business Inclusion and Development Policy does not apply to Interlocal Purchasing Agreements.						
U.S. Bank National Association - Non-local; Workforce - 0.23% Local						



Agenda Item #	Contract Amount	Procurement Category	M/WBE Goal			
	\$182,000.00	Other Services	N/A			
23-2595 20	M/WBE Subcontracting %	M/WBE Overall %	M/WBE Overall Participation \$			
	N/A	N/A	N/A			
Subject:	Subject:  Authorize a four-year service contract for cost/revenue study of fees associated with City provided services for Budget and Management Services - MGT of America Consulting, LLC, most advantageous proposer of three - Not to exceed \$182,000 - Financing: General Fund (subject to annual appropriations)					
This item is Other Services which does not have an availability and disparity participation goal; however the prime contractor is subcontracting with certified MBE.						
Olivier, Inc., L, BF, 5.00% - Fee Study						
MGT of America Cons	sulting, LLC – Local;	; Workforce – 3.28% Loca	al			

Agenda Item #	Contract Amount	Procurement Category	M/WBE Goal			
	\$4,081,988.85	Other Services	23.80%*			
23-2596 21	M/WBE Subcontracting %	M/WBE Overall %	M/WBE Overall Participation \$			
	23.79% IM	23.79% IM	\$971,513.21			
Subject:	Authorize Supplemental Agreement No. 2 to increase the service contract with Sigma Surveillance, Inc. dba STS360 for the purchase and installation of hardware and software for a video surveillance camera system managed by the Department of Information and Technology Services - Not to exceed \$4,081,988.85, from \$16,327,955.38 to \$20,409,944.23 - Financing: General Fund (\$509,400.00), Data Services Fund (\$3,572,588.85) to be reimbursed by December 2023 from the Master Lease Equipment Fund (\$3,237,398.99) (subject to annual appropriations)					
		usion and Development F	Policy M/WBE goal.			
	This contract does not meet the M/WBE goal.  KM Infotech, Inc, IM, Non-Local, 23.79% - Security System Services					
	· ·	, ,				
Sigma Surveillance, Ir	nc. dba STS360 – Lo	ocal; Workforce – 65.38%	6 Local			



Agenda Item #	Contract Amount	Procurement Category	M/WBE Goal		
	\$360,000.00	Architecture & Engineering	34.00%		
23-2594 24	M/WBE Subcontracting %	M/WBE Overall %	M/WBE Overall Participation \$		
	35.55%	35.55% PM, WF	\$127,997.50		
Subject:	Authorize a professional services contract with Huitt-Zollars Inc. for design development, construction documents, environmental services, and construction administration for the extension of the trail within an abandoned railroad right-of-way for the SoPac Trail Improvements Project from Greenville Avenue to Meadow Road to the Northaven Trail - Not to exceed \$360,000.00 - Financing: SOPAC Trail Grant Fund				
This contract exceeds the M/WBE goal.					
Lim & Associates, Inc., Local, PM, 22.22% - Survey Integrated Environmental Solutions, LLC dba IES, LLC, Non-local, WF, 13.33% - Environmental					
Huitt-Zollars Inc Loc	cal; Workforce - 21.7	'0% Local			

Agenda Item #	Contract Amount	Procurement Category	M/WBE Goal			
	\$15,000,000.00	Construction	32.00%			
23-2546 26	M/WBE Subcontracting %	M/WBE Overall %	M/WBE Overall Participation \$			
	32.00%	32.00%	\$4,800,000.00			
Subject:	Authorize two-year construction services contracts, with two one-year renewal options, for job order contracting services at City facilities with Brown & Root Industrial Services, LLC, Phoenix I Restoration and Construction, LLC, METCO Engineering dba METCO, Gilbert May Inc. dba Phillips May Corporation, and York Builders Inc., most advantageous proposers of sixteen - Not to exceed \$15,000,000.00 with renewable options in an amount of \$250,000.00 for each additional year - Financing: Park and Recreation Facilities (General Obligation Bond Funds) (\$9,200,000.00); Multi-Year Funds (\$1,050,000.00); Texas Parks and Wildlife Department Coronavirus State and Local Fiscal Recovery Fund Grant Funds (\$2,700,000.00); and General Funds (\$2,050,000.00) (subject to annual appropriations)					
		Facilities have a 32.00 tion – Local, HM (Prime	•			
•		· · · · · · · · · · · · · · · · · · ·	,			
	Brown & Root Industrial Services, LLC - Local; Workforce - 0.00% Local METCO Engineering dba METCO - Local; Workforce - 0.00% Local					
Phoenix I Restoration and Construction, LLC -Non-local; Workforce - 0.00% Local						
Gilbert May Inc. dba F York Builders IncNo		ition - Local; Workforce - · 0.00% Local	0.00 % Local			



Agenda Item #	Contract Amount	Procurement Category	M/WBE Goal			
	\$378,600.00	Architecture & Engineering	25.66%*			
23-2494 30	M/WBE Subcontracting %	M/WBE Overall %	M/WBE Overall Participation \$			
	3.43%	This Item 3.43% WF Overall Item 21.64% WF, IM	\$13,000.00			
Subject:	Authorize Supplemental Agreement No. 1 to the professional services contract with Terracon Consultants, Inc. to provide additional work at various sites to complete elevator systems maintenance, roof and heating, ventilation, and air conditioning replacements - Not to exceed \$378,600.00, from \$1,557,880.00 to \$1,936,480.00 - Financing: Water Capital Improvement F Fund (\$164,986.08), Water Capital Improvement G Fund (\$164,986.07), and Storm Drainage Management Capital Construction Fund (\$48,627.85)					
	vious Business Incl	usion and Development F	·			
This contract does n		•				
Supplemental Agreement No. 1 – Overall participation 21.64%  Crenshaw Consulting Group, Local, WF, 4.13% - Roof Consulting/CAD  JQ Infrastructure, LLC, Local, IM, 5.16% - Civil/Structural  HRO Architects, Local, WF, 4.13% - Architectural  Axxis Building Systems, Inc, Non-Local, WF, 7.28% - MEP  Steve Moody Micro Services, Local, WF, 0.26% - Asbestos Analysis						
-	Texas Roof Management, Local, WF, 0.67% - Core Samples					

This Item – 3.43% MWBE Participation
Texas Roof Management, Local, WF, 3.43% - Core Samples
Terracon Consultants, Inc – Local; Workforce – 27.15% Local

### Memorandum



DATE October 20, 2023

TO Honorable Mayor and Members of the City Council

October 25, 2023 Upcoming Agenda Item #34 – 23-2774 Fort Worth Avenue TIF District

On October 25, 2023, City Council will consider authorizing a public hearing to be held on November 8, 2023 to receive comments on proposed amendments to the Fort Worth Avenue TIF District Plan.

On October 10, 2023, the Fort Worth Avenue TIF District Board of Directors reviewed and unanimously recommended City Council approval of proposed amendments to the TIF District Plan.

The proposed amendments include: (1) increasing the geographic area of the TIF District by approximately 372 acres, extending west along West Commerce Street and Singleton Boulevard, to west of North Hampton Road, primarily to Manila Road, and incorporating property north of Fort Worth Avenue and south of Remond Drive, east of North Hampton Road, (2) maintaining 70% City participation in the TIF District through the remaining term of the TIF District, (3) redefining and reallocating budget categories, and (4) making corresponding modifications to the TIF District's boundary and Plan.

The proposed amendments to the Plan would expand the use of the Affordable Housing budget category so that TIF District funds can be used for homeowner stabilization, home repair, and displacement mitigation efforts within and outside the TIF District. The ability to use the Affordable Housing category in the TIF District budget for homeowner stabilization, home repair, and displacement mitigation is important for the TIF District as rapid redevelopment is occurring in and near older established neighborhoods along Singleton Boulevard.

Additionally, obsolete industrial and warehouse sites along West Commerce and throughout the proposed expansion area of the TIF District are becoming increasingly attractive for conversion to residential uses but will require significant infrastructure and site work. With the proposed amendments to the Plan, the TIF District would also be able to assist with redevelopment projects on vacant/underutilized properties, including property currently seeking TIF District funding support as well as several properties along West Commerce where parcels are ripe for conversion from industrial to mixed-income housing and boutique office.

The proposed amendments to the Plan would also provide increased funding capacity to support district-wide initiatives including substantial public infrastructure and public facilities (i.e. fire station) needs.

DATE October 20, 2023

October 25, 2023 Upcoming Agenda Item #34 – 23-2774 Fort Worth Avenue TIF District

PAGE 2 of 2

C:

On November 6, 2023, staff will provide a detailed briefing to the Economic Development Committee regarding this matter.

Should you have any questions, please contact Kevin Spath, Assistant Director in the Office of Economic Development, at 214-670-1691 or <a href="mailto:kevin.spath@dallas.gov">kevin.spath@dallas.gov</a>.

Majed A. Al-Ghafry Assistant City Manager

T.C. Broadnax, City Manager
Tammy Palomino, City Attorney
Mark Swann, City Auditor
Bilierae Johnson, City Secretary
Preston Robinson, Administrative Judge
Kimberly Bizor Tolbert, Deputy City Manager
Jon Fortune, Deputy City Manager

M. Elizabeth (Liz) Cedillo-Pereira, Assistant City Manager Dr. Robert Perez, Assistant City Manager Carl Simpson, Assistant City Manager Jack Ireland, Chief Financial Officer Genesis D. Gavino, Chief of Staff to the City Manager Directors and Assistant Directors

### Memorandum



DATE October 20, 2023

TO Honorable Mayor and Members of the City Council

### **SUBJECT Charter Review Commission Update and Amendment Submission Process**

Following the October 12, 2023, meeting of the Charter Review Commission (Commission), staff issued a call for suggested amendments to City Councilmembers, City staff, Charter Review Commissioners, community partners, businesses, and the public. Amendments may be submitted in either English or Spanish by five different methods, including via <a href="mailto:online\_form">online\_form</a> (also <a href="mailto:available\_in\_Spanish">available in\_Spanish</a>), via email (<a href="mailto:charterreview@dallas.gov">charterreview@dallas.gov</a>), by phone, in person, or via mail. The Commission is accepting submissions through December 15 and will take them up for consideration beginning in January 2024 or earlier, at the discretion of the presiding officer.

All suggested amendments will be compiled, reviewed by the appropriate City departments, and provided to the Commission. The Commission is considering amendments that fall into one of three categories:

### Policy amendments

 2014 examples include: revising the redistricting process, requiring ordinances and notices to be posted on the City website, revision of the procedure to remove judges, etc.

### Operational amendments

 2014 examples include: allowing the City Secretary 60 days to review a petition, requiring city council candidates to submit a fee for application, etc.

#### Technical amendments

 2014 examples include: correcting misspellings, updating cross-references, updating the term "officer" to "official," etc.

The Commission plans to consider amendments in these buckets at different meetings beginning in January, subject to the will of the presiding officer. Through December, the Commission plans to review the current Charter in its entirety and to hear from subject matter experts. Commissioners will also be presenting their own amendment proposals. At the Tuesday, October 24 meeting of the Commission, City staff from Communications & Outreach and from the Office of Equity and Inclusion will present a communications plan focused on outreach and accessibility. Staff is coordinating across departments to ensure that the Charter Review process and suggested amendment submission process is clear and accessible in both English and Spanish.

The Commission's final calendar is expected to be approved on October 24<sup>th</sup>. A draft calendar is attached (Appendix A). The Commission will host at least two meetings a month at City Hall and plans to host additional public meetings across Dallas. Locations and times for those meetings are still being finalized by the Commission.

DATE October 20, 2023

SUBJECT Charter Review Commission Update and Amendment Submission Process

PAGE 2 of 2

Commissioners now have access to their City emails. Commissioners are requested to conduct all City-related communications via their City emails, rather than personal emails. Unlike redistricting, Councilmembers are allowed to communicate directly with commissioners. A contact list is attached (Appendix B).

The <u>Charter Review webpage</u> contains up-to-date information about the Commission, its timeline, and its processes. It also includes 2014 Charter Review documents. You will continue to receive periodic updates as work advances.

Should you have any questions, please contact Jake Anderson, Manager – Government Affairs, at james.anderson1@dallas.gov.

Sincerely,

Carrie Rogers

Director

Office of Government Affairs

T.C. Broadnax, City Manager
Tammy Palomino, City Attorney
Mark Swann, City Auditor
Bilierae Johnson, City Secretary
Preston Robinson, Administrative Judge
Kimberly Bizor Tolbert, Deputy City Manager
Jon Fortune, Deputy City Manager

Majed A. Al-Ghafry, Assistant City Manager
M. Elizabeth (Liz) Cedillo-Pereira, Assistant City Manager
Dr. Robert Perez, Assistant City Manager
Carl Simpson, Assistant City Manager
Jack Ireland, Chief Financial Officer
Genesis D. Gavino, Chief of Staff to the City Manager
Directors and Assistant Directors

# **September 2023 – Charter Review Commission**

Sunday	Monday	Tuesday	Wednesday	Thursday	Friday	Saturday
					1	2
3	Labor Day City Holiday	5	6	7	8	9
10	11	12	13	14	Rosh Hashanah begins at Sundown	Rosh Hashanah
17 Rosh Hashanah	18	19	20	21	22	23
24 Yom Kippur begins at sundown	Yom Kippur	26	Charter Review Commission Reception & Orientation 5 p.m.	28	29	30

# October 2023

Sunday	Monday	Tuesday	Wednesday	Thursday	Friday	Saturday
1	2	3	4	5	6	7
8	Indigenous Peoples' Day City Holiday	10	11	Charter Review Commission 6:30 p.m.	13	14
15	16	17	18	19	20	21
22	23	Charter Review Commission 6:30 p.m.	25	26	27	28
29	30	31				

## **November 2023**

Sunday	Monday	Tuesday	Wednesday	Thursday	Friday	Saturday
			1	2	3	4
Daylight Saving Time Ends	6	Charter Review Commission 6:30 p.m.	8	9	Veterans Day Observed City Holiday	11 Veterans Day
12	13	Charter Review Commission 6:30 p.m.	15	16	17	18
19	20	21	22	Thanksgiving Day City Holiday	Day after Thanksgiving City Holiday	25
26	27	28	29	30		

## December 2023

Sunday	Monday	Tuesday	Wednesday	Thursday	Friday	Saturday
					1	Charter Review Commission 10:00 a.m. Town Hall
3	4	Charter Review Commission 6:30 p.m.	Charter Review Commission 6:00 p.m. Town Hall	Hanukkah begins at sunset	8	9
10	11	Charter Review Commission 6:30 p.m.	13	14	Hanukkah ends at sunset	16
17	18	19	20	21	22	23
24 Christmas Eve	Christmas Day City Holiday	<b>26</b> Kwanzaa begins	27	28	29	30
New Year's Eve						

# January 2024



Sunday	Monday	Tuesday	Wednesday	Thursday	Friday	Saturday
	New Year's Day City Holiday	2	3	4	5	6
7	8	9	10	Charter Review Commission 6:30 p.m.	12	13
14	Martin Luther King, Jr. Day City Holiday	16	17	18	19	Charter Review Commission 10:00 a.m. Town Hall
21	22	Charter Review Commission 6:30 p.m.	24	25	26	27
28	29	30	31			

# February 2024

Sunday	Monday	Tuesday	Wednesday	Thursday	Friday	Saturday
				1	2	3
4	5	Charter Review Commission 6:30 p.m.	7	8	9	Charter Review Commission 10:00 a.m. Town Hall
11	12	13	14	15	16	17
18	Presidents' Day City Holiday	Charter Review Commission 6:30 p.m.	21	22	23	Charter Review Commission 10:00 a.m. Town Hall
25	26	27	28	29		

### March 2024

Sunday	Monday	Tuesday	Wednesday	Thursday	Friday	Saturday
					1	2
3	4	Charter Review Commission 6:30 p.m.	6	7	8	Charter Review Commission 10:00 a.m. Town Hall
Ramadan Begins	Council Recess	Council Recess	Council Recess	Council Recess	Council Recess	16
17	Council Recess	Council Recess	Council Recess	Council Recess	22 Council Recess	23
24	25	Charter Review Commission 6:30 p.m.  PRESENT DRAFT REPORT	27	28	Cesar E. Chavez / Dolores Huerta Day	30
31 Easter						

The City of Dallas maintains normal operations during periods of Council Recess.

# **April 2024**

Sunday	Monday	Tuesday	Wednesday	Thursday	Friday	Saturday
	1	Charter Review Commission 6:30 p.m. ADOPT FIINAL REPORT  CAHRTER REVIEW COMMISSION WORK COMPLETED	3	4	5	6
7	8	Ramadan Ends	10	11	12	13
14	15	16	17	18	19	20
21	Passover Begins	23	24	25	26	27
28	29	Passover Ends				

# **May 2024**

Sunday	Monday	Tuesday	Wednesday	Thursday	Friday	Saturday
			Council Briefing 9 a.m. Recommended Briefing Date: Charter Review Commission Report Due to Mayor	2	3	4
5	6	7	Council Agenda 9 a.m. Opportunity for Council to consider recommendations of charter amendments	Potential Council District Town Halls	10	11
12	Potential Council District Town Halls	Potential Council District Town Halls	Council Briefing 9 a.m. Charter Review Commission Report Briefing to City Council (CRC Work Completed)	Potential Council District Town Halls	17	18
19	20	Last date for CRC to present report to City Council; 10-year date of 2014 report to Council	Council Agenda 9 a.m.  Opportunity for Council to consider recommendations of charter amendments	23	24	25
26	Memorial Day City Holiday	28	Fifth Wednesday No City Council Meetings Special Called Meeting Opportunity to Consider Charter Amendments	30	31	

## **June 2024**

2 3 4 Council Briefing 9 a.m. Charter Review Commission Report - Councilmember Amendments Due by 5 p.m. 13 14 15  Charter Review Commission Amendments Posted by 9 a.m. Opportunity for Council to consider recommendations of charter amendments; Charter Review Commission Possible Action 18 19 20 21 22  16 17 Council Briefing 9 a.m. Charter Review Commission Report - Councilmember Amendments Charter Review Commission Possible Action 19 20 21 22	Sunday	Monday	Tuesday	Wednesday	Thursday	Friday	Saturday
Council Briefing 9 a.m.  Council Briefing 9 a.m.  Charter Review Commission Report - Councilmember Amendments Due by 5 p.m.  11 Council Agenda 9 a.m. Opportunity for Council to consider recommendations of charter amendments; Commission Possible Action  16 17 Council Briefing 9 a.m.  18 19 20 21 22  Juneteenth City Holiday Charter Review Commission Report - Councilmember Amendments Possed by 9 a.m.  Charter Review Council Agenda 9 a.m.  Charter Review Council Magenda 9 a.m. Opportunity for Council to consider recommendations of charter amendments; Charter Review Commission Report - Councilmember Amendments Pous Py 5 p.m.							1
Charter Review Commission Amendments Posted by 9 a.m.  16 17 Council Briefing 9 a.m.  18 19 20 21 22	2	3	4	Council Briefing	Charter Review Commission Report - Councilmember Amendments Due	7	8
Council Briefing 9 a.m.  23  24  25  Council Agenda 9 a.m.  Charter Review Commission Report - Council Magenda 9 a.m.  Opportunity for Council to consider recommendations of charter amendments; Charter Review Commission Possible Action  Charter Review Commission Possible Action	Charter Review Commission Amendments Posted by 9	10	11	Council Agenda 9 a.m. Opportunity for Council to consider recommendations of charter amendments; Charter Review Commission Possible	13	14	15
Charter Review Commission Amendments Posted by 9 a.m.  Council Agenda 9 a.m. Opportunity for Council to consider recommendations of charter amendments; Charter Review Commission Possible Action	16	17	Council Briefing	Juneteenth	Charter Review Commission Report – Councilmember Amendments Due	21	22
	Charter Review Commission Amendments Posted by 9	24	25	Council Agenda 9 a.m. Opportunity for Council to consider recommendations of charter amendments; Charter Review Commission Possible	27	28	29
	30						

# **July 2024**

Sunday	Monday	Tuesday	Wednesday	Thursday	Friday	Saturday
	Council Recess	2 Council Recess	Council Recess	Independence Day City Holiday Council Recess	5 Council Recess	6
7	8 Council Recess	9 Council Recess	Council Recess	Council Recess	Council Recess	13
14	15 Council Recess	Council Recess	17 Council Recess	18 Council Recess	Council Recess	20
21	Council Recess	Council Recess	Council Recess	25 Council Recess	26 Council Recess	27
28	Council Recess	Council Recess	31 Council Recess			

The City of Dallas maintains normal operations during periods of Council Recess.

# August 2024

Sunday	Monday	Tuesday	Wednesday	Thursday	Friday	Saturday
				1	2	3
4	5	6	Council Briefing 9 a.m. Charter Review Commission Call for Election Council Briefing	8	9	10
11	12	13	Council Agenda 9 a.m. Charter Review Commission Call for Election Council Action	15	16	17
18	Last Day to order special election for November 5, 2024 general election date	20	21	22	23	24
25	26	27	28	29	30	31

# September 2024

Sunday	Monday	Tuesday	Wednesday	Thursday	Friday	Saturday
1	2 Labor Day City Holiday	3	4	5	6	7
8	9	10	11	12	13	14
15	16	17	18	19	20	21
22	23	24	25	26	27	28
29	30					

# October 2024

Sunday	Monday	Tuesday	Wednesday	Thursday	Friday	Saturday
		1	Rosh Hashanah begins at sundown	3	Rosh Hashanah ends	5
6	7	8	9	10	Yom Kippur begins at sundown	12 Yom Kippur
13	Indigenous Peoples' Day City Holiday	15	16	17	18	19
20	21	22	23	24	25	26
27	28	29	30	31		

### **November 2024**

Sunday	Monday	Tuesday	Wednesday	Thursday	Friday	Saturday
					1	2
3	4	Uniform Election Date: Charter Review Amendments	6	7	8	9
10	Veterans Day City Holiday	12	13	14	15	16
17	18	19	20	21	22	23
24	25	26	27	Thanksgiving Day City Holiday	Day After Thanksgiving City Holiday	30

# December 2024

Sunday	Monday	Tuesday	Wednesday	Thursday	Friday	Saturday
1	2	3	4	5	6	7
8	9	10	11	12	13	14
15	16	17	18	19	20	21
22	23	Christmas Eve	Christmas Day City Holiday  Hanukkah begins at sundown	<b>26</b> Kwanzaa	27	28
29	30	New Year's Eve				

### **Commissioner Contact List**



<u>David de la Fuente</u> District 1 - Councilmember West david.delafuente@dallas.gov 214-883-6445



The Honorable Miguel Solis

District 2 - Councilmember Moreno
miguel.solis@dallas.gov

409-540-2160



<u>Lisa LeMaster</u>
District 3 - Councilmember Gracey
lisa.lemaster@dallas.gov
214-315-3222



<u>Isaac Steen</u>
District 4 - Deputy Mayor Pro Tem Arnold isaac.steen@dallas.gov
214-542-4876



Nancy A. Bernardino, Ed.D.

District 5 - Councilmember Resendez nancy.bernardino@dallas.gov
214-293-7925



### **Commissioner Contact List**



The Honorable Adam Medrano
District 6 - Councilmember Narvaez
adam.medrano@dallas.gov
469-733-5549



<u>Stuart Campbell</u>
District 7 - Councilmember Bazaldua stuart.campbell@dallas.gov
817-991-8511



<u>Gregory Franklin</u>
District 8 - Mayor Pro Tem Atkins gregory.franklin@dallas.gov
214-808-8605



P. Michael Jung
District 9 - Councilmember Blackmon peter.jung@dallas.gov
214-707-4305



Patti Clapp
District 10 - Councilmember Stewart
patti.clapp@dallas.gov
214-549-8779



### **Commissioner Contact List**



<u>Terry Lowery</u>
District 11 - Councilmember Schultz
terry.lowery1@dallas.gov
214-957-8929



The Honorable Adam McGough
District 12 - Councilmember Mendelsohn
adam.mcgough@dallas.gov
214-876-0582



Marshall Mills
District 13 - Councilmember Willis
marshall.mills@dallas.gov
214-535-7682



The Honorable Angela Hunt
District 14 - Councilmember Ridley
angelahunt@dallas.gov
214-679-8429



The Honorable Allen Vaught, Chairman
District 15 - Mayor Johnson
allen.vaught@dallas.gov
214-675-8603





# 2024 City of Dallas Charter Review Commission

### **Staff Contact List**



#### **Jake Anderson**

Charter Review Commission Coordinator Office of Government Affairs james.anderson1@dallas.gov O: 214-671-5148 C: 469-934-1500



### **Carrie Rogers**

Director
Office of Government Affairs
carrie.rogers@dallas.gov
409-540-2160



### **Anna Holmes**

Assistant City Attorney City Attorney's Office lisa.lemaster@dallas.gov 214-670-5099



### **Laura Morrison**

Assistant City Attorney City Attorney's Office laura.morrison@dallas.gov 214-670-5477



#### **Charter Review Information**

charterreview@dallas.gov

https://dallascityhall.com/departments/government-affairs/Charter-Review



### Memorandum



DATE October 19, 2023

TO Honorable Mayor and Members of the City Council

**SUBJECT Historic and Cultural Preservation Strategic Plan – Progress** 

Over the past several years, you have passed the <u>Comprehensive Environmental and Climate Action Plan</u> (CECAP), the <u>Connect Dallas Strategic Mobility Plan</u> (Connect Dallas), the <u>Racial Equity Plan</u> (REP), the <u>Economic Development Incentives Policy</u> (Incentives Policy), and the <u>Housing Policy 2033</u> (DHP33), aligning the City under a shared mission & vision to support equity in environmental justice, mobility, employment, economic opportunities, and housing for all Dallas residents. With the passing of the Racial Equity Plan and Equitable Economic Development Policy, we began to turn our attention to the City's role in equitably preserving Dallas' history and culture.

After briefing the City Council on initial findings on the state of equity in historic preservation in November of 2022, the Housing and Homelessness Solutions Committee requested an extensive community and stakeholder engagement process to inform a strategic plan for the City's historic preservation program. The goal of this strategic plan is to outline a clear roadmap to building a well-resourced, effective preservation function within the City that has the tools and programs needed to preserve history and culture in Dallas' communities: with particular focus on historically marginalized communities, low-income communities, and communities of color.

### **Engagement and Strategic Planning Progress**

Over the past seven months, City staff have worked closely with HR&A Advisors to engage a wide breadth of stakeholders to understand Dallas communities' challenges and needs related to historic and cultural preservation. Assistant City Manager Al-Ghafry convened an interdepartmental Core Team of leaders in departments whose work touches preservation and historic neighborhoods, including Housing and Neighborhood Revitalization, Parks and Recreation, the Office of Arts and Culture, the Office of Equity and Inclusion, Development Services, Public Works, Code Compliance, and the Office of Economic Development. I also convened a Historic and Cultural Preservation Stakeholder Steering Committee, including diverse leaders in preservation, architecture, community organizing, and racial equity, to inform the planning process and review recommendations for the Strategic Plan. The committee is chaired by Amber Sims and Brent Brown and includes two Landmark Commissioners. A full list of Steering Committee members is included in the appendix to this memorandum. Additionally, the full Landmark Commission has received monthly briefings on the strategic planning process and commissioners have widely attended community meetings.

In June, I attended a meeting convening these key groups--historic preservation staff, Landmark Commissioners, related Department leaders, and the stakeholder steering

October 19, 2023

SUBJECT Historic and Cultural Preservation Strategic Plan - Progress

PAGE 2 of 5

DATE

committee-- to identify key goals for the strategic planning process. Common goals identified included:

- Increasing accessibility making the City's preservation program more accessible and navigable for residents
- Increasing efficiency in the process of design review, allowing staff to dedicate time to other impactful programming
- Increasing inclusion developing programs, landmark designations, and Landmark Commissioner appointments that serve and represent communities of color
- Increasing community engagement, outreach, and education around preservation
- Developing tools to serve endangered neighborhoods that are not designated or do not want to be designated as historic districts

The team has combined findings from stakeholder interviews and preservation bestpractice research to develop recommended actions for the City to take to achieve the above goals. The recommendations are organized around three themes:

- Theme 1: Adjustments to Existing Preservation Program for Efficiency and Accessibility
  - Needed changes to existing tools (preservation ordinance, website, administrative processes, etc.) to improve efficiency and customer service.
  - These recommendations are currently being refined by Chief Preservation Planner Kate Singleton and an Ad-Hoc Committee of the Landmark Commission.
- Theme 2: Cross-Departmental Collaboration for Historic and Cultural Preservation
  - Recommendations for improved partnerships and structures between departments including Planning and Urban Design, Parks and Recreation, Housing and Neighborhood Revitalization, the Office of Arts and Culture, Code Compliance, and the Office of Equity and Inclusion to achieve interdisciplinary cultural preservation goals.
- Theme 3: Potential New Initiatives for Equitable Historic and Cultural Preservation
  - New designations, programs, and tools designed to better protect and celebrate the history and culture of communities and neighborhoods not focused on the architectural significance of their structures, and the resources (including staffing) to implement these new tools and programs.

Through nine workshops, recommendations on all themes were vetted with the stakeholder steering committee, historic preservation staff, and Planning and Urban Design leadership. I want to especially thank Andrea Gilles, Interim Director of Planning

October 19, 2023

SUBJECT Historic and Cultural Preservation Strategic Plan - Progress

PAGE 3 of 5

and Urban Design, for stepping into a leadership role here as we search for a new lead for the historic and preservation function within PUD.

In September, our team hosted three public workshops to gather feedback on Theme 3: recommendations for potential new initiatives for equitable preservation. Sixty (60) residents participated in these in-person workshops, representing both currently designated historic districts and communities exploring options to preserve the culture of their neighborhoods. I would like to express gratitude to all the members of the public, stakeholder steering committee, Landmark Commission, and City staff who have contributed their knowledge to these important conversations about how to improve our preservation program, and who remain committed to protecting the cultural and historical assets that make our city special.

#### The Work to Come

Historic preservation leadership are working to refine recommendations and prepare an initial draft of the Historic and Cultural Preservation Strategic Plan. In November, we will re-engage all stakeholders and Department leaders who participated in this process to provide a final round of feedback on the draft strategic plan. We will also brief Councilmembers on the draft and seek your feedback in advance of City Council consideration and adoption of the Plan as policy for the City.

The successful implementation of this strategic plan will result in:

- An easier and more navigable Certificate of Appropriateness process for residents of historic districts.
- Accessible resources to assist residents who struggle with the financial burden of living in a historic district.
- A new designation option that places less financial burden and restriction on individual property owners while still preserving the character and culture of the neighborhood.
- Increased collaboration between the City and non-profit and philanthropic partners in preservation, arts and culture, and racial equity.
- More accessible information about Dallas diverse history and culture available throughout our City.
- An interdisciplinary approach to pursuing initiatives and resources that help us achieve our sustainability, racial equity, economic development, and historic and cultural preservation goals.

The successful implementation of this strategic plan will require strong leadership and unwavering commitment to pursuing equitable service provision for all our communities. It will require creative collaboration between City departments and strengthening connections with our external partners and funders in the preservation of arts and culture. As we begin the hiring and search process to find a new Assistant Director for

October 19, 2023

**SUBJECT** Historic and Cultural Preservation Strategic Plan – Progress

PAGE 4 of 5

Planning and Urban Design to oversee the preservation program, we will be looking for a candidate that displays determination to pursue racial equity in the ways we preserve and tell the stories of places, and exhibits a willingness to think creatively to bring the best possible services and resources to Dallas residents.

#### What is my commitment to this work?

I am personally invested in the success of the City of Dallas' historic preservation program. I understand how integral history and culture are to the connective tissue of our City. City staff have worked tirelessly over the past few years to integrate racial equity into all City functions. That work must include expanding a historic preservation program grounded in values of equity, diversity, and inclusion, that is equipped with the tools and resources necessary to protect Dallas' diverse communities' heritage. I am dedicated to identifying the resources, partnerships, and staffing that will be necessary to build a robust program that meets the community needs our team has identified throughout our engagement process this year.

Thank you in advance for your confidence in our Team and your leadership on this important issue.

Tammy Palomino, City Attorney
Mark Swann, City Auditor
Bilierae Johnson, City Secretary
Preston Robinson, Administrative Judge
Kimberly Bizor Tolbert, Deputy City Manager
Jon Fortune, Deputy City Manager

nager

c:

Majed A. Al-Ghafry, Assistant City Manager
M. Elizabeth (Liz) Cedillo-Pereira, Assistant City Manager
Dr. Robert Perez, Assistant City Manager
Carl Simpson, Assistant City Manager
Jack Ireland, Chief Financial Officer
Genesis D. Gavino, Chief of Staff to the City Manager
Directors and Assistant Directors

October 19, 2023

**SUBJECT** Historic and Cultural Preservation Strategic Plan – Progress

PAGE **5 of 5** 

## **Appendix: Steering Committee Membership**

Role	Name	Affiliated Organization
Co- Chair	Brent Brown	buildingcommunityWorkshop
Co- Chair	Amber Sims	Young Leaders, Strong City
Member	Stephanie Drenka	Dallas Asian American Historical Society
Member	Denise Johnson	Dallas Asian American Historical Society
Member	Priscilla Escobedo	Dallas Mexican American Historical League
Member	Teresa Coleman Wash	Bishop Arts Theatre Center
Member	Victoria Ferrell Ortiz	RAYO Planning
Member	Leslie Nepveux, AIA NCARB	Veux Deux Design
Member	Marcel Quimby	Quimby Preservation
Member	Shalondria Galimore	South Central Civic League, Melissa Pierce Project
Member	Larry Johnson	Tenth Street Resident Association
Member	Evelyn Montgomery	Old Red Museum of Dallas County History and Culture, Landmark Commission
Member	Stephanie Champion	Builders of Hope CDC
Member	Victoria Clow	Chair of Preservation Dallas Board
Member	David Preziosi	Texas Historical Foundation, Landmark Commission

### Memorandum



**DATE** October 20, 2023

TO Honorable Mayor and Members of the City Council

**SUBJECT Technology Accountability Report – September 2023** 

Please find attached the Technology Accountability Report (TAR) based on information through September 30, 2023. The TAR is a progress report reflecting the performance and operational status of the city in purchasing, implementing, operating, and securing technology to achieve the city's priorities and service objectives.

If you have any questions, please contact William (Bill) Zielinski, Chief Information Officer and Director of Information & Technology Services.

Jack Ireland

Chief Financial Officer

c: TC Broadnax, City Manager
Tammy Palomino, City Attorney
Mark Swann, City Auditor
Bilierae Johnson, City Secretary
Preston Robinson, Administrative Judge
Kimberly Bizor Tolbert, Deputy City Manager
Jon Fortune, Deputy City Manager

Majed A. Al-Ghafry, Assistant City Manager
M. Elizabeth (Liz) Cedillo-Pereira, Assistant City Manager
Dr. Robert Perez, Assistant City Manager
Carl Simpson, Assistant City Manager
Genesis D. Gavino, Chief of Staff to the City Manager
Directors and Assistant Directors



As of August 31, 2023

**Prepared by Information & Technology Services** 

1500 Marilla Street, 4DS Dallas, TX 75201

214-671-9868

# **Executive Summary**

The highlights of the August 2023 Technology Accountability Report (TAR) include:

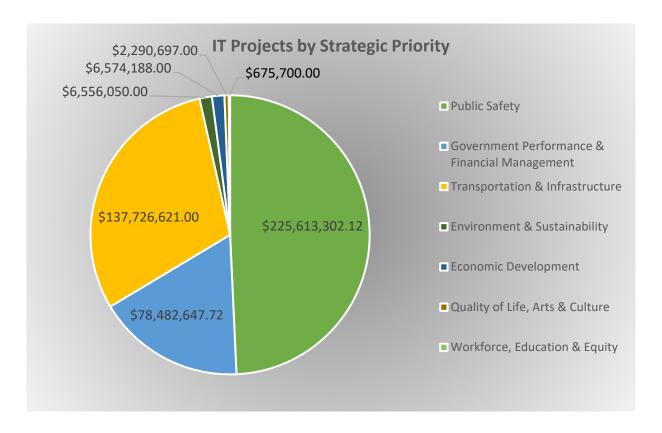
- Section 1: IT Programs & Projects Since the July 2023 TAR report, two major projects were completed and removed from the report:
  - The Remote Video Streaming project provided equipment which allows live video and audio to be streamed from offsite locations to the COM control room in support of departmental activities. (Previously project #8 on the July 2023 TAR)
  - The Real Time Crime Center (RTCC) Video Integration project provides a
    public portal to allow residents to pay fines and fees online to the auto
    pound to recover their vehicle additional support for service requests
    registered by City residents. (Previously project #24 on the July 2023 TAR)
- Section 2: IT Operations A new section has been added to the TAR providing additional performance metrics for IT operations. The City's IT Service Desk conducts surveys of employees that have submitted incident reports and service requests. These surveys are performed through the ServiceNow platform in the form of email requests directly to the individuals who submitted the request to the IT Service Desk either by calling or submitting through the online ServiceNow platform. Submitters are asked to provide feedback on the timeliness of the disposition of their request and their rating of the overall Service Desk experience. Along with the rating, submitters are asked to provide other feedback which can be used to address specific issues and to improve the overall timeliness and experience. In subsequent monthly TAR reports, it will also track trends over time from the survey data.

As of 8/31/23		
	This page left intentionally blank.	
	, , , ,	
	3	

# **Section 1: IT Programs & Projects**

## A. Project Pipeline

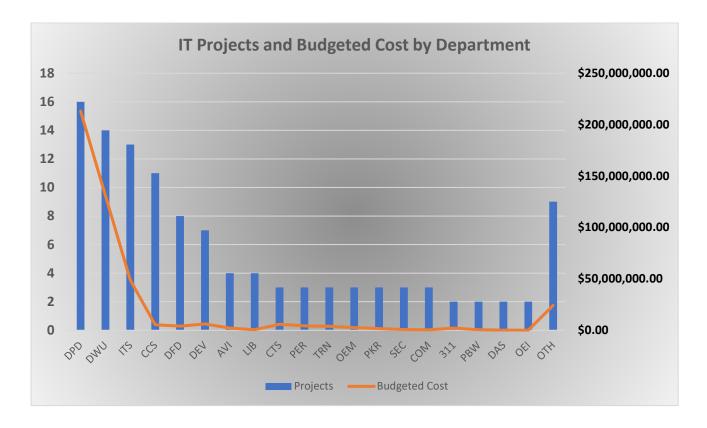
1. IT Projects by Strategic Priority



#### **NOTES:**

- 1. As of 08/31/2023, ITS has 115 approved IT projects in the pipeline.
- 2. The total budgeted costs for the 115 projects are \$457,919,206.
- 3. Project pipeline includes at least one project in 7 of the identified 8 strategic priorities.
- 4. The highest number of active IT projects are aligned to the Public Safety Strategic Priority with a total of 30 projects at a total budgeted cost of \$225.6M, followed by Government Performance & Financial Management with a total of 28 projects at a total budgeted cost of \$78.4M, Transportation & Infrastructure with a total of 23 projects at a total budgeted cost of \$137.8M, and Environment & Sustainability with 15 projects at a total budgeted cost of \$6.6M.

### 2. IT Projects and Budgeted Cost by City Department



#### **NOTES:**

- 1. 28 City Departments are represented across the 115 approved IT projects in the pipeline.
- 2. Dallas Police Department has 16 active projects at a total budgeted cost of \$213.1 million, followed by Dallas Water Utilities with 14 active projects at a total budgeted cost of \$131.1 million, Information & Technology Services with 13 projects at a total budgeted cost of \$48.7M, Code Compliance with 11 projects at a total budgeted cost of \$5.4M, and Dallas Fire and Rescue with 8 active projects at a total budgeted cost of \$3.9M.
- 3. 9 Departments have 1 active project each, making up the Other (OTH) group in figure 2 above.

## B. Major Project Status

.....

#### \*\*LEGEND:

- Cancelled: The project has not finished, and work on the project will not continue.
- Completed: Work on the project has finished, and all deliverables/tasks have been completed.
- **Delayed:** The project is still active, but we have passed the initial estimated completion date.
- In Process: The project is currently being worked on by the project team.
- On Hold: The project has not finished, and work on the project has been suspended.
- **Ongoing:** The project consists of multiple phases or is an operational project. Some portions have been completed, but the project has not fully reached fruition.
- : Addresses technical debt
- PCI project

#	Project Name	Description	Strategic Priority	Dept.	Estimated Completion Date	Project Status	Value Adds
1.	Enterprise Contact Center (ECC) Solution	The Enterprise Contact Center application within the City of Dallas is a secure, reliable, and scalable call platform to meet the high call volumes and growth to meet the needs of city residents. The ECC includes Natural Language Processing (NLP), Knowledge Base, Workforce Management, Interactive Voice Response (IVR), Courtesy Call Back, and other core call center capabilities to support multiple departments across the city. (\$2,134,245)	GPFM	311	TBD	In Process	Ŷ <sub>Ġ</sub>
2.	Ethics Point Salesforce Integration	The purpose of this system is to promote and support ethical financial compliance. (\$63,164)	GPFM	ATT	Dec-23	In Process	
3.	Core Financial System Upgrade	The CG Advantage 3 system is utilized by all departments within the City for processing and recording of all budget, procurement and financial accounting transactions and interfaces with many enterprise business applications. This major upgrade will move the City's core financial system to a cloud-based solution providing advanced capabilities and incorporating modern technologies such as robotic process automation (RPA) and machine learning (ML) to improve the quality and speed of financial transactions. (\$22,095,745)	GPFM	ссо	Dec-24	In Process	40,
4.	Consumer Protection online Salesforce Application/ permitting system	This system will allow department to implement online permit process for seven applications (wood vendor, motor vehicle repairs, Credit access, electronic repairs, home repair, scrap tire). Will Allow business owners to access, complete, submit, and track their business permit applications online. (\$318,050)	Environment & Sustain	CCS	Jul-23	In Process	Pci

#	Project Name	Description	Strategic Priority	Dept.	Estimated Completion	Project Status	Value Adds
			•		Date		
5.	Asset Management System	The Code Compliance office is seeking an asset management system to manage a number of different of assets to include Ballistic vests, uniform items (pants, belts, reflective vests, shirts, jackets) that they issue officers, and other equipment deployed to their staff to perform their duties. This effort gathers requirements to conduct market research and identify potential solutions to meet the business need. (\$76,000)	Environment & Sustain	CCS	TBD	In Process	
6.	Envision Connect Replacement Project	This project will replace the current Restaurant Inspection System - Envision Connect. Envision Connect is at the end of life for support. The vendor is requesting to move to their newer application for restaurant inspections. (\$482,611)	Environment & Sustain	CCS	TBD	In Process	PCI
7.	Body Worn Cameras for Code Personnel (CCS)	Code Compliance is implementing body-worn cameras to enhance citizen interactions, officer safety, and provide investigatory evidence for field inspections. The department has completed a pilot with limited staff and will move forward with a phased rollout. (TBD)	Environment & Sustain	CCS	Feb-24	In Process	
8.	Closed Captioning System for City Council Meetings	Closed Captioning on the live webstream/cable channel of City Council meetings will help meet ADA compliance and our Equity and Inclusion goals. (\$504,612)	GPFM	СОМ	Jun-23	In Process	
9.	Court Case Management System: On Prem Upgrades	CCSM upgrades that was going to be done: Tyler's Municipal Justice and Content Manager, Orion and, Infax. Additionally, all servers will be updated. (\$259,016)	Public Safety	CTS	Dec-23	Completed	ţ
10.	RFCSP for Court Case Management System	The current Court Case Management System (Tyler Technologies) contract will expire June 2024. CTS wishes to conduct market research and conduct a competitive procurement to ensure the best solution is selected to upgrade and improve court case management. (\$4,371,720)	Public Safety	CTS	Dec-25	In Process	ţ.
11.	DAS Inventory Management Tool	Dallas Animal Services manages a large inventory of drugs, supplies and business equipment needed to perform their functions. Currently inventory management is done through a legacy system database (animal software) or on spreadsheets, but are inadequate to provide appropriate controls and functionality. (\$14,062)	Environment & Sustain	DAS	TBD	Delayed	
12.	Development Services Training Simulator	The building permitting and inspection process involves a number of different components operating independently on separate software platforms. The purpose of this project is to develop a training simulator that allows for cross-collaboration across city divisions to improve quality and efficiency of processes. (\$50,000)	ECO	DEV	TBD	On Hold	
13.	Customer Queuing software	Customers currently walking into the permit center need to be able to "sign in" and set appointments remotely. DEV needs to be able to offer this service to their customers to better track the data associated with their customers' experiences; volume, wait times, types of serviceetc. This project will identify, procure, and implement a customer queue management solution for Development Services. (\$60,000)	ECO	DEV	Jul-23	In Process	

#	Project Name	Description	Strategic	Dept.	Estimated	Project	Value
			Priority	·	Completion Date	Status	Adds
14.	Expand OnBase to the entire SDC Department	The OnBase content management system was originally implemented only for the Building Inspection division within the Development Services Department (DEV). Purpose of this project is to implement the content management system to all divisions within DEV. (\$180,712)	ECO	DEV	TBD	On Hold	
15.	iNovah Upgrade	This project upgrades existing software to most recent version and provides new hardware for iNovah, the Point of Sale/cashiering system for Sustainable Development. (\$484,350)	ECO	DEV	TBD	On Hold	÷
16.	Dallas Now	The city's current permitting system has reached end of life, cannot interact with the new geospatial technology standards, and is difficult to change to support new business requirements, and workflows. This project will deploy a new system to replace the existing system and to add efficiencies in the permitting process. (\$9,746,780)	ECO	DEV	Sep-25	In Process	<del>Ç</del>
17.	Smart Device/Technology Behavioral Health App for DFR members	This project will provide a Peer Support Contact App for Dallas Fire–Rescue (DFR) personnel. At Dallas Fire-Rescue (DFR), the City is promoting whole-person wellness. This new application will supplement existing mental health support services available to the City's DFR members. (\$170,000)	Public Safety	DFD	TBD	On Hold	
18.	Unmanned Aerial Systems (Drones)	Unmanned Aerial Systems (UAS) may be used during crucial emergency response occurrences., giving real-time video to improve situational awareness, officer safety, and thermal assessment. They are useful in a variety of special operations, including Haz-Mat, search and rescue, water rescue, and wildland fires, allowing Incident Command and Executive Staff to perform airborne surveys of an incident. (\$111,400)	Public Safety	DFD	Sep-23	Completed	
19.	Telestaff-Workday Integration	Telestaff automated scheduling and staffing system for City of Dallas Fire Department 24-hr employees' integration with Workday Payroll System. (\$731,238)	Public Safety	DFD	Oct-23	In Process	ę,
20.	Fire Station Alerting System	Dallas Fire Rescue dispatches resources from 58 fire stations strategically deployed throughout the City. To avoid response delays, DFR relies on a station Alerting System that integrates with our Computer Aided Dispatch (CAD) system to advise firefighter/paramedics of assistance calls. The current station alerting system is end of life, difficult to maintain, and lacks the full range of functionality more modern solutions provide. This project will conduct market research into, procure, and implement a new, modern station alerting system for Dallas Fire Rescue. (\$1,860,000)	Public Safety	DFD	Oct-24	In Process	40
21.	IT Infrastructures For New Fire Stations 19, 21, 36, 41, 46, 58 & 59	Total of 8 new and rebuild Dallas Fire Stations are being constructed in scope Sta. 46, 36, 59, 41 Temp, 41 Replacement, 19, 58 and 21 FS/AVI Center. All new IT infrastructures including cabling, network, workstations, printers, radio Alerting system equipment, etc., will be activated in line with facility openings. (\$131,688)	Public Safety	DFD	May-25	In Process	

#	Project Name	Description	Strategic	Dept.	Estimated	Project	Value
π	Project Name	Description	Priority	Dept.	Completion	Status	Adds
			Thority		Date	Status	Auus
		The Dallas Police Department ("DPD") currently	Public Safety	DPD	TBD	On Hold	
	Mobile Surveillance	operates a fleet of 25 Mobile Surveillance Platform		5.5	.55	0	
	Platform Vehicles	vehicles. These vehicles are deployed throughout					
22.	(Formerly known as	the City and serve as "bait cars". These vehicles					
	Bait Car)	are outfitted with covert cameras, microphones,					
	•	GPS, and other capabilities. (\$700,000)					
		Upgrade and expand the city's Computer-Aided	Public Safety	DPD	TBD	In Process	
		Dispatch (CAD), extending it to the County to					
22	County CAD	improve collaborate on emergency 911 call center					5
23.	Collaboration	responses. This project is also required to fully					Ψ.
		implement the upgrade of the 911 call center's					
		telecommunications infrastructure. (\$0)					
		This project will migrate DPD's current law	Public Safety	DPD	TBD	In Process	
		enforcement Records Management System (RMS)					
		case management system from the current onsite					
		solution to an upgraded Web-based system. The					
24.	WEB-RMS	upgraded RMS will give the department needed					
2-7.	WED KIVIS	functionality that is not available to the					
		department currently in the on-premise solution.					
		Current limitations require process workarounds					
		creating potential errors and inefficiencies which					
		will be resolved with the upgrade. (\$1,010,000)					
		This project will implement social media	Public Safety	DPD	TBD	In Process	
	000111500	investigative software for the Police Department					
25.	COBWEBS	(DPD). This software will provide an efficient tool					
		for investigating social media post from potential					
		suspects to aid in investigations. (\$93,353)	Dublic Cafety	DDD	Com 22	Commission	
		UAS capture vital information that officers can use	Public Safety	DPD	Sep-23	Completed	
		to resolve very dangerous situations with in the					
		best possible way. The information can be sent, in					
		real-time, to officers in the field. Also, the data gathered from UAS can be key in an investigation					
		for locating suspects who are wanted for a crime.					
		For example, murder suspect barricades himself in					
		a residence, the UAS will be able to be sent in to					
		let the officers in the field know if there are					
26.	Axon Air (Drones)	innocent citizens in danger or if the officers have					
		time to deescalate and talk the suspect out. UAS					
		technologies are used by departments and					
		agencies across the nation. Agencies that use UAS					
		technology have seen great benefits from the					
		information gathered in real time situations.					
		Combining this technology with Axon Air will					
		provide the real time intelligence and evidentiary					
		needs to create the holistic solution. (\$20,160)					
		The city's current public safety radio network is 40	Public Safety	DPD	Oct-23	In Process	
		years old and not compliant with new standards					
		(P25) for these networks. This project installs all-					جئ
	D25 Compliant Padia	new infrastructure for a fully P25 compliant radio					Ψ,
27.	P25 Compliant Radio Project	communications system that will be used by					
	rioject	multiple departments within the City and County					
		of Dallas. This system is intended and designed to					
		host external governmental agencies throughout					ļ
		the region. (\$54,898,873)					

#	Project Name	Description	Strategic Priority	Dept.	Estimated Completion Date	Project Status	Value Adds
28.	Ricoh-Fortis Document Management System Replacement	The DPD Fortis document management system is at end of life and no longer supported. This project will replace and upgrade the DPD document management system. (\$217,633)	Public Safety	DPD	TBD	In Process	
29.	Fusus Devices Implementation for DPD	The Fūsus product suite will provide a video and data collaboration platform to expedite intelligence gathering and efficiency of response to situations as they unfold throughout the community. Further, providing a tool for identifying the location of cameras in proximity that may provide valuable information to aid in the response and/or subsequent investigation. (\$478,589)	Public Safety	DPD	Dec-23	In Process	
30.	Surveillance Cameras and Real Time Crime Center	This project will provide a "Real Time Crime Center" capability within Jack Evans police station. It will include 1) building a new command center video room (Real Time Crime Center), 2) building camera installations, 3) video camera software, video storage and surveillance camera installations at intersections, and 4) Trailer camera installations. (\$16,261,454)	Public Safety	DPD	Dec-24	In Process	
31.	In Car Video - Body Worn Camera - Interview Room	There is a Federal Requirement to video record public safety stops. In car systems involve video in patrol cars. Body Worn Cameras involve wearable video cameras systems for officers. Interview Rooms involves replacement of video equipment in Public Safety interview rooms. (\$134,756,801)	Public Safety	DPD	Dec-24	In Process	
32.	Use of Force - Police Strategies LLC	This project will provide a data analytics platform which produces analytic dashboards which provides comparative analyses by extracting data from incident reports & officer narratives, analyzes the data using established algorithms, and produces written summary reports used by DPD leadership in focusing resources. (\$1,383,800)	Public Safety	DPD	Jul-24	Ongoing	
33.	Unsupported Software Remediation	Identify Servers running unsupported Software, DBs running unsupported versions of software, and Applications that will require modifications to bring up to supported software levels. Develop a plan to upgrade, in a sequenced fashion. (\$0)	GPFM	ITS	TBD	Ongoing	Ų
34.	Visualization Engineering Services	Purchase of Visualization Engineering services will provide an authoritative visualization of our Current State and Future States - an effort critical to information data center improvements. The outputs of this engagement will be crucial to the success of planned improvements to Application Portfolio Management in addition to the stated necessity in regard to data center improvements. (\$685,972)	GPFM	ITS	Nov-23	In Process	43
35.	Apptio IT Financial Transparency SaaS	This project is for a cloud-based solution for the Department of Information and Technology Services (ITS) to gain detailed insight into information technology (IT) expenses, cloud infrastructure / software usage and other IT related costs. (\$1,353,866)	GPFM	ITS	Sep-23	In Process	

#	Project Name	Description	Strategic Priority	Dept.	Estimated Completion Date	Project Status	Value Adds
36.	Relocate Development Services to New Facility	In September 2022, the City of Dallas purchased a new facility at 7800 N. Stemmons Freeway which will serve as the offices and storefront for the Development Services Department (DEV). This project will provide all new IT infrastructure including cabling, network, workstations, printers, radio equipment, etc. in line with the facility opening. (\$5,000,000)	GPFM	ITS	Nov-23	In Process	
37.	ServiceNow Phase 2	ServiceNow Phase 2 comprises 4 major tasks or subprojects - "IT Software and Hardware Asset Management", "ServiceNow Stabilization and Workflow Improvement", "ServiceNow Fedramp Cloud Migration", and "ServiceNow Version Upgrade to San Diego Q1 2022". (\$1,305,890)	GPFM	ITS	Dec-23	In Process	
38.	Network Unified Communications Upgrade	The City's current collaboration suite is at end of life and requires an update to maintain functionality and reduce risk. This project will upgrade the Unified Communications  Management (UCM) to the latest version available. (\$618,180)	GPFM	ITS	Feb-24	In Process	Ç
39.	Data Center Improvement Program	This program provides a comprehensive review, assessment, and cleanup of the City Hall Data Center and all other locations which hold primary and ancillary equipment used for IT operations in the City. (\$10,700,000)	GPFM	ITS	Apr-24	Completed	
40.	IT Project and Portfolio Management Tool	This project will implement a new Project and Portfolio Platform (PPM) tool suite to provide a centralized and automated project management portfolio, assist with project intake, and improve the tracking and management of IT projects. (\$300,134)	GPFM	ITS	Nov-24	In Process	ţ.
41.	Digital Equity Infrastructure	This project seeks to meet the City's vision of ensuring that all Dallas households will have high-speed, reliable internet and access to devices in their homes by seeking commercial telecommunication service providers to develop and implement digital equity infrastructure which addresses established gaps in targeted communities. (\$40,000,000)	GPFM	ITS	Dec-25	In Process	
42.	Enterprise Capital Project Management System (ECPMS) Phase 2	Phase 2 Implementation of the Enterprise Capital Project Management System (ECPMS), IBM Tririga, to support the DWU Capital Projects division. Also, includes the delivery of reporting enhancements and efficiencies to the Phase 1 implementation. (\$2,169,090)	Transport & Infra	DWU	Dec-22	In Process	
43.	Enterprise Work Order and Asset Management (EWAMS) Phase 2	Implementation of an Enterprise Work Order and Asset Management System (EWAMS), that can be utilized as the standard for the City of Dallas. The Phase 2 effort of this Enterprise platform implementation will manage Work Orders and Maintenance. (\$4,901,864)	Transport & Infra	DWU	Sep-23	In Process	
44.	LIMS Acquisition and Implementation Phase 3	DWU is implementing a Laboratory Information Management System (LIMS) for one Analytical Lab, five treatment plants, the Water Quality Division and the Watershed-Reservoir Division to increase regulatory compliance, productivity, efficiency and effectiveness. (TBD)	Transport & Infra	DWU	May-24	In Process	ç

#	Project Name	Description	Strategic Priority	Dept.	Estimated Completion Date	Project Status	Value Adds
45.	Enterprise Work Order and Asset Management (EWAMS) Phase 3	This professional service contract allows for continuous consultant services for the expansion of the Enterprise Work Order and Asset Management System (EWAMS). Phase 3 will oversee the implementation of Dallas Water Utilities (DWU) Meter Services division. (\$12,989,751)	Transport & Infra	DWU	May-28	In Process	
46.	Infrastructure Upgrade of Dallas LIB system (formerly called E-Rate)	This project will refresh existing, and add new components, to LIB Network Infrastructure. The upgraded infrastructure will dramatically improve the delivery of digital services to LIB patrons. (TBD)	QOL	LIB	Sep-23	Completed	
47.	Library Website update	The library's website needs to be updated to meet the current and future needs of the library including being able to support additional online content and online programs and education. (TBD)	QOL	LIB	Dec-29	In Process	
48.	Neighborly Expansion - Fair Housing	The purpose of the software is to complete the Fair Housing assessment of housing projects. This ensures we affirmatively further fair housing in the City as required by the Fair Housing Act and HUD. (\$25,700)	WEE	OEI	Mar-23	Delayed	
49.	Stormwater Compliance Information Management System	OEQ staff currently manage mission-critical and legally sensitive environmental management consent decree (EMCD) /permit-required tasks though a 20-year-old "homemade" information system built on MS Access 2002 and InfoPath. This project will procure and implement a new, modern system which provides timely information through dashboards and reports. (\$49,900)	Environment & Sustain	OEQ	Mar-23	In Process	
50.	Implement Workday Prism	The Workday Prism Project will aggregate historical data from the City's prior payroll system and make it available with new payroll data in Workday. (\$68,995)	GPFM	PER	Sep-23	In Process	
51.	Replace Human Capital Management System Ph 2	This initiative involves the strategic implementation of HR modules for Performance and Talent Management, Recruiting and Onboarding, Learning Management System, Benefits Administration, and Advanced Compensation. In addition, we are orchestrating a meticulous Data Migration process, ensuring a seamless transition from legacy applications. (TBD)	GPFM	PER	Dec-24	In Process	<del>Q</del>
52.	PKR Recreational Management System	Dallas Park and Recreation Department is looking for a recreation management system to manage recreation activities and programs of its 43 recreation centers, 107 pavilions, 19 aquatic facilities and over 200 athletic fields. (\$0)	QOL	PKR	Dec-24	In Process	PCİ
53.	Payment Vendor (SAP Users - DWU)	This project is to migrate DWU and other user departments of online (Biller Direct) and IVR payments to a new payment platform which provides real-time information for payments and reconciliation. (\$15,000,000)	Transport & Infra	DWU	Dec-23	In Process	PCİ
54.	DWU Billing CIS and Customer Portal Replacement	DWU's current CIS system, SAP, will reach its end of life in 2025. DWU must replace SAP by 2025 in order to ensure continuity of our billing. (\$0)	Transport & Infra	DWU	Jul-24	In Process	PCi

#	Project Name	Description	Strategic Priority	Dept.	Estimated Completion Date	Project Status	Value Adds
55.	SEC Records Inventory Management Solution	Replace the current obsolete unsupported FoxPro database with a state-of-the-art software application (preferably SaaS) that provides full functionality for operating a records center.  Replacing this application will improve the management of the 70,000+ (\$231,440)	GPFM	SEC	Nov-22	In Process	
56.	Build an Ethics Financial Reporting Solution	The purpose of this system is to promote and support ethical financial compliance. (\$15,000)	GPFM	SEC	Feb-23	On Hold	
57.	Electronic Document Management - EDMS	Project Provides Electronic Document Management and Document Archive System for City Secretary's Office. (\$336,562)	GPFM	SEC	Dec-24	On Hold	

#### **NOTES**

- **1. Enterprise Contact Center (ECC) Solution.** Project is still in process. Anticipate approximately 3 6 months' work to implement Single Sign On (multi-factor authentication), for final delivery of the Lab (test portion) of the project, and potential reevaluation of Salesforce integration.
- **9. Court Case Management System: On Prem Upgrades.** This project is in the closure phase. It will be removed from the TAR next month.
- **11.DAS Inventory Management Tool.** Multiple departments have requested an asset/inventory management tool. ITS is consolidating requirements across departments to perform market research to determine whether an option for a city-wide solution can be provided.
- **12.Development Services Training Simulator.** This project is on hold due to competing priorities.
- **15.iNovah Upgrade.** The initial upgrade has been completed. Project is a low priority at request of the department and is placed on hold until a later date. This project will be removed from the TAR Major Project list but will continue to be tracked by ITS.
- **17.Smart Device/Technology Behavioral Health App for DFR members.** Project requirements are being re-evaluated.
- **18.Telestaff-Workday Integration.** Telestaff Scheduling System is operational for Dallas Fire Rescue. TeleStaff Integrations to Workday is scheduled to Go-Live September 2023.
- **21.IT Infrastructures For New Fire Stations 19, 21, 36, 41, 46, 58 & 59.** Project is being implemented in an agile fashion. Next phase is expected to complete October 2023. No. of Fire Stations complete to date include Sta. 46, 36, 41 Temp, 58, 59 and 19. Remaining 41 Main and FS 21/AVI Center.

- **22.Mobile Surveillance Platform Vehicles (Formerly known as Bait Car).** Awaiting funding to be identified.
- **24.WEB-RMS.** This project is still in the procurement process. Purchase request has been submitted. New date will be provided when available.
- **27.P25 Compliant Radio Project.** The new P25 Public Safety Radio system is now live, operational, and performing as designed. Final migration of all City of Dallas Departments is complete. Team is now working on decommissioning of old systems and equipment
- **28.Ricoh-Fortis Document Management System Replacement.** This project is in the planning stages. New timeline is being developed. New date will be provided when available.
- **32.Use of Force Police Strategies LLC.** All initial project tasks have been completed. End date of project is 2026 because CoD will continue to provide data on a quarterly basis until the end of the contract.
- **38.Network Unified Communications Upgrade.** Project is being implemented in an agile fashion. Unity Voice Mail portion is now complete. The next phase, "Call Manager" has an estimated completion date December 2023.
- **39.Data Center Improvement Program.** Project work is complete and this project is moving to closure. This project will be removed from the TAR next month.
- **42.Enterprise Capital Project Management System (ECPMS) Phase 2.** PCR received by Vendor for update requirements/deliverables for linear segments, linear structures and X/Y coordinates; PCR pending review for acceptance and approvals.
- **46.Infrastructure Upgrade of Dallas LIB system (formerly called E-Rate).** "Project work is complete and this project is moving to closure. This project will be removed from the TAR next month.
- **50.** Implement Workday Prism. Dataset movement to Production scheduled for Sep 2023.
- **51.Replace Human Capital Management System Ph 2.** New Workday modules for Recruiting/Onboarding and Talent/Performance are scheduled to complete January 2024.
- **55.SEC Records Inventory Management Solution.** Requirements have been developed. Awaiting Council approval.
- **56.Build an Ethics Financial Reporting Solution.** Project date will be updated after this project has completed the procurement process.
- **57.Electronic Document Management EDMS.** The EDMS project is part of a group of projects relying on the Hyland Software System, which are being developed serially. We are currently re- validating project budget, scope, and participating department and will then re-work the schedule.

## C. Changes to Major Project Status List

- 1. Major Projects Implemented or closed since last report.
  - a. Remote Video Streaming #8 on July 2023 TAR.
  - Real Time Crime Center (RTCC) Video Integration (Previously Starlight) #25 on July 2023 TAR.
- 2. New Projects added that are not on the Major Projects List These projects are either Internal projects or projects that are still be developed before adding to this list.
  - a. Salesforce OPS Procurement Intake Solution
  - b. Online Grant Management and Reporting Software ARPA
  - c. Smart Routing System
- 3. The following projects have been renamed to better represent their functionality or value to the city.
  - Land Management System POSSE replacement project (#17 on July TAR) has been renamed DallasNow (#16 on August TAR).
  - Telestaff (#20 on July TAR) has been renamed Telestaff-Workday Integration (#19 on August TAR).
  - c. Station Alerting System (#21 on July TAR) has been renamed Fire Station Alerting System (#20 on August TAR).

# **Section 2: IT Operations**

IT Operations provides information and status updates on the IT operations to include outages and incidents impacting city operations. Source data is drawn from the City's ServiceNow platform which was implemented in April 2021 to better manage incident reporting and resolution and to better track and control requests for IT services. ServiceNow documents incidents and service requests and is used by technicians and departments alike to submit, track, manage, and resolve pending requests and issues.

## A. Outage Report

### 1. Monthly Help Desk Report

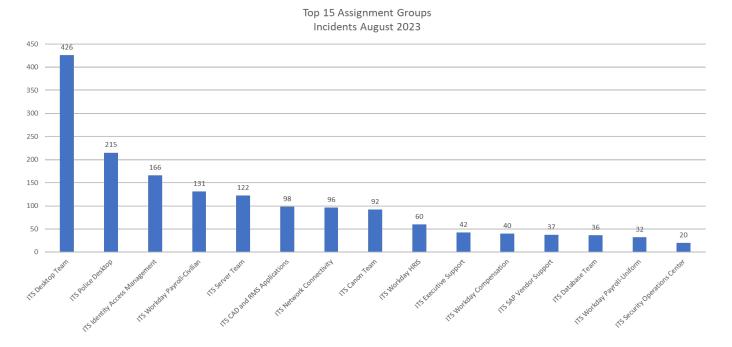
Category	Sept	Oct	Nov	Dec	Jan	Feb	Mar	Apr	May	Jun	Jul	Aug
Total Calls	7252	7616	7151	7222	9694	6969	8230	7319	11740	5528	5698	8195
Answered	7017	6921	6132	6222	7117	6778	8048	7171	7977	5005	5513	7941
Abandoned	235	695	1019	1000	1084	191	182	148	523	523	185	254
Abandoned (<10sec)	93	273	408	380	1493	81	81	65	1398	166	172	172
Abandoned %(<10sec)	1.3	3.9	6	5	8	1	1	1	17.5	3.3	3.1	2.2

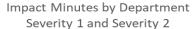
Metric	Current Month	Trend					
Average Speed to Answer - Voice	00:13						
Password Related Incidents	18%	25. <del>8%</del> Jun	<del>26.4%</del> Jul	Aug			
First Contact Resolution - Incident	88.36%	84%	58%				
Average Duration - Service Desk	0.7 Days 1123 Minutes	3154 Jun	1010 Jul	Aug 1123 Aug			
Average Duration - Field Services	3.64 Days 5246 Minutes	17605	9201	5246			
Average Duration - PD Field Services	4.61 Days 6644 Minutes	22821	8913	6644 ——————————————————————————————————			
	Average Speed to Answer - Voice  Password Related Incidents  First Contact Resolution - Incident  Average Duration - Service Desk  Average Duration - Field Services	Average Speed to Answer - Voice  O0:13  Password Related Incidents  18%  First Contact Resolution - Incident  88.36%  Average Duration - Service Desk  O.7 Days 1123 Minutes  Average Duration - Field Services  4.61 Days	Average Speed to Answer - Voice  O0:13  Password Related Incidents  18%  25.8% Jun  84%  First Contact Resolution - Incident  88.36%  Jun  Average Duration - Service Desk  10.7 Days 1123 Minutes  Jun  17605  Average Duration - Field Services  Average Duration - PD Field Services  4.61 Days	Average Speed to Answer - Voice 00:13  Password Related Incidents 18% 25.8% 26.4%  Jun Jul  84.9 58%  First Contact Resolution - Incident 88.36%  Jun Jul  Average Duration - Service Desk 0.7 Days 1123 Minutes 17605 9201  Average Duration - Field Services 3.64 Days 5246 Minutes 10.1 Days 1.7605 9201  Average Duration - PD Field Services 6644 Minutes 10.1 Days 6644 Minutes 1.7605 9201			

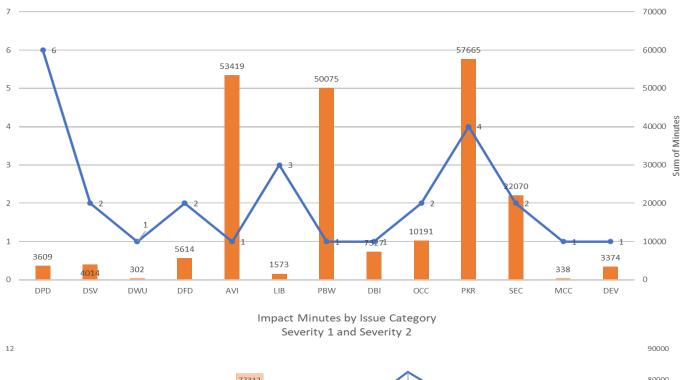
#### **NOTES:**

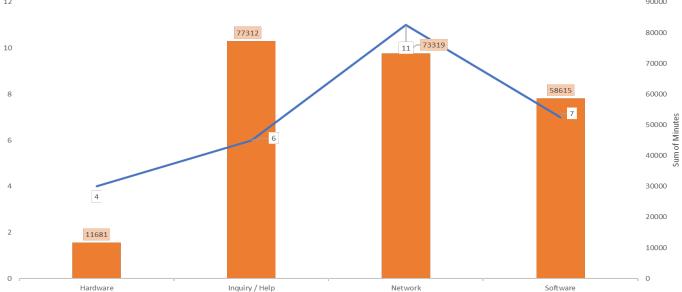
- 1. In August 2023, the IT Helpdesk received 8195 calls for support. This is a significant increase over July which saw 5698 calls, and slightly above than the yearly average of ~7700 per month (excluding May and the impact of ransomware related calls).
- 2. First Contact Resolution (Incidents) for August, 88% was down from July, 58%, however on par with previous months.
- 3. Field Services (excluding DPD) average service duration of 3.4 days in August is a marked decrease over July of 6.3 days.
- 4. Field Services for DPD saw a similar decrease in average service duration 4.61 days in August from 6.1 days in July.

### 2. Monthly Incident Report (Break/Fix "My Computer doesn't work")





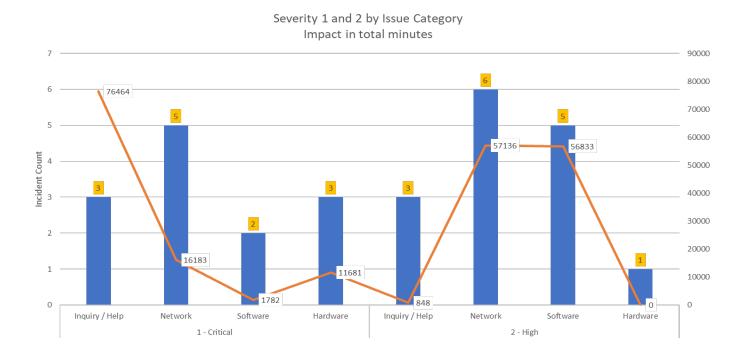




#### **NOTES:**

- 1. Severity 1 and Severity 2 incidents are the most severe and most likely result in degraded services or outages that impact the ability of City departments to fulfill their missions.
- 2. This chart tracks the number of reported incidents by department, along with the total number minutes the incident(s) potentially impacted them.
- 3. These data points are extracted from ServiceNow based upon input by city IT technicians. Our analysis reveals that there are incidents which are resolved but have not been timely

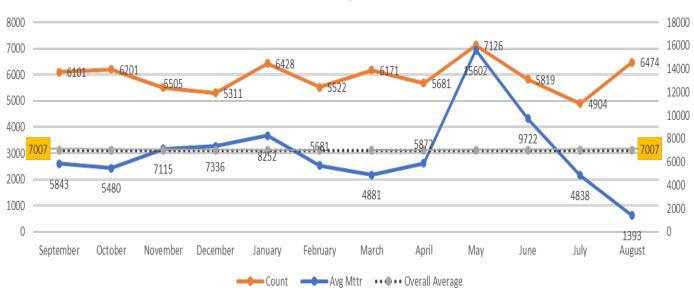
or appropriately closed out within the ServiceNow platform, resulting in artificially inflated resolution timeframes. ITS is working with IT service delivery managers to improve documented processes to ensure timely updates to ServiceNow in order to accurately reflect the actions for the incident and to provide a more representative experience. As is demonstrated by the reduction in MTTR over the past several months, our efforts in this area are having positive results.



#### **NOTES:**

1. This chart provides the distribution of major incidents and impact minutes over specific services and delineated by Critical and High severity for the month of August 2023.

## Monthly MTTR



#### **NOTES**

- 1. This chart provides the trendline for the average mean time to repair (MTTR) for the month of August 2023, an industry standard for tracking the timeliness of resolution on reported incidents.
- 2. Diligence by the technicians to document and resolve tickets in a timely manner is the primary driver of the reduction in MTTR.
- 3. August MTTR undergoing additional validation and will be updated in the September report.

<sup>\*</sup>Open incidents may impact August MTTR in September report

## 3. Monthly Major Outage Report

Priority	Description	Department	Primary	Secondary	Assignment Group	Hours
1 - Critical	Tableau   Tableau Outage	DSV	Hardware	Server	ITS Server Team	62.6
1 - Critical	CAD   CAD CARD FILE IS NOT OPENING.	DPD	Software	Troubleshooting	ITS CAD and RMS Applications	22.5
1 - Critical	311  WS****03 is not communicating with AP***25	DBI	Hardware	Server	ITS Server Team	122.1
1 - Critical	L3   The Central L3 Server Application is not accessible	DPD	Inquiry / Help	Escalation/Status	ITS DPD Applications	9.7
1 - Critical	Network   File and Network Outage	OCC	Network	Outage	ITS Network Connectivity	21.7
1 - Critical	Network   Network outage	PKR	Inquiry / Help	Escalation/Status	ITS Network Connectivity	904.1
1 - Critical	PC Support   OnBase Unity Client for SEC Boards and Commissions is displaying a SQL Server error	SEC	Software	Troubleshooting	ITS Database Team	7.2
1 - Critical	PagerDuty: INC0214226:Network   Network outage		Network	Outage	ITS Network Connectivity	22.6
1 - Critical	Network outage   Network outage	ОСС	Network	Outage	ITS Network Connectivity	148.1
1 - Critical	OnBase   City of Dallas EAC website is unreachable	SEC	Inquiry / Help	Escalation/Status	ITS Posse Apps	360.6
1 - Critical	Web   PKR User states that their Public facing website is not accessible	PKR	Hardware	Server	ITS Web Team	10.0
1 - Critical	Network: Network Outage	LIB	Network	Outage	ITS Network Connectivity	4.8
1 - Critical	Netwok   Network Outage Internet and Locution not functional	DFD	Network	Outage	ITS Network Connectivity	72.4
2 - High	CAD   no connection for CAD/FBR	DPD	Software	Troubleshooting	ITS Network Engineers	15.2
2 - High	Web Server   dallaslibrary2.org   This site can't be reached   City Wide	LIB	Hardware	Server	ITS Library Applications	#VALUE!
2 - High	Network: Network dropping in and out: L1CN	DPD	Network	Outage	ITS Network Connectivity	8.0
2 - High	ITRON MVRS   Not Accessible   L2VN	DWU	Inquiry / Help	How To	ITS Server Team	5.0
2 - High	Salesforce   can access site but does not allow to fill out permits	PBW	Software	Troubleshooting	ITS Salesforce Apps	834.6
2 - High	Network   outage at district office	MCC	Network	Outage	ITS Network Connectivity	5.6
2 - High	Web Services   DPD home Page not accessible	DPD	Inquiry / Help	How To	ITS Service Desk	4.8
2 - High	PC Support   Storage added to SQCCMS00 and APPCCMSTASVM00 servers and the CPUS to improve speed   City Hall	DSV	Inquiry / Help	How To	ITS Server Team	4.3
2 - High	PC Support   RMA for GEDServer is down	LIB	Network	Port Verification	ITS Server Team	21.4
2 - High	iNovah   Unable to sign in, gets error stating server is offline	DEV	Software	Troubleshooting	ITS Database Team	56.2
2 - High	Application   Adobe   Users unable to connect while on City Network	AVI	Network	Outage	ITS Security Engineering	890.3
2 - High	Pinnacle: Site error: City Wide	DPD	Software	Troubleshooting	ITS Identity Access Manageme	r#VALUE!
2 - High	Network   Outage in golf course Maintenance office	PKR	Network	Outage	ITS Network Connectivity	5.8
2 - High	Server   DFRCAD***01 - unable to remote to server.	DFD	Network	Outage	ITS Server Team	21.1
2 - High	Server   unable to remote in to web server	PKR	Software	Troubleshooting	ITS Server Team	41.3

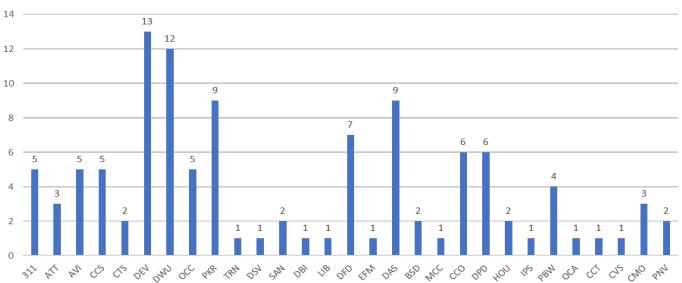
#### **NOTES**

- 1. Major outages are identified as Severity1 and Severity2 that have significant impact to City services or Department's ability to perform critical functions and last over 4 hours in duration. As we mature the process this definition will be better scoped around impact and less around duration.
- 2. Outages with #value are incidents that had over 4 hours of impact, however, are incomplete of details, at the time the report was generated. to identify full impact to departments
- 3. August saw an increase in both average time to repair and total outage time for Major Incidents compared to July. August average MTTR of 141.6 hours compared to July of 75.4 hours. August total outage 3682 hours compared to July which had 1508 hours.
- 4. 28 Major incidents in the month of August, 13 critical and 15 high, an increase of 7 over July of 21, 9 critical and 12 high.

## B. Service Requests (including new employee onboarding)

## 1. New Hire Report

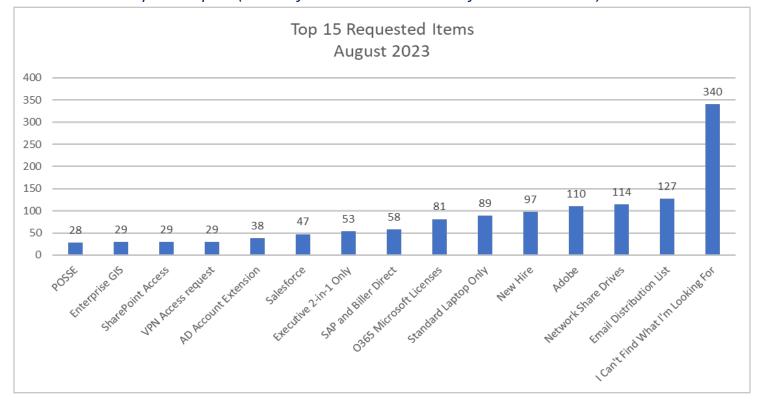




#### **Notes**

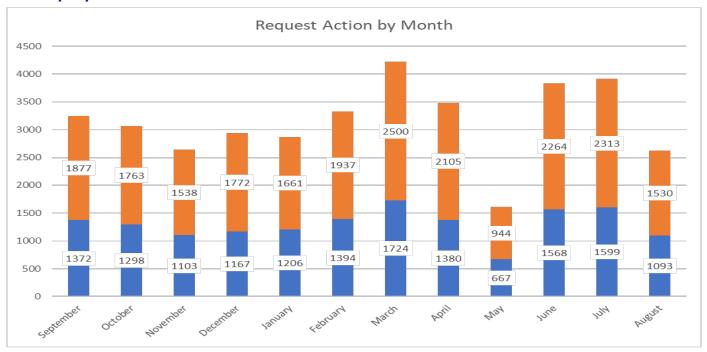
- 1. In the month of August 2023, a total of 112 requests were opened for new employees.
- 2. DEV, DWU, PKR, and DAS being the top 3 hiring departments. DWU has had 12 consecutive months in the top 3.

2. Service Request Report (An ask for service – "I need Software Installed")



#### **Note**

- 1. August 2023 Service Request actions totaled 922 an increase of ~250 over July which totaled 667. This report depicts the top 15 Request by type that were selected.
- 2. "I Can't Find What I'm Looking For" is a category used when a service catalog item does not exist for what the user is asking.



#### **Note**

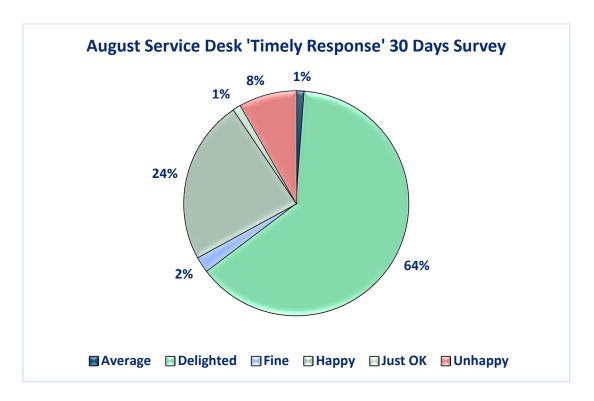
1. This chart illustrates that 1093 Request Tickets in August 2023, generated 1530 Request Actions. Frequently one Request generates multiple actions to be completed by one or more teams to fulfill the ask.

## C. ITS Service Desk Surveys

The City's IT Service Desk conducts surveys of employees that have submitted incident reports and service requests. These surveys are performed through the ServiceNow platform in the form of email requests directly to the individuals who submitted the request to the IT Service Desk either by calling or submitting through the online ServiceNow platform. Submitters are asked to provide feedback on the timeliness of the disposition of their request and their rating of the overall Service Desk experience. Along with the rating, submitters are asked to provide other feedback which can be used to address specific issues and to improve the overall timeliness and experience.

Starting with the August 2023 Technology Accountability Report (TAR), the monthly survey results will be provided. In subsequent monthly TAR reports, it will also track trends over time from the survey data.

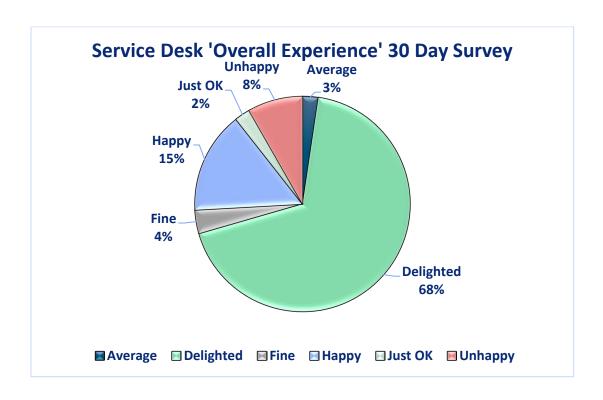
#### 1. IT Service Desk Timeliness Report



#### Note

- 1. This chart illustrates the overall survey responses to the question of Service Desk timeliness for requests submitted in August 2023.
- 2. While each IT Service Desk ticket submitted results in a survey request to the submitter, not all survey requests receive a response, and these data represent the results from those responding to the survey.
- 3. The survey requests employees that have submitted an incident report or service request to the IT Service Desk to rate the timeliness of the service delivery on a scale along five points; Unhappy, Just OK, Average, Fine, Happy, and Delighted.
- 4. For the August 2023 survey, 67% of respondents rated their perception of timeliness of the service to be either Fine, Happy, or Delighted.

- 2. IT Service Desk Overall Experience Report
- 3. IT Service Desk First Call Resolution Report



#### Note

- 1. This chart illustrates the overall survey responses to the question of Service Desk experience for requests submitted in August 2023.
- 2. While each IT Service Desk ticket submitted results in a survey request to the submitter, not all survey requests receive a response, and these data represent the results from those responding to the survey.
- 3. The survey requests employees that have submitted an incident report or service request to the IT Service Desk to rate their overall experience of the service delivery on a scale along five points; Unhappy, Just OK, Average, Fine, Happy, and Delighted.
- 4. For the August 2023 survey, 87% of respondents rated their overall experience with the IT Service Desk to be either Fine, Happy, or Delighted.

# **Section 3: IT Budget Execution**

IT Budget Execution provides information on the execution of the IT budget, the management of technology procurements, and the management of IT Human Capital. Information in this section is effective through 7/31/2023. For the August 2023 TAR, the information utilizes estimates as final financial reporting was unavailable at the time of report production.

## A. Contract/Procurement Management

### **Contracts Requiring Council Approval**

#### Item on the September 27, 2023 Council Agenda:

AT&T Global Services – service contract for continuous maintenance and support for the City's 911 telephone system infrastructure

- 1-Year renewal option (2<sup>nd</sup> of 3)
- Contract amount \$4,916,382
- System is used to process telephone and text message requests for emergency services
- Agreement includes software upgrades and patches, network monitoring, and 24 hour technical support to prevent and/or resolve outages, performance and connectivity issues, data corruption and security issues

## Item approved on the September 13, 2023 Council Agenda:

International Business Machines (IBM) – agreement for the ongoing licensing, hosting and technical support for the citywide enterprise asset management system

- 5-Year agreement
- Contract amount \$11,000,354
- System is a fully integrated platform to monitor the operational use and sustainment of all capital assets including:
  - Capital asset project management efforts

- Work orders, scheduling, and capital asset maintenance
- o Inventory management and replacement schedules

## <u>Item Approved on the August 23, 2023 Council Agenda:</u>

N Harris Computer Corporation – service contract for maintenance and technical support of the point-of-sale and online payment processing system for Development Services

- 5-Year agreement
- Contract amount \$484,350
- System is used to collection payments for various permits online and at pay stations
- Technical support includes system patches, fixes, and upgrades

## **Open Solicitation**

Fire Station Alerting System (BCZ23-00021813) – system to replace Locution

- Advertised and posted in Bonfire on March 30
- Site visits conducted the week of April 24
- Proposals due by September 29

## B. Budget Performance & Execution

## C. Fund 0191-9-1-1 System Operations Estimates as of August 2023

Expenditure Category	FY 2022-23 Adopted Budget	FY 2022-23 Amended Budget	YTD Actual	YE Forecast	Variance
Civilian Pay	643,798	643,798	471,091	525,713	(118,085)
Pension	91,413	91,413	65,889	73,980	(17,433)
Health Benefits	54,481	54,481	40,750	61,802	7,321
Worker's Compensation	1,658	1,658	1,658	1,658	-
Other Personnel Services	14,262	14,262	118,601	118,601	104,339
<b>Total Personnel Services</b>	805,612	805,612	707,913	775,245	(30,367)
Supplies	201,465	201,465	79,659	79,659	(121,806)
Contractual Services	13,205,665	13,205,665	8,981,412	13,304,684	99,019
Capital Outlay	-	-	-	-	-
Reimbursements	-	-	-	-	-
<b>Total Expenditures</b>	14,212,742	14,212,742	9,768,984	14,159,588	(53,154)
			n		

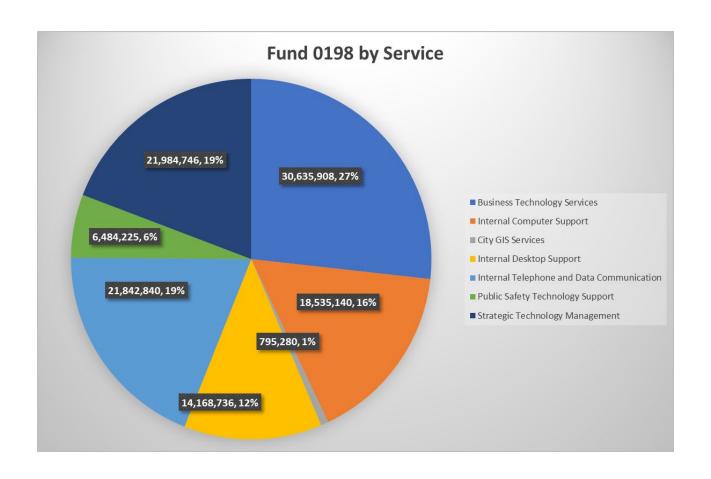
## E. Fund 0197 - Communication Services (Radio Network) Estimates as of August 2023

Expenditure Category	FY 2022-23 Adopted Budget	FY 2022-23 Amended Budget	YTD Actual	YE Forecast	Variance
Civilian Pay	1,995,477	1,995,477	1,555,316	1,738,043	(257,434)
Overtime Pay	51,320	51,320	198,380	208,866	157,546
Pension	282,080	282,080	249,363	271,466	(10,614)
Health Benefits	234,423	234,423	208,329	234,423	-
Worker's Compensation	7,197	7,197	7,197	7,197	-
Other Personnel Services	33,819	33,819	35,193	41,368	7,549
<b>Total Personnel Services</b>	2,604,316	2,604,316	2,253,779	2,501,362	(102,954)
Supplies	1,156,482	1,156,482	463,877	829,249	(327,233)
Contractual Services	13,106,759	13,106,759	10,070,049	10,417,420	(2,689,339)
Capital Outlay	-	-	-	-	-
Reimbursements	-	-	-	-	-
Total Expenditures	16,867,557	16,867,557	12,787,705	13,748,031	(3,119,526)

## **Budget Performance & Execution (continued)**

Fund 0198 – Data Services Estimates as of August 2023

Expenditure Category	FY 2022-23 Adopted Budget	FY 2022-23 Amended Budget	YTD Actual	YE Forecast	Variance
Civilian Pay	20,152,694	20,152,694	14,311,367	16,398,414	(3,754,280)
Overtime Pay	41,612	41,612	24,783	41,612	-
Pension	2,858,569	2,858,569	2,037,011	2,319,008	(539,561)
Health Benefits	1,609,376	1,609,376	1,349,882	1,609,365	(11)
Worker's Compensation	49,182	49,182	49,182	49,182	-
Other Personnel Services	1,036,948	1,036,948	434,177	597,848	(439,100)
<b>Total Personnel Services</b>	25,748,381	25,748,381	18,206,401	21,015,429	(4,732,952)
Supplies	759,552	759,552	967,372	967,372	207,820
Contractual Services	83,683,424	83,683,424	80,306,634	88,552,907	4,869,483
Capital Outlay	-	-	3,911,167	3,911,167	3,911,167
Reimbursements	-	-	-	-	-
Total Expenditures	110,191,357	110,191,357	103,391,574	114,446,875	4,255,518



## B. ITS Staffing & Hiring Report

## 1. ITS Funded Staffing Levels

IT Fund	FY 20	FY 21	FY 22	FY 23	FY 24 Plan
Fund 0191 - 9-1-1 Technology Support	7.0	7.0	7.0	7.0	7.0
Fund 0197 - Radio Communications	28.0	28.0	30.0	30.0	30.0
Fund 0198 - Data Services	204.0	190.0	204.0	223.0	223.0
Total	239.0	225.0	241.0	260.0	260.0

## 2. Vacancies and Hiring Activities

- As of August 31, 2023, ITS had 58 vacancies out of the available 260 positions.
- As of August 31, 2023, of the 58 vacancies the disposition was:
  - 1 is in draft posting
  - o 8 are undergoing reclassification to re-align within the ITS department
  - 4 are awaiting posting
  - o 3 are actively posted
  - o 20 were previously posted
    - 11 are under review
    - 13 are at the interview stage
    - 6 have pending offers with candidates

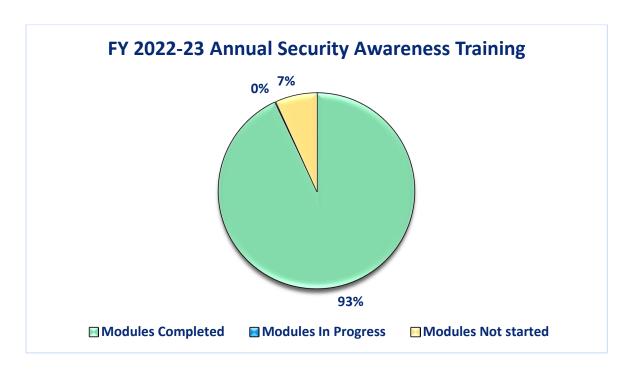
# **Section 4: Cybersecurity Programs**

## A. Awareness Training

Security Awareness training is measured on an annual basis. Over the last several years ITS has observed a generally positive trend in risk scoring associated with annual employee training. Beginning with each new fiscal year the City will conduct a new set of security awareness courses to meet not only the best practices, but State of Texas House Bill 3834 requirements for all government employees.

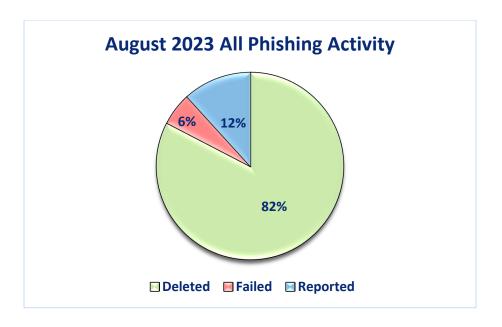
Each year new or enhanced requirements from the Texas State Legislature are added as the risk environment evolves and becomes increasingly more threatening. As such, our security awareness training program must evolve to reflect the latest requirements and latest threats and it is critical that the security awareness training is completed each year. The information below illustrates the enrollment and completion of employee training for the current year. The FY 2022-23 security awareness training campaign was launched on January 25, 2023, and ITS is tracking its progress and working with City employees to ensure completion. As of August 2023, 93% of the training has been completed.

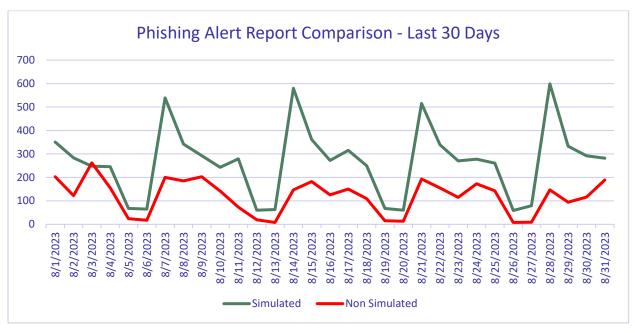
 Note employees with less than 25% of job function on technology are not required to complete cybersecurity training.



#### As of 8/31/23

In addition, ITS continuously applies best practices to the employees around phishing and their ability to recognize and appropriately handle phishing incidents. Campaigns designed given real world scenarios, typically taken from recent events are sent out to the employee population to test their ability to distinguish and act. This provides feedback to the employees as well has increased the actual amount of true phishing reported. As well, a "Report phishing" button added to user's Outlook has increased both the numbers of test phish and actual phishing emails.





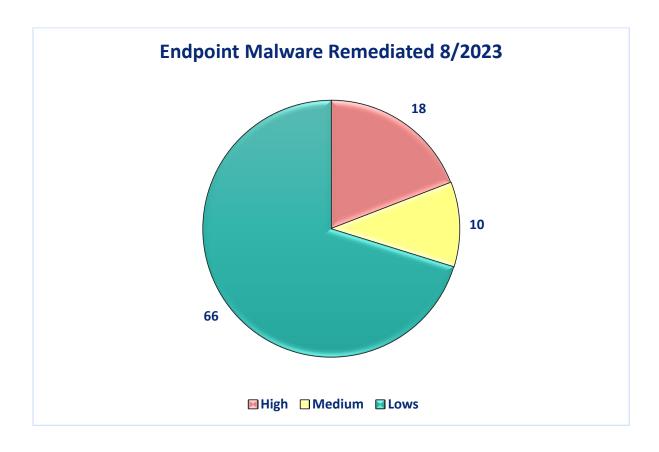
		Capability	<b>Maturity Model</b>	Levels	
	Level 1 Initial	Level 2 Repeatable	Level 3 Defined	Level 4 Managed	Level 5 Optimized
N. W.	Little to no cybersecurity risk identification.	Process for cybersecurity risk identification exists, but it is immature.	Risks to IT assets are identified and managed in a standard, well defined process.	Risks to the business environment are identified and proactively monitored on a periodic basis.	Cybersecurity risks are continuously monitored and incorporated into business decisions.
Protect.	Asset protection is reactive and ad hoc.	Data protection mechanisms are implemented across the environment.	Data is formally defined and protected in accordance with its classification.	The environment is proactively monitored via protective technologies.	Protection standards are operationalized through automation and advanced technologies.
Charles Charle	Anomalies or events are not detected or not detected in a timely manner.	Anomaly detection is established through detection tools and monitoring procedures.	A baseline of "normal" activity is established and applied against tools/procedures to better identify malicious activity.	Continuous monitoring program is established to detect threats in real-time.	Detection and monitoring solutions are continuously learning behaviors and adjusting detection capabilities.
Ou Ook	The process for responding to incidents is reactive or non-existent.	Analysis capabilities are applied consistently to incidents by Incident Response (IR) roles.	An IR Plan defines steps for incident preparation, analysis, containment, eradication, and post- incident.	Response times and impacts of incidents are monitored and minimized.	The capabilities of all IT personnel, procedures, technologies are regularly tested and updated.
de const	The process for recovering from incidents is reactive or non-existent.	Resiliency and recovery capabilities are applied consistently to incidents impacting business operations.	A Continuity & Disaster Recovery Plan defines steps to continue critical functions and recover to normal operations.	Recovery times and impacts of incidents are monitored and minimized.	The capabilities of all IT personnel, procedures, technologies are regularly tested and updated.

Figure 3: Assessing Cybersecurity Maturity

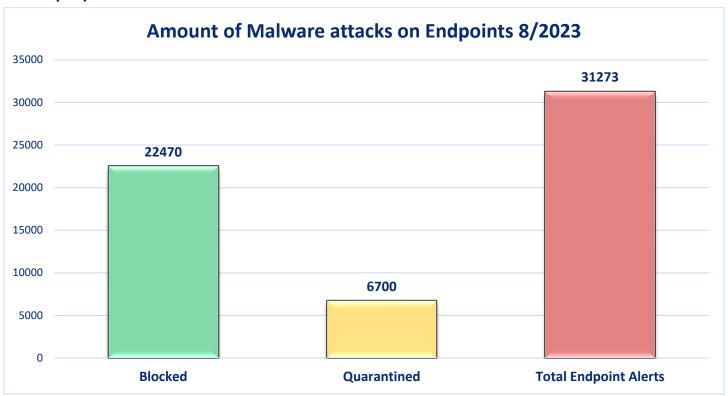
### B. Data Protection & Privacy

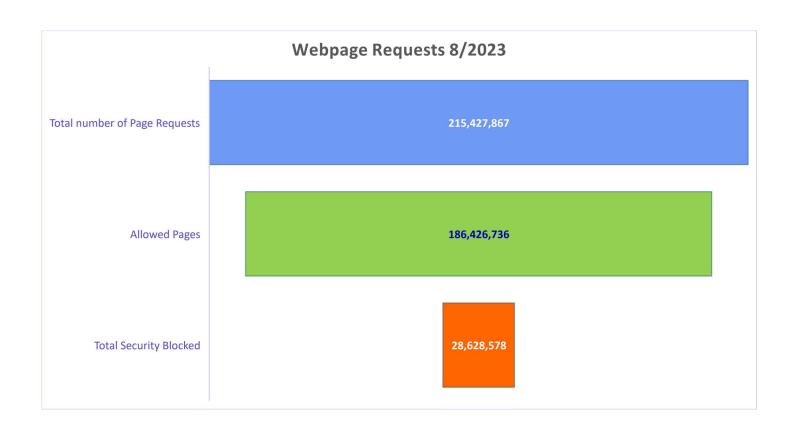
#### 1. Endpoint Protection

Endpoint protection is one component to the organization's ability to handle daily malware. All City devices (endpoints) connected to the internet are subject to attacks. Attacks are mitigated through technologies monitoring the systems in real time reacting and responding to those attacks. Technologies like Firewall and Endpoint Detection and Response are in place to respond to those attacks. IT tracks and monitors attacks targeting the City's endpoint devices. Below is the August 2023 data for endpoint attack metrics.



### As of 8/31/23

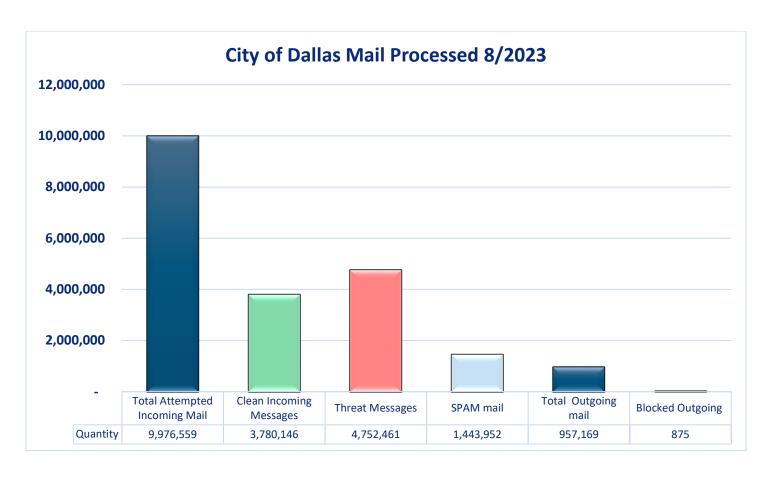




#### As of 8/31/23

#### 2. Email Screening

The City of Dallas receives and send millions of emails a month. Phishing is an attack vector that is utilized by bad actors in the form of social engineering, as a means to gain internal access to the network. This can then be used to introduce malware, ransomware, and other malicious software to adversely affect City services. Below provides a picture of mail messages processed and remediated prior to user reception.



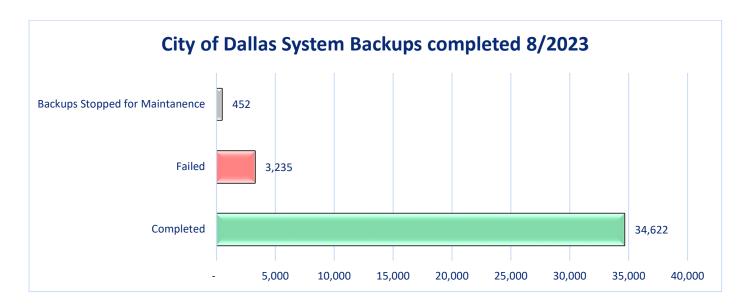
## **Section 5: IT Infrastructure**

### A. Resiliency - Disaster Recovery and Business Continuity

Resilience is essential in the City's IT environment because it ensures that the system can continue to function effectively and efficiently even when unexpected events occur. This can include things like hardware or software failures, power outages, natural disasters, and cyber-attacks. Lack of resiliency impacts Local government to prolonged outages, data loss, and security breaches. These can be costly in terms of services to residents, loss of public trust, and regulatory penalties.

Resiliency can be achieved through a combination of redundancy, fault tolerance, disaster recovery planning, and proactive monitoring and maintenance. By designing and implementing resilient IT systems, the City can minimize the impact of disruptions and maintain business continuity, ensuring that critical applications and services remain available. ITS has begun evaluating on opportunities to design the City's IT environment to improve resilience.

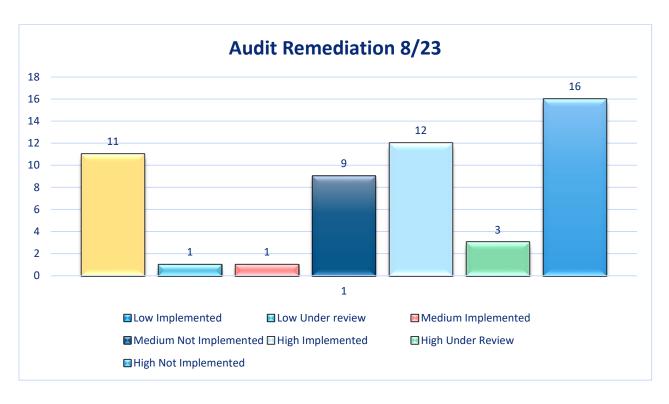
A critical component of Disaster Recovery and Business Continuity practices is backing up critical data, testing data backups, and conducting exercises to ensure that data backups can be successfully utilized to restore business services.

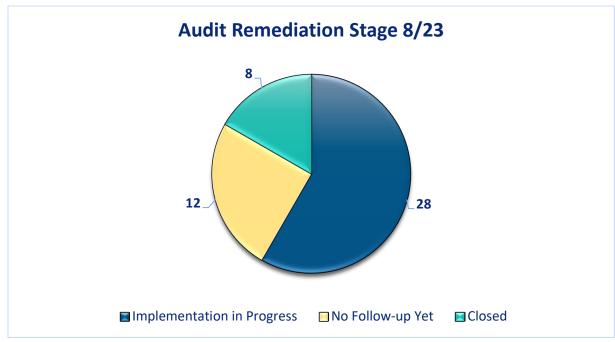


### As of 8/31/23

### B. Audit

The ITS department strives to timely address established audit conditions impacting technology services. The following charts represent the August 2023 status of the Audit remediation efforts and stages.





#### Memorandum



**DATE** October 20, 2023

TO Honorable Mayor and Members of the City Council

#### **SUBJECT Budget Accountability Report – August 2023**

Please find attached the August Budget Accountability Report (BAR) based on information through August 31, 2023. You may view all published reports on the <u>Financial Transparency website</u>. The monthly BAR provides financial forecast for all operating funds, update on General Obligation Bond spending, economic indicators, status of Dallas 365, updates for highlighted budget initiatives, and status of active process improvement projects.

If you have any questions, please contact Janette Weedon, Director of Budget & Management Services.

Jack Ireland

Chief Financial Officer

[Attachment]

c: T.C. Broadnax, City Manager
Tammy Palomino, City Attorney
Mark Swann, City Auditor
Bilierae Johnson, City Secretary
Preston Robinson, Administrative Judge
Kimberly Bizor Tolbert, Deputy City Manager
Jon Fortune, Deputy City Manager

Majed A. Al-Ghafry, Assistant City Manager M. Elizabeth (Liz) Cedillo-Pereira, Assistant City Manager Dr. Robert Perez, Assistant City Manager Carl Simpson, Assistant City Manager Genesis D. Gavino, Chief of Staff to the City Manager Directors and Assistant Directors

# BUDGET ACCOUNTABILITY REPORT

As of August 31, 2023



Cover Photo Credit: City of Dallas - Mural by Daniel Yanez, "No Space for Hate

Prepared by Budget & Management Services

## **EXECUTIVE SUMMARY**

### Financial Forecast Report

o .: 5 .	Year-End Fore	cast vs. Budget
Operating Fund	Revenues	Expenses
General Fund	<b>⊘</b>	<ul><li>✓</li></ul>
Aviation	17% over budget	<ul><li>✓</li></ul>
Convention and Event Services	<b>⊘</b>	<ul><li>✓</li></ul>
Development Services	14% over budget	<ul><li>✓</li></ul>
Municipal Radio	22% under budget	<b>⊘</b>
Sanitation Services	<b>⊘</b>	<b>⊘</b>
Storm Drainage Management	<b>⊘</b>	<b>⊘</b>
Dallas Water Utilities	8% over budget	<b>⊘</b>
Bond and Construction Management	14% under budget	20% under budget
Equipment and Fleet Management	<b>⊘</b>	<b>⊘</b>
Express Business Center	22% over budget	<b>⊘</b>
Information Technology	<b>⊘</b>	<b>⊘</b>
Radio Services	<b>⊘</b>	18% under budget
9-1-1 System Operations	<b>⊘</b>	<b>Ø</b>
Debt Service	<b>⊘</b>	<b>⊘</b>

YE forecast within 5% of budget

### Dallas 365

#### Year-to-Date Year-End Forecast



On Target

! 4 Near Target

X 7 Not on Target **27** On Target

I 0 Near Target

8 Not on Target

### **Budget Initiative Tracker**



Complete

V 12 On Track









## FINANCIAL FORECAST REPORT

The Financial Forecast Report (FFR) provides a summary of financial activity through August 31, 2023, for the General Fund and other annual operating funds of the City. The Adopted Budget column reflects the budget adopted by City Council on September 28, 2022, effective October 1, 2022, through September 30, 2023. The Amended Budget column reflects City Council-approved transfers between funds and programs, department-initiated transfers between expense objects, approved use of contingency, and other amendments supported by revenue or fund balance.

Year-to-date (YTD) actual amounts represent revenue or expenses/encumbrances that have occurred through the end of the most recent accounting period. Departments provide the year-end (YE) forecast, which projects anticipated revenues and expenditures as of September 30, 2023. The variance is the difference between the FY 2022-23 amended budget and the YE forecast. Variance notes are provided when the YE forecast is +/- five percent of the amended budget and/or if YE expenditures are forecast to exceed the amended budget.

#### General Fund Overview

The General Fund overview provides a summary of financial activity through August 31, 2023.

	FY 2022-23 Adopted Budget	FY 2022-23 Amended Budget	YTD Actual	YE Forecast	Variance
Beginning Fund Balance	\$308,405,349	\$308,405,349		\$322,248,566	\$13,843,217
Revenues	1,706,814,187	1,729,367,172	1,607,897,284	1,731,132,998	1,765,826
Expenditures	1,706,814,187	1,729,367,172	1,561,200,414	1,725,756,792	(3,610,380)
Ending Fund Balance	\$308,405,349	\$308,405,349		\$327,624,772	\$19,219,423

**Fund Balance.** Through September 30, 2022, the audited unassigned ending fund balance for FY 2021-22 is \$329,048,566 and includes FY 2021-22 YE savings. As of August 31, 2023, the beginning fund balance for YE forecast reflects the FY 2021-22 audited unassigned ending fund balance and usage of Contingency Reserve in the amount of \$6,800,000 as approved by the City Council on December 14, 2022. This allocation from Contingency Reserve was used to establish the 2022 Severe Weather and Flooding Fund to facilitate repair of insured city facilities.

**Revenues.** Through August 31, 2023, General Fund revenues are projected to be \$1,766,000 over budget primarily due to increased franchise revenues and improved market conditions resulting in higher-than-expected interest earnings, partially offset by sales tax forecast less than revised budget.

**Expenditures.** Through August 31, 2023, General Fund expenditures are projected to be \$3,610,000 under budget primarily due to salary savings from vacant uniform and non-uniform positions, greater than budgeted reimbursements, and reduced capital expenditures, partially offset by supply costs for unbudgeted maintenance and repair.

### **FY 2022-23 Amended Budget.** City Council amended the General Fund budget on:

- May 10, 2023, by ordinance #32456 in the amount of \$20,748,455 due to additional sales tax revenue, miscellaneous revenue from auto pound sales, and intergovernmental revenue from DFW Airport city partners. This allocation will be used for the maintenance and operation of various departments and activities.
- September 27, 2023, by ordinance #32558 in the amount of \$1,804,530 due to additional interest revenues. This allocation will be used for the maintenance and operation of various departments and activities.

## **GENERAL FUND REVENUE**

Revenue Category		FY 2022-23 Adopted Budget	FY 2022-23 Amended Budget	YTD Actual	YE Forecast	Variance
1	Property Tax	\$961,502,880	\$961,502,880	958,574,615	961,235,750	(267,130)
2	Sales Tax	417,232,383	432,750,269	353,399,839	425,410,255	(7,340,014)
3	Franchise and Other	127,865,821	127,865,821	121,615,110	131,179,028	3,313,207
4	Charges for Services	115,554,550	115,554,550	96,897,499	116,632,012	1,077,462
5	Fines and Forfeitures	23,776,847	23,776,847	20,929,088	22,497,823	(1,279,024)
6	Operating Transfers In	28,185,836	28,185,836	17,048,310	27,730,737	(455,099)
7	Intergovernmental	13,161,563	18,003,654	16,476,850	18,743,121	739,467
8	Miscellaneous	7,967,394	8,355,872	6,804,588	9,291,317	935,445
9	Licenses and Permits	5,616,913	5,616,913	3,715,448	5,986,473	369,560
10	Interest	5,950,000	7,754,530	12,435,937	12,426,482	4,671,952
	Total Revenue	\$1,706,814,187	\$1,729,367,172	\$1,607,897,284	\$1,731,132,998	\$1,765,826

#### **VARIANCE NOTES**

General Fund revenue variance notes are provided below for revenue categories with YE forecast variances of +/- five percent and revenue with an amended budget.

- **2 Sales Tax.** City Council increased the Sales Tax budget to \$432,750,269 on May 10 as part of the mid-year appropriations adjustment process, due to actual collections five months into the fiscal year. Sales tax is projected to be under budget by \$7,340,000 based on actual collection trends and analysis provided by our contract economist.
- **3 Franchise and Other.** Franchise and other revenue is projected to be \$3,313,000 over budget primarily due to Fiber Optic revenue collections, warmer than normal weather in fall 2022, and cold spells from December 2022 to January 2023 causing increased revenues from Oncor. This is partially offset by a decrease in Atmos Energy revenue due to lower gas prices and usage.
- **4 Charges for Services.** Charges for Services revenue is projected to be \$1,077,000 over budget primarily due to charges for building inspections by Public Works (\$2,885,000) and a reimbursement for Park and Recreation utility costs associated with Fair Park First (\$2,600,000). The City shall be responsible for securing and paying for all Utility Services requested by Manager to be provided by the City in, on, or about Fair Park during the Term. This is partially offset by a decline in Staff Taught Recreation Classes (\$1,567,000) and Charges for Ambulance Services (\$1,658,000).
- **5 Fines and Forfeitures.** Fines and Forfeitures revenue is projected to be \$1,279,000 under budget due to declines in citations filled with the court (1,581,000), decrease in storage fee collections at the Dallas Auto Pound (\$922,000), and reduction in parking fine revenue (\$823,000), partially offset by incoming revenue from wrecker fee collections at the Dallas Auto Pound (\$1,498,000) and close-out of the Safelight Auto Fund (\$1,539,000).
- **7 Intergovernmental.** City Council increased Intergovernmental revenue by \$4,842,000 on May 10 as part of the mid-year appropriations adjustment process, due to higher than budgeted payments through the DFW Airport revenue-sharing agreements. Intergovernmental revenue is projected to be \$739,000 over budget due to higher payment from the DFW Airport revenue-share from the City of Grapevine.

## **GENERAL FUND REVENUE**

#### **VARIANCE NOTES**

General Fund revenue variance notes are provided below for revenue categories with YE forecast variances of +/- five percent and revenue with an amended budget.

**8 Miscellaneous.** City Council increased Miscellaneous revenue by \$388,000 on May 10 as part of the mid-year appropriations adjustment process. Miscellaneous revenue is projected to be \$935,000 over budget due to increased collections from Dallas Auto Pound auction sales (\$1,566,000), partially offset by declines due to delay in implementing the vacant lot/property registration program in Code Compliance (\$900,000) due to PCI compliance requirements.

**9 Licenses and Permits.** Licenses and Permits revenue is projected to be \$370,000 over budget due to Public Works increased collections from Real Estate division license fees partially offset by a decline in collections from Code Compliance Home Repair Permits.

**10 Interest.** City Council increased Interest budget to be \$7,755,000 on September 27 by ordinance #32558 due to actual collections. Interest revenue is projected to be \$4,672,000 over budget primarily due to improved market conditions.

## **GENERAL FUND EXPENDITURES**

	Expenditure Category	FY 2022-23 Adopted Budget	FY 2022-23 Amended Budget	YTD Actual	YE Forecast	Variance
	Non-uniform Pay	\$285,227,838	\$278,510,940	\$236,392,148	\$265,774,751	(\$12,736,189)
	Non-uniform Overtime	8,144,953	8,154,053	14,197,756	15,462,914	7,308,861
	Non-uniform Pension	40,352,092	40,553,632	33,928,431	39,308,462	(1,245,170)
	Uniform Pay	527,979,958	527,350,936	454,908,458	498,299,267	(29,051,669)
	Uniform Overtime	39,791,958	62,285,117	85,785,078	91,720,202	29,435,085
	Uniform Pension	182,727,572	182,510,558	156,376,027	182,192,710	(317,848)
	Health Benefits	79,837,068	90,567,781	64,175,897	90,506,971	(60,810)
	Workers Comp	11,152,531	11,152,531	11,152,531	11,152,531	0
	Other Personnel Services	13,091,916	13,228,675	11,348,471	13,350,931	122,256
1	Total Personnel Services	\$1,188,305,887	\$1,214,314,223	\$1,068,264,797	\$1,207,768,739	(\$6,545,484)
2	Supplies	84,389,204	84,378,683	84,443,826	95,245,177	10,866,495
3	Contractual Services	507,274,125	514,206,871	449,183,269	512,392,974	(1,813,897)
4	Capital Outlay	16,465,953	25,134,503	20,426,364	23,727,726	(1,406,777)
5	Reimbursements	(89,620,981)	(108,667,107)	(61,117,841)	(113,377,824)	(4,710,717)
	Total Expenditures	\$1,706,814,187	\$1,729,367,172	\$1,561,200,414	\$1,725,756,792	(\$3,610,380)

#### VARIANCE NOTES

General Fund expenditure variance notes are provided below for expenditure categories with YE forecast variances of +/- five percent. The Amended Budget column reflects department-initiated transfers between expense objects.

- **1 Personnel Services.** Personnel services are projected to be \$6,545,000 under budget due to salary savings associated with vacant uniform and non-uniform positions across General Fund departments, partially offset by uniform overtime expenses in Dallas Fire-Rescue (\$12,734,000), Dallas Police Department (\$16,701,000), and non-uniform overtime expenses. DPD overtime expenses are due in part to elevated attrition in FY 2021-22, consistent demand for police services (P1 call volume), focused support for 911 (\$2.1 million), and the speeding/racing initiative (\$1.9 million). DPD uniform overtime expenses are partially offset by a budgeted American Rescue Plan Act (ARPA) reimbursement. DFR uniform overtime expenses are due to higher than anticipated attrition requiring backfill to meet minimum staffing standards, partially offset by an American Rescue Plan Act (ARPA) reimbursement.
- **2 Supplies.** Supplies are projected to be \$10,866,000 over budget primarily due to DFR expenses for fleet maintenance, repair, and emergency supplies (\$2,989,000); TRN street lighting and signal maintenance (\$1,919,000); reimbursed PKR utility costs associated with Fair Park First (\$2,666,000); and new DPD service weapons (\$299,000) and furniture costs for the DPD strategy management division (\$229,000).
- **4 Capital Outlay.** Capital outlay is projected to be \$1,407,000 under budget due to incurring expenses for equipment rentals with longer purchase time and alley improvement projects in contractual services and supplies.

## **GENERAL FUND EXPENDITURES**

#	Expenditure by Department	FY 2022-23 Adopted Budget	FY 2022-23 Amended Budget	YTD Actual	YE Forecast	Variance
1	Budget & Management Services	\$4,277,919	\$4,069,014	\$3,712,873	\$4,069,014	\$0
2	Building Services	30,390,891	35,805,391	26,596,046	35,805,391	0
3	City Attorney's Office	20,971,242	21,215,068	18,396,513	21,211,767	(3,301)
4	City Auditor's Office	3,163,255	2,817,416	2,345,869	2,766,119	(51,297)
5	City Controller's Office	8,567,559	8,504,256	8,011,046	8,340,553	(163,703)
6	Independent Audit	755,000	755,000	755,000	755,000	0
7	City Manager's Office	3,205,072	3,305,833	2,850,491	3,305,833	0
8	City Secretary's Office	3,141,520	3,258,784	2,736,868	3,258,784	0
9	Elections	2,022,829	2,201,129	1,608,127	1,419,439	(781,690)
10	Civil Service	3,064,698	2,726,486	2,203,209	2,633,754	(92,732)
11	Code Compliance	41,342,433	41,934,911	36,309,383	41,934,059	(852)
12	Court & Detention Services	26,923,902	26,173,462	22,039,407	25,888,644	(284,818)
13	Jail Contract	8,344,443	8,344,443	6,953,703	8,344,443	0
14	Dallas Animal Services	17,725,448	17,802,125	16,688,789	17,764,990	(37,135)
15	Dallas Fire-Rescue	369,069,665	380,263,606	355,162,659	380,260,606	(3,000)
16	Dallas Police Department	611,908,283	616,889,896	544,984,330	616,822,732	(67,164)
17	Data Analytics & Business Intelligence	5,281,114	4,444,289	3,538,222	4,431,001	(13,288)
18	Housing & Neighborhood Revitalization	4,639,881	4,111,669	3,746,874	4,111,669	0
19	Human Resources	8,140,152	9,881,445	8,028,821	9,881,445	0
20	Judiciary	4,273,646	3,882,660	3,773,596	3,882,660	0
21	Library	37,544,060	37,741,393	30,161,284	37,636,762	(104,631)
	Management Services					
22	311 Customer Service Center	5,850,487	5,232,201	4,931,080	4,987,518	(244,683)
23	Communications, Outreach, & Marketing	3,699,446	2,664,435	2,432,459	2,664,435	0
24	Office of Community Care	9,365,486	9,332,529	7,429,187	9,298,530	(33,999)
25	Office of Community Police Oversight	811,382	572,769	447,490	524,054	(48,715)
26	Office of Emergency Management	1,344,664	1,347,438	997,765	1,347,438	0
27	Office of Environmental Quality & Sustainability	6,898,850	6,071,897	7,537,150	5,855,793	(216,104)
28	Office of Equity & Inclusion	3,809,929	3,668,250	2,188,803	3,127,282	(540,968)
29	Office of Government Affairs	956,162	989,624	931,314	989,624	0
30	Office of Historic Preservation	1,341,076	1,202,424	765,455	1,185,054	(17,370)
31	Office of Homeless Solutions	15,197,632	16,801,704	14,782,765	16,787,869	(13,835)
32	Office of Integrated Public Safety Solutions	5,630,099	4,709,515	3,137,145	4,521,108	(188,407)
33	Small Business Center	3,746,673	3,432,914	2,013,754	3,397,562	(35,352)
34	Mayor & City Council	6,645,643	6,724,550	5,378,130	6,262,432	(462,118)
35	Non-Departmental	135,306,683	136,953,972	128,189,633	136,936,781	(17,190)
36	Office of Arts & Culture	22,496,061	22,524,491	23,257,826	22,524,047	(444)
37	Office of Economic Development	3,918,798	4,019,415	4,212,470	4,014,019	(5,396)
38	Park & Recreation	106,863,878	113,906,451	111,934,905	113,906,451	(3,070)
39	Planning & Urban Design	5,150,852	4,707,895	4,371,874	4,653,589	(54,306)
40	Procurement Services	3,014,089	2,888,877	2,401,970	2,786,139	(102,738)
41	Public Works	89,209,383	89,898,768	86,567,565	89,898,768	0
42	Transportation	51,984,903	52,086,778	43,186,563	52,061,634	(25,144)
	Total Departments	\$1,697,995,188	\$1,725,865,173	\$1,557,698,415	\$1,722,254,793	(\$3,610,380)
43	Financial Reserves	0	0	0	0	0
44	Liability/Claims Fund Transfer	3,501,999	3,501,999	3,501,999	3,501,999	0
45	Salary and Benefit Stabilization	5,317,000	0	0	0	0
	Total Expenditures	\$1,706,814,187	\$1,729,367,172	\$1,561,200,414	\$1,725,756,792	(\$3,610,380)

- **1 Budget & Management Services.** City Council increased BMS's budget by \$11,000 on May 10 by ordinance #32456 for one-time incentive payments. City Council decreased BMS's budget by \$220,000 on September 27 by ordinance #32558 due to salary savings.
- **2 Building Services.** City Council increased BSD's budget by \$3,406,000 on May 10 by ordinance #32456 for one-time incentive payments and HVAC and heating costs at City Hall. City Council increased BSD's budget by \$2,008,000 on September 27 by ordinance #32558 due to unbudgeted repairs and equipment replacements at the Central Library, Jack Evans Police Headquarters, and City Hall; increased maintenance and repair for HVAC and generators at various City facilities; and unbudgeted spot coolers for various Fire Stations.
- **3 City Attorney's Office.** City Council increased CAO's budget by \$62,000 on May 10 by ordinance #32456 for one-time incentive payments. City Council increased CAO's budget by \$181,000 on September 27 by ordinance #32558 due to termination payouts for retiring employees and increased costs for health benefits.
- **4 City Auditor's Office.** City Council increased AUD's budget by \$4,000 on May 10 by ordinance #32456 for one-time incentive payments. City Council decreased AUD's budget by \$350,000 on September 27 by ordinance #32558 due to salary and professional services savings.
- **5 City Controller's Office.** City Council increased CCO's budget by \$27,000 on May 10 by ordinance #32456 for one-time incentive payments. City Council decreased CCO's budget by \$90,000 on September 27 by ordinance #32558 due to professional services savings.
- **7 City Manager's Office.** City Council decreased CMO's budget by \$90,000 on May 10 by ordinance #32456 to reallocate existing resources between various City Departments, partially offset by an increase for one-time incentive payments. City Council increased CMO's budget by \$191,000 on September 27 by ordinance #32558 due to personnel costs associated with prior year organizational changes, professional development, and Youth Commission activities.
- **8 City Secretary's Office.** City Council increased SEC's budget by \$117,000 on May 10 by ordinance #32456 for one-time incentive payments and various equity adjustments.
- **9 Elections.** City Council increased Election's budget by \$178,000 on May 10 by ordinance #32456 to pay a contract expense with the Dallas County Elections Department for the June 5, 2021 Joint Runoff Election and advertising (\$382,000), partially offset by a refund from the May 1, 2021 Joint Election (\$203,000) due to final costs being less than the City's deposit. Expenses are projected to be \$782,000 under budget due to the pending final cost of the June 10, 2023 Joint Runoff Election.
- **10 Civil Service.** City Council increased CVS's budget by \$12,000 on May 10 by ordinance #32456 for one-time incentive payments. City Council decreased CVS's budget by \$350,000 on September 27 by ordinance #32558 due to salary savings.
- **11 Code Compliance.** City Council increased CCS's budget by \$223,000 on May 10 by ordinance #32456 for one-time incentive payments. City Council increased CCS's budget by \$370,000 on September 27 by ordinance #32558 due to increased costs for health benefits.
- **12 Court & Detention Services.** City Council increased CTS's budget by \$110,000 on May 10 by ordinance #32456 for one-time incentive payments. City Council decreased CTS's budget by \$860,000 on September 27 by ordinance #32558 due to salary savings.

- **14 Dallas Animal Services.** City Council increased DAS's budget by \$87,000 on May 10 by ordinance #32456 for one-time incentive payments. City Council decreased DAS's budget by \$10,000 on September 27 by ordinance #32558 due to salary savings.
- **15 Dallas Fire-Rescue.** City Council increased DFR's budget by \$3,832,000 on May 10 by ordinance #32456 for one-time incentive payments, uniform overtime expenses, and the increase in fuel prices. City Council increased DFR's budget by \$7,362,000 on September 27 by ordinance #32558 due to in-house and outsourced fleet maintenance and repair (\$4,274,000), emergency medical response and other supplies (\$1,346,000), and increased costs for health benefits (\$2,285,000).
- **16 Dallas Police Department.** City Council increased DPD's budget by \$840,000 on May 10 by ordinance #32456 for one-time incentive payments, to reallocate existing resources between various City departments, equity adjustments for Open Records staff, and the increase in fuel prices. City Council increased DFR's budget by \$4,142,000 on September 27 by ordinance #32558 due to increased costs for health benefits.
- **17 Data Analytics & Business Intelligence.** City Council increased DBI's budget by \$13,000 on May 10 by ordinance #32456 for one-time incentive payments. City Council decreased DBI's budget by \$850,000 on September 27 by ordinance #32558 due to salary savings.
- **18 Housing & Neighborhood Revitalization.** City Council increased HOU's budget by \$12,000 on May 10 by ordinance #32456 for one-time incentive payments. City Council decreased HOU's budget by \$540,000 on September 27 by ordinance #32558 due to salary savings and developer loan savings.
- **19 Human Resources.** City Council increased HR's budget by \$226,000 on May 10 by ordinance #32456 for one-time incentive payments and to reallocate existing resources between various City departments. City Council increased HR's budget by \$1,516,000 on September 27 by ordinance #32558 due to temporary staffing expenses.
- **20 Judiciary.** City Council increased CTJ's budget by \$9,000 on May 10 by ordinance #32456 for one-time incentive payments. City Council decreased CTJ's budget by \$400,000 on September 27 by ordinance #32558 due to salary savings.
- **21 Library.** City Council increased LIB's budget by \$207,000 on May 10 by ordinance #32456 for one-time incentive payments. City Council decreased LIB's budget by \$10,000 on September 27 by ordinance #32558 due to salary savings.
- **22 311 Customer Service Center.** City Council increased 311's budget by \$62,000 on May 10 by ordinance #32456 for one-time incentive payments. City Council decreased 311's budget by \$680,000 on September 27 by ordinance #32558 due to salary savings.
- **23 Communications, Outreach, & Marketing.** City Council decreased COM's budget by \$235,000 on May 10 by ordinance #32456 for one-time incentive payments and to reallocate existing resources between various City departments. City Council decreased COM's budget by \$800,000 on September 27 by ordinance #32558 due to salary savings.
- **24 Office of Community Care.** City Council increased OCC's budget by \$27,000 on May 10 by ordinance #32456 for one-time incentive payments. City Council decreased OCC's budget by \$60,000 on September 27 by ordinance #32558 due to salary savings.

- **25 Office of Community Police Oversight.** City Council increased OCPO's budget by \$1,000 on May 10 by ordinance #32456 for one-time incentive payments. City Council decreased OCPO's budget by \$240,000 on September 27 by ordinance #32558 due to salary savings.
- **26 Office of Emergency Management.** City Council increased OEM's budget by \$3,000 on May 10 by ordinance #32456 for one-time incentive payments.
- **27 Office of Environmental Quality & Sustainability.** City Council increased OEQS's budget by \$53,000 on May 10 by ordinance #32456 for one-time incentive payments. City Council decreased OEQS's budget by \$880,000 on September 27 by ordinance #32558 due to salary savings.
- **28 Office of Equity & Inclusion.** City Council increased OEI's budget by \$8,000 on May 10 by ordinance #32456 for one-time incentive payments. City Council decreased OEI's budget by \$150,000 on September 27 by ordinance #32558 due to salary savings. OEI is projected to be \$541,000 under budget primarily due to salary savings associated with seven vacant positions and professional services.
- **29 Office of Government Affairs.** City Council increased OGA's budget by \$18,000 on May 10 by ordinance #32456 for one-time incentive payments and to reallocate existing resources between various City departments. City Council increased OGA's budget by \$15,000 on September 27 by ordinance #32558 due to temporary staffing costs and other costs associated with the Texas State Legislature session.
- **30 Office of Historic Preservation.** City Council increased OHP's budget by \$21,000 on May 10 by ordinance #32456 for one-time incentive payments and other equity adjustments. City Council decreased OHP's budget by \$160,000 on September 27 by ordinance #32558 due to salary savings.
- **31 Office of Homeless Solutions.** City Council increased OHS's budget by \$1,654,000 on May 10 by ordinance #32456 for one-time incentive payments and an emergency procurement for temporary housing of 94 individuals from an encampment decommissioned by the DRTRR in January. The expense includes up to 90 days of lodging, food, and hygiene products for the clients (\$923,000); security services (\$216,000); and staff to monitor the shelter (\$497,000). City Council decreased OHS's budget by \$50,000 on September 27 by ordinance #32558 due to salary savings.
- **32 Office of Integrated Public Safety Solutions.** City Council increased IPSS's budget by \$19,000 on May 10 by ordinance #32456 for one-time incentive payments. City Council decreased IPSS's budget by \$940,000 on September 27 by ordinance #32558 due to program savings related to the Metrocare services contract and the expiration of the Youth Advocate Program contract.
- **33 Small Business Center.** City Council increased SBC's budget by \$6,000 on May 10 by ordinance #32456 for one-time incentive payments. City Council decreased SBC's budget by \$320,000 on September 27 by ordinance #32558 due to salary savings.
- **34 Mayor & City Council.** City Council increased MCC's budget by \$295,000 on May 10 by ordinance #32456 for one-time incentive payments, to reallocate existing resources between various City departments, and other equity adjustments. City Council decreased MCC's budget by \$216,000 on September 27 by ordinance #32558 due to salary savings. MCC is projected to be \$462,000 under budget primarily due to vehicle reimbursement savings and salary savings associated with seven positions.

- **35 Non-Departmental.** City Council increased Non-D's budget by \$7,000,000 on May 10 by ordinance #32456 for a transfer to the Economic Development Corporation (EDC). City Council decreased Non-D's budget by \$5,352,711 on September 27 by ordinance #32558 due to savings associated with reduced interest costs for Master Lease drawdowns (\$1,364,000), reduced costs for contract wrecker due to implementation of the new auto pound contract (\$1,600,000), and commercial paper program fees (\$800,000).
- **36 Office of Arts & Culture.** City Council increased OAC's budget by \$28,000 on May 10 by ordinance #32456 for one-time incentive payments.
- **37 Office of Economic Development.** City Council increased ECO's budget by \$101,000 on May 10 by ordinance #32456 for one-time incentive payments and to reallocate existing resources between various City departments.
- **38 Park & Recreation.** City Council increased PKR's budget by \$4,438,000 on May 10 by ordinance #32456 for one-time incentive payments, security and safety measures, park maintenance, temporary staffing, and the increase in fuel prices. City Council increased PKR's budget by \$2,605,000 on September 27 by ordinance #32558 due to increased costs for health benefits and unbudgeted utility costs associated with Fair Park First, which are offset by additional revenue (\$2,666,000).
- **39 Planning & Urban Design.** City Council increased PUD's budget by \$27,000 on May 10 by ordinance #32456 for one-time incentive payments, to reallocate existing resources between various City departments, and for professional planning and zoning services to assist with the workload of processing and reviewing zoning applications (to be reimbursed by DEV). City Council decreased PNV's budget by \$470,000 on September 27 by ordinance #32558 due to salary savings.
- **40 Procurement Services.** City Council increased POM's budget by \$125,000 on May 10 by ordinance #32456 for one-time incentive payments and temporary staffing costs related to informal bid solicitation review. City Council decreased POM's budget by \$250,000 on September 27 by ordinance #32558 due to salary savings.
- **41 Public Works.** City Council increased PBW's budget by \$236,000 on May 10 by ordinance #32456 for one-time incentive payments, to reallocate existing resources between various City departments, and the increase in fuel prices. City Council increased PBW's budget by \$453,000 on September 27 by ordinance #32558 due to increased costs for health benefits.
- **42 Transportation.** City Council increased TRN's budget by \$102,000 on May 10 by ordinance #32456 for one-time incentive payments and the increase in fuel prices.
- **45 Salary & Benefit Stabilization.** The FY 2022-23 Ordinance authorizes the City Manager to transfer appropriations from S&B to any department as allowed by City Charter Chapter XI (Sec. 3), of which, \$2,693,000 was transferred to SEC for various equity adjustments (\$103,000), to ATT for retirement payouts (94,000), to CMO for personnel costs associated with prior year organizational changes (\$72,000), and to all General Fund departments for one-time incentive payments (\$2,424,000). City Council reallocated the remaining \$2,624,000 S&B budget on September 27 by ordinance #32558 to address overages in various departments due to increased costs for health benefits.

## **ENTERPRISE FUNDS**

Department	FY 2022-23 Adopted Budget	FY 2022-23 Amended Budget	YTD Actual	YE Forecast	Variance
1 AVIATION					
Beginning Fund Balance	\$53,227,959	\$53,227,959		\$75,699,313	\$22,471,354
Total Revenues	158,542,590	158,030,031	173,168,045	184,124,192	26,094,161
Total Expenditures	163,476,405	163,476,405	146,176,720	161,802,999	(1,673,406)
Ending Fund Balance	\$48,294,144	\$47,781,585		\$98,020,506	\$50,238,921
2 CONVENTION & EVENT SERVI	CES				
Beginning Fund Balance	\$43,463,338	\$43,463,338		\$56,656,767	\$13,193,429
Total Revenues	113,230,392	136,788,275	68,719,580	139,119,687	2,331,412
Total Expenditures	113,231,392	136,788,275	95,281,619	136,788,275	0
Ending Fund Balance	\$43,462,338	\$43,463,338		\$58,988,179	\$15,524,841
3 DEVELOPMENT SERVICES					
Beginning Fund Balance	\$45,375,814	\$45,375,814		\$38,036,071	(\$7,339,743)
Total Revenues	35,340,940	35,340,940	34,254,773	40,201,608	4,860,668
Total Expenditures	43,830,455	60,883,936	54,175,211	60,883,936	0
Ending Fund Balance	\$36,886,299	\$19,832,818		\$17,353,743	(\$2,479,075)
4 MUNICIPAL RADIO					
Beginning Fund Balance	\$745,490	\$745,490		\$572,451	(\$173,039)
Total Revenues	1,003,095	1,121,631	588,990	878,396	(243,235)
Total Expenditures	1,003,095	1,121,631	960,170	1,121,631	0
Ending Fund Balance	\$745,490	\$745,490		\$329,217	(\$416,273)
5 SANITATION SERVICES					
Beginning Fund Balance	\$19,328,242	\$19,328,242		\$19,627,964	\$299,722
Total Revenues	145,369,518	145,369,518	138,304,430	149,915,728	4,546,210
Total Expenditures	143,785,140	146,473,487	115,516,865	146,473,487	0
Ending Fund Balance	\$20,912,620	\$18,224,273		\$23,070,205	\$4,845,932
6 STORM DRAINAGE MANAGEM	IENT-DALLAS WAT	ER UTILITIES			
Beginning Fund Balance	\$15,732,597	\$15,732,597		\$19,962,402	\$4,229,805
Total Revenues	72,433,742	72,433,742	71,176,416	74,456,843	2,023,101
Total Expenditures	72,433,742	82,433,742	64,239,660	82,433,742	0
Ending Fund Balance	\$15,732,597	\$5,732,597		\$11,985,504	\$6,252,907
7 WATER UTILITIES					
Beginning Fund Balance	\$133,050,983	\$133,050,983		\$168,023,058	\$34,972,075
Total Revenues	755,226,160	755,226,160	733,091,734	816,927,766	61,701,606
Total Expenditures	761,226,160	834,226,160	706,929,710	834,226,160	0
Ending Fund Balance	\$127,050,983	\$54,050,983		\$150,724,664	\$96,673,681

## **INTERNAL SERVICE FUNDS**

Department	FY 2022-23 Adopted Budget	FY 2022-23 Amended Budget	YTD Actual	YE Forecast	Variance			
B BOND & CONSTRUCTION MANAGEMENT								
Beginning Fund Balance	(\$14,768)	(\$14,768)		(\$1,400,504)	(\$1,385,736)			
Total Revenues	23,087,146	23,087,146	9,991,738	19,917,193	(3,169,953)			
Total Expenditures	23,087,146	23,087,146	16,639,327	18,515,101	(4,572,045)			
Ending Fund Balance	(\$14,768)	(\$14,768)		\$1,588	\$16,356			
9 EQUIPMENT & FLEET MANAGE	MENT		•					
Beginning Fund Balance	\$10,783,384	\$10,783,384		\$11,008,909	\$225,525			
Total Revenues	61,259,566	67,065,681	46,274,410	67,065,681	0			
Total Expenditures	66,600,148	73,194,904	60,393,704	73,194,904	0			
Ending Fund Balance	\$5,442,802	\$4,654,161		\$4,879,686	\$225,525			
10 EXPRESS BUSINESS CENTER								
Beginning Fund Balance	\$5,684,817	\$5,684,817		\$5,940,355	\$255,538			
Total Revenues	2,593,790	2,593,790	2,590,667	3,172,383	578,593			
Total Expenditures	2,361,983	2,832,479	2,429,825	2,822,223	(10,256)			
Ending Fund Balance	\$5,916,624	\$5,446,128		\$6,290,516	\$844,388			
11 INFORMATION TECHNOLOGY	· · · · · · · · · · · · · · · · · · ·							
Beginning Fund Balance	\$9,119,837	\$9,119,837		\$20,013,158	\$10,893,321			
Total Revenues	108,985,933	108,985,933	99,622,528	109,582,686	596,753			
Total Expenditures	110,191,357	114,563,917	103,391,574	114,048,973	(514,943)			
Ending Fund Balance	\$7,914,413	\$3,541,853		\$15,546,871	\$12,005,017			
12 RADIO SERVICES								
Beginning Fund Balance	\$1,139,315	\$1,139,315		\$2,712,126	\$1,572,811			
Total Revenues	16,863,428	16,863,428	14,008,981	16,974,365	110,937			
Total Expenditures	16,867,557	16,867,557	12,787,705	13,866,956	(3,000,601)			
Ending Fund Balance	\$1,135,186	\$1,135,186		\$5,819,535	\$4,684,349			

## **OTHER FUNDS**

Department	FY 2022-23 Adopted Budget	FY 2022-23 Amended Budget	YTD Actual	YE Forecast	Variance
13 9-1-1 SYSTEM OPERATIONS					
Beginning Fund Balance	\$4,180,269	\$4,180,269		\$6,626,869	\$2,446,600
Total Revenues	12,017,444	12,017,444	12,099,478	13,659,952	1,642,508
Total Expenditures	14,212,742	14,212,742	9,768,984	12,083,691	(2,129,051)
Ending Fund Balance	\$1,984,971	\$1,984,971		\$8,203,130	\$6,218,159
14 DEBT SERVICE					
Beginning Fund Balance	\$66,867,697	\$66,867,697		\$69,564,897	\$2,697,200
Total Revenues	408,298,161	408,298,161	362,924,657	399,909,036	(8,389,125)
Total Expenditures	412,314,869	412,314,869	360,356,180	368,356,534	(43,958,335)
Ending Fund Balance	\$62,850,989	\$62,850,989		\$101,117,399	\$38,266,410
15 EMPLOYEE BENEFITS					
City Contributions	\$108,965,789	\$123,999,997	\$90,878,435	\$123,999,997	\$0
Employee Contributions	44,675,798	45,633,730	41,222,919	45,633,730	0
Retiree	26,927,732	24,922,818	18,461,910	24,922,818	0
Other	0	142,889	142,889	142,889	0
Total Revenues	180,569,319	194,699,434	150,706,153	194,699,434	0
Total Expenditures	\$189,583,785	\$201,121,234	\$168,177,869	\$201,121,234	\$0

Note: FY 2022-23 YE forecast reflects claim expenses expected to occur in the fiscal year. Fund balance (not included) reflects incurred but not reported (IBNR) claims.

#### **16 RISK MANAGEMENT**

10 KISIK I W KOLI ILI KI					
Worker's Compensation	\$16,041,001	\$16,041,001	\$16,504,971	\$16,504,971	\$463,970
Third Party Liability	10,033,670	10,033,670	11,042,330	11,042,330	1,008,660
Purchased Insurance	13,445,548	13,445,548	13,447,522	13,447,522	1,974
Interest and Other	0	0	749,274	749,274	749,274
Total Revenues	39,520,219	39,520,219	41,744,099	41,744,099	2,223,880
Total Expenditures	\$57,449,878	\$57,449,878	\$28,611,153	\$48,555,410	(\$8,894,468)

Note: FY 2022-23 YE forecast reflects claim expenses expected to occur in the fiscal year. Fund balance (not included) reflects the total current liability for Risk Management (worker's compensation/liability/property insurance).

The Enterprise, Internal Service, and Other Funds summaries include the beginning fund balance with the YE revenue and expenditure forecasts. As of August 31, 2023, the beginning fund balance for the adopted and amended budgets and YE forecast represents the FY 2021-22 audited ending fund balance and includes FY 2021-22 YE savings. Variance notes are provided below for funds with a YE forecast variance of +/- five percent, YE forecast projected to exceed budget, or projected use of fund balance.

- **1 Aviation.** AVI revenues are projected to be \$26,094,000 over budget due to greater-than-expected revenues from garage parking, concessions, and NTTA fees. AVI expenses are projected to be \$1,673,000 under budget primarily due to salary savings associated with 74 vacant positions.
- **2 Convention and Event Services.** City Council increased CCT's expense budget by \$2,459,000 on May 10 by ordinance #32456 for new positions for the internal master planning team and by \$21,098,000 on September 27 by ordinance #32558 for increased event revenues. CCT revenues are projected to be over budget \$2,331,000 due to higher number of events than budgeted and the HOT tax as tourism grows faster than expected.
- **3 Development Services.** City Council increased DEV's expense budget by \$5,000,000 on November 9 by resolution 22-1676 for construction services at 7800 N Stemmons; by \$5,701,000 on February 22 by resolution 23-0317 for a service contract with Accela, Inc. for the purchase of initial licenses and implementation, maintenance, and support of a building permitting and land management solution; and by \$129,000 on May 10 by ordinance #32456 to reimburse planning and zoning services in Planning & Urban Design (PUD); by \$2,423,000 on June 28 by resolution 23-0936 for services to support the implementation of a land management system; and by \$3,801,000 on September 27 by ordinance #32558 for software upgrades. DEV revenues are projected to be \$4,861,000 over budget due to an increase in permits and additional revenue not budgeted from the Rapid Single-Family VIP Program (RSVP).
- **4 Municipal Radio.** City Council increased Municipal Radio's expense budget by \$98,000 on May 10 by ordinance #32456 for the Nielsen contract buyout and by \$21,000 on September 27 by ordinance #32558 for temporary staffing for furniture disposal and records cleanup. OCA revenues are expected to be \$243,000 under budget due to lower advertising revenue. OCA will use fund balance to reduce any fund shortfall.
- **5 Sanitation Services.** City Council increased SAN's expense budget by \$2,688,000 on September 27 by ordinance #32558 for contractor services related to brush and bulky item collection. SAN revenues are projected to be \$4,546,000 mainly due to higher than anticipated commercial hauler volumes.
- **6 Storm Drainage Management.** City Council increased SDM's expense budget by \$10,000,000 on May 10 by ordinance #32456 for a transfer to capital construction. SDM revenues are projected to be over budget \$2,023,000 due to an improved collection rate.
- **7 Water Utilities.** City Council increased DWU's expense budget by \$73,000,000 on May 10 by ordinance #32456 for a transfer to capital construction. DWU revenues are projected to be above budget by \$61,702,000 due to higher-than expected consumption attributed to dry weather conditions.
- **8 Bond & Construction Management.** BCM revenues are projected to be \$3,170,000 under budget due to charges to capital projects encumbered in the prior fiscal year. BCM expenses are projected to be \$4,572,000 under budget due to salary savings associated with 48 vacant positions. BCM charges each capital project budget for project implementation costs. Savings in actual implementation expenses result in fewer charges to the capital project.

- **9 Equipment and Fleet Management.** The FY 2022-23 Adopted Budget reflects planned use of fund balance. City Council increased EFM's expense budget by \$2,931,000 on May 10 by ordinance #33456 for increased fuel costs and contracted labor and by \$3,664,000 on September 27 by ordinance #32558 for contracted labor for extended life repairs, rebuilding of truck bodies, accommodations for SAN's 5-day schedule, repairs for Southeast Service Center garage, and vehicle parts.
- **10 Express Business Center.** City Council increased Express Business Center's expense budget by \$470,000 on September 27 by ordinance #32558 to support increased office supplies costs and repayment of Coronavirus Relief Fund (CRF) payroll expenses. Express Business Center revenues are projected to be \$579,000 over budget due to an increase in auto pound sales.
- **11 Information Technology.** City Council increased Information Technology's expense budget by \$4,373,000 on September 27 by ordinance #32558 for the repayment of Coronavirus Relief Funds (CRF) payroll expenses and the purchase of five Mix Mode threat and anomaly detection hardware devices that were not eligible for Master Lease Funding. Information Technology revenues are projected to be over budget \$596,000 due to interest earnings. Information Technology expenses are projected to be \$515,000 under budget due to vacancy savings associated with 52 positions.
- **12 Radio Services.** Radio Services revenues are projected to be \$111,000 over budget due to interest earnings. Radio Services expenses are projected to be \$3,001,000 under budget due to lower debt service payments for Master Lease.
- **13 9-1-1 System Operations.** 911 System Operations revenues are projected to be \$1,642,000 over budget due to an increase in 911 fee collections for both wireless and wireline phones based on year-to-date receipts. 911 System Operations expenses are projected to be \$2,129,000 under budget due to the Esinet Charges being paid with the CSEC NG911 ESINet Grant.
- **14 Debt Service.** Debt Service revenues are projected to be \$8,389,000 under budget primarily due to an unrealized insurance payout. Debt Service expenses are projected to be \$43,958,000 under budget due to a delay in General Obligation bonds, certificates of obligation, and Master Lease issuances.
- **15 Employee Benefits.** The amended budget was adjusted to match adjustments made citywide related to city contributions for employee benefits.
- **16 Risk Management.** ORM expenses are projected to be \$8,894,000 under budget due to a delay in anticipated claims expenses from FY 2022-23 to FY 2023-24.

## **GENERAL OBLIGATION BONDS**

#### 2017 Bond Program

Pro	position	Authorized by Voters	ITD Appropriations	ITD Expenditures	Current Encumbered	Unencumbered
Α	Street and Transportation	\$533,981,000	\$533,981,000	\$307,220,453	\$131,508,182	\$95,252,365
В	Park and Recreation Facilities	261,807,000	261,807,000	176,074,951	11,201,066	74,530,983
С	Fair Park	50,000,000	50,000,000	35,454,148	8,084,304	6,461,548
D	Flood Protection and Storm Drainage	48,750,000	48,750,000	16,632,705	11,542,800	20,574,496
Е	Library Facilities	15,589,000	15,589,000	14,870,617	197,350	521,033
F	Cultural and Performing Arts Facilities	14,235,000	14,235,000	13,063,053	449,873	722,074
G	Public Safety Facilities	32,081,000	32,081,000	26,877,173	182,885	5,020,941
Н	City Facilities	18,157,000	18,157,000	2,456,642	2,118	15,698,239
- 1	Economic Development	55,400,000	55,400,000	20,933,310	9,097,685	25,369,005
J	Homeless Assistance Facilities	20,000,000	20,000,000	17,300,999	161,575	2,537,426
Tota	al	\$1,050,000,000	\$1,050,000,000	\$630,884,051	\$172,427,838	\$246,688,111

#### **2012 Bond Program**

Pro	position	Authorized by Voters	ITD Appropriations	ITD Expenditures	Current Encumbered	Unencumbered
1	Street and Transportation Improvements	\$260,625,000	266,938,887	\$258,631,132	\$4,801,222	\$3,506,534
2	Flood Protection and Storm Drainage Facilities	326,375,000	326,375,000	248,816,982	66,145,113	11,412,904
3	Economic Development	55,000,000	55,000,000	39,069,338	5,115,200	10,815,462
Total		\$642,000,000	\$648,313,887	\$546,517,452	\$76,061,536	\$25,734,900

#### 2006 Bond Program

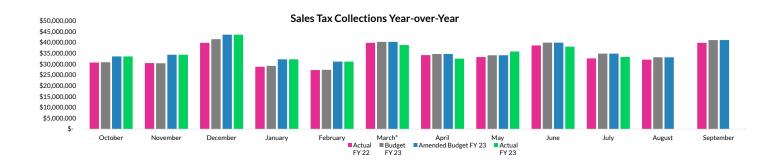
Proposition		Authorized by Voters	ITD Appropriations	ITD Expenditures	Current Encumbered	Unencumbered
1	Street and Transportation Improvements	\$390,420,000	\$406,490,554	\$394,005,762	\$8,051,687	\$4,433,105
2	Flood Protection and Storm Drainage Facilities	334,315,000	342,757,166	302,429,882	12,963,136	27,364,148
3	Park and Recreation Facilities	343,230,000	353,343,060	348,722,447	1,955,699	2,664,914
4	Library Facilities	46,200,000	48,318,600	47,670,034	15,499	4,463,067
5	Cultural Arts Facilities	60,855,000	63,821,447	63,151,488	0	669,959
6	City Hall, City Service and Maintenance Facilities	34,750,000	36,216,478	32,964,531	539,374	2,712,573
7	Land Acquisition Under Land Bank Program	1,500,000	1,500,000	1,474,169	0	25,831
8	Economic Development	41,495,000	45,060,053	42,735,357	922,500	1,402,196
9	Farmers Market Improvements	6,635,000	6,933,754	6,584,013	0	349,741
10	Land Acquisition in the Cadillac Heights Area	22,550,000	22,727,451	11,593,578	237,544	10,896,329
11	Court Facilities	7,945,000	8,146,606	7,869,762	0	276,844
12	Public Safety Facilities and Warning Systems	63,625,000	66,072,938	65,380,180	411,256	281,502
Tota	al	\$1,353,520,000	\$1,401,388,107	\$1,324,581,204	\$25,096,693	\$55,540,209

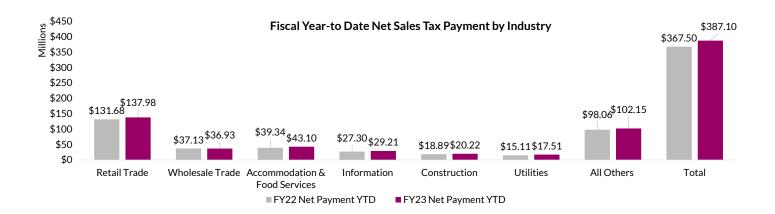
Note: The tables above reflect expenditures and encumbrances recorded in the City's financial system of record. They do not include commitments that have not yet been recorded in the system, such as amounts recently approved by City Council.

## **ECONOMIC INDICATORS**

#### Sales Tax

The current sales tax rate is 8.25 percent - 6.25 percent goes to the state, one percent to the City, and one percent to DART. The FY 2022-23, Sales Tax Budget was increased to \$432,750,269 by the mid-year ordinance #32456 approved by City Council on May 10, 2023. As of August 31, 2023, the sales tax forecast is \$425,410,255. The charts in this section provide more information about sales tax collections.





## **ECONOMIC INDICATORS**

Year-over-Year Change in Sales Tax Collections						
Industry	August FY23 over August FY22	FYTD23 over FYTD22				
Retail Trade	11%	5%				
Wholesale Trade	-13%	-1%				
Accommodation and Food Services	7%	10%				
Information	11%	7%				
Construction	-8%	7%				
Utilities	21%	16%				
All Others	5%	4%				
Total Collections	6%	5%				

**Retail Trade.** Includes establishments engaged in selling (retailing) merchandise, generally without transformation, and rendering services incidental to the sale of merchandise. The retailing process is the final step in the distribution of merchandise, so retailers are organized to sell merchandise in small quantities to the general public.

Wholesale Trade. Includes establishments engaged in wholesaling merchandise, generally without transformation, and rendering services incidental to the sale of merchandise. Wholesalers are organized to sell or arrange the purchase or sale of (a) goods for resale to other wholesalers or retailers, (b) capital or durable nonconsumer goods, and (c) raw and intermediate materials and supplies used in production.

**Accommodation and Food Services.** Includes establishments providing customers with lodging and/or preparing meals, snacks, and beverages for immediate consumption.

**Information.** Includes establishments engaged in (a) producing and distributing information and cultural products, (b) providing the means to transmit or distribute these products as well as data or communications, and (c) processing data.

**Construction.** Includes establishments primarily engaged in the construction of buildings or engineering projects (e.g., highways and utility systems). Establishments primarily engaged in the preparation of sites for new construction or in subdividing land for sale as building sites are also included in this sector.

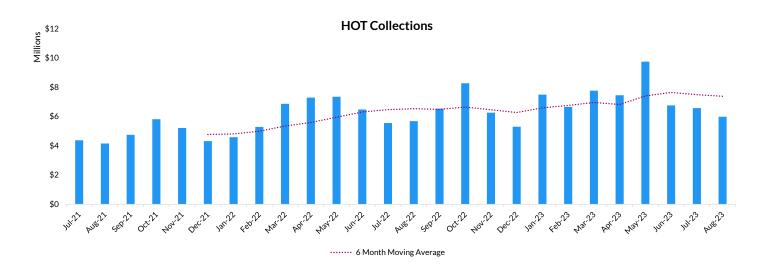
**Utilities.** Includes establishments providing electric power, natural gas, steam supply, water supply, and sewage removal.

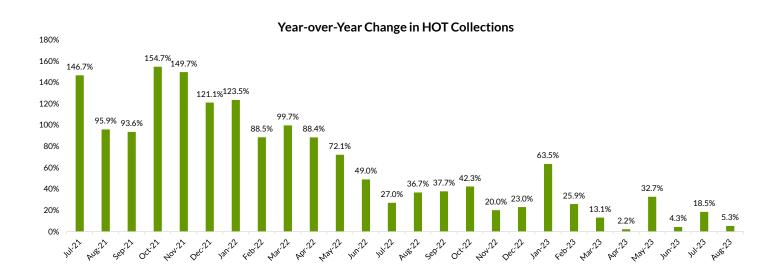
All Others. Includes but is not limited to manufacturing, professional and business services, financial activities, education and health services, and natural resources and mining.

## **ECONOMIC INDICATORS**

### Hotel Occupancy Tax

The City collects hotel occupancy taxes (HOT) on hotel, motel, bed and breakfast, and short-term rentals in the city limits. The HOT rate in Dallas is 15 percent of the cost of the room (not including food served or personal services not related to cleaning and readying the space for the guest)—six percent goes to the state, and nine percent goes to the City. Of the nine percent to the city, two percent is to be used for the Convention Center Expansion and the Fair Park Facilities Venue Projects and seven percent is allocated for Visit Dallas, Office of Arts and Culture, and Kay Bailey Hutchison Convention Center Dallas. HOT is the largest single revenue source for the Kay Bailey Hutchison Convention Center, and data is typically updated every two months.





## **ECONOMIC INDICATORS**

### Convention Center Event Bookings

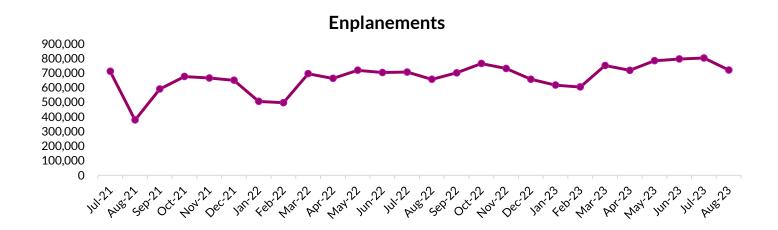
The table below lists the number of actual, planned, and forecast events at the KBHCCD for the last three fiscal years. Please note if no event takes place, it results in an equal reduction in revenue and expenses.

	FY21 Actual	FY22 Actual	FY23 Planned	FY23 Actual/Forecast*
October	3	6	10	10
November	1	5	2	2
December	2	9	11	12
January	1	4	7	5
February	0	10	9	14
March	2	13	7	10
April	1	8	5	6
May	6	6	9	10
June	7	11	9	12
July	7	4	10	5
August	4	8	5	5
September	5	10	4	4
Total	39	94	88	95

<sup>\*</sup> Due to shifts in cancellations and rescheduling, FY23 actuals for prior months may be updated.

### Love Field Enplanements

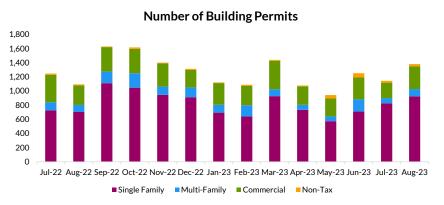
An enplanement is when a revenue-generating passenger boards an aircraft. Enplanements are the most important air traffic metric because enplaned passengers directly or indirectly generate 80 percent of Aviation revenues. Typically, Aviation generates only 20 percent of total operating revenues from non-passenger-related activities.



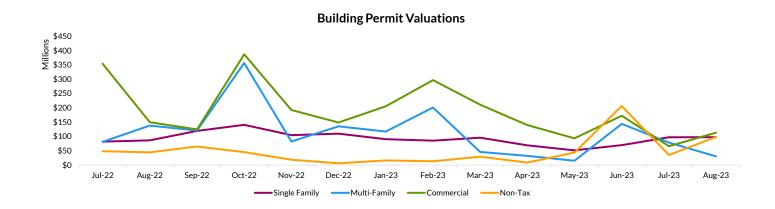
## **ECONOMIC INDICATORS**

### **Building Permits**

Building permits (required for all 1,800 construction in Dallas) can provide 1,400 insight into upcoming activity in the 1,200 housing market and other areas of the economy. Permits are a key indicator of the confidence developers have in the economy; likewise, a decline can indicate developers do not anticipate economic growth in the near future. In some cities, this measure may be a leading indicator



of property tax value growth, but in Dallas, the property tax forecast model includes other variables like wage/job growth, housing supply, gross domestic product, population, vacancy rates, and others.



## DALLAS 365

The Dallas 365 initiative aligns 35 key performance measures to our eight strategic priorities. The department responsible for each measure is noted at the end of the measure's description, and last year's performance is included if available. If FY 2022-23 data is not available, N/A is listed.

Year-to-date (YTD) and year-end (YE) targets are presented for each measure. YTD targets may vary based on seasonality of the work. Each month, we compare 1) the YTD target with the actual performance for the current reporting period and 2) the YE target with the department's forecasted performance as of September 30, 2023.

Year-to-Date

24
On Target

1 4
Near Target

X 7
Not on Target



Measures are designated "on target" (green) if actual YTD performance is equal to or greater than the YTD target. If actual YTD performance is within five percent of the YTD target, it is "near target" (yellow). Otherwise, the measure is designated "not on target" (red). The same methodology applies to YE forecasts. Variance notes are provided for measures "Not on target" for YTD Actual and/or YE Forecast.

#	Measure	FY 2021-22 Actual	YTD Target	YTD Actual	YE Target	YE Forecast
	Economic Development					
1	Average number of business days to complete commercial permit application prescreen (Development Services)	5.7	5.0	2.0	5.0	2.0
2*	Percentage of next business day inspections performed on time (Development Services)	98.5%	98.0%	98.3%	98.0%	98.3%
3	Percentage spent with local businesses (Small Business Center)	36.7%	40.0%	60.0%	40.0%	60.0%
4	Percentage of dollars spent with local M/WBE businesses (Small Business Center)	84.6%	70.0%	80.2%	70.0%	80.2%
	Environment & Sustainability					
5	Percentage of CECAP actions underway annually (Office of Environmental Quality & Sustainability)	94.3%	75.3%	75.3%	75.3%	75.3%
6	Percentage of on-time bulk & brush collections (Sanitation Services)	99.9%	95.0%	99.8%	95.0%	99.8%
7	Residential recycling diversion rate (Sanitation Services)	18.6%	20.0%	18.7%	20.0%	20.0%

<sup>\*</sup> For most measures, high values indicate positive performance, but for these measures, the reverse is true.

#### FY 2022-23 Dallas 365

#	Measure	FY 2021-22 Actual	YTD Target	YTD Actual	YE Target	YE Forecast
	Government Performance & Financial Management					
8	Percentage of invoices paid within 30 days (City Controller's Office)	88.1%	92.0%	80.6%	92.0%	82.0%
9	Percentage of vehicles receiving preventive maintenance on schedule (Equipment & Fleet Management)	96.2%	90.0%	97.0%	90.0%	91.0%
10	Percentage of 311 calls answered within 90 seconds (311 Customer Service Center)	42.4%	60.0%	62.6%	60.0%	64.0%
11	Percentage of informal solicitation requests (<\$50k) processed within 15 business days (Procurement Services)	N/A	80.0%	21.6%	80.0%	60.0%
	Housing & Homeless Solutions					
12	Percentage of development funding leveraged by private sources (Housing & Neighborhood Revitalization)	85.6%	60.0%	89.7%	60.0%	60.0%
13	Percentage of unduplicated persons placed in permanent housing who remain housed after six months (Office of Homeless Solutions)	94.0%	85.0%	85.6%	85.0%	85.0%
14	Percentage of beds utilized under the Pay-to-Stay program (Office of Homeless Solutions)	98.6%	80.0%	109.0%	80.0%	120.1%
	Public Safety					
15	Percentage of EMS responses within nine minutes or less (Dallas Fire-Rescue)	85.1%	90.0%	85.4%	90.0%	85.4%
16	Percentage of first company responses to structure fires within five minutes and 20 seconds of dispatch (Dallas Fire-Rescue)	87.5%	90.0%	86.7%	90.0%	90.0%
17*	Crimes against persons (Dallas Police Department)	2,302	2,000	2,201	2,000	2,201
18	Percentage of responses to Priority 1 calls within eight minutes or less (Dallas Police Department)	47.6%	60.0%	59.1%	60.0%	60.0%
19	Percentage of 911 calls answered within 10 seconds (Dallas Police Department)	96.4%	90.0%	93.5%	90.0%	93.2%
20	Complaint resolution rate (Office of Community Police Oversight)	82.2%	70.0%	78.5%	70.0%	78.5%
21	Percentage of crisis intervention calls handled by the RIGHT Care team (Office of Integrated Public Safety Solutions)	52.6%	60.0%	60.8%	60.0%	60.8%

<sup>\*</sup> For most measures, high values indicate positive performance, but for these measures, the reverse is true.

#### FY 2022-23 Dallas 365

#	Measure	FY 2021-22 Actual	YTD Target	YTD Actual	YE Target	YE Forecast
	Quality of Life, Arts, & Culture					
22	Percentage of litter and high weed service requests closed within SLA (Code Compliance)	83.6%	65.0%	97.6%	65.0%	96.0%
23	Percentage increase in dogs and cats fostered (Dallas Animal Services)	33.4%	5.0%	36.0%	5.0%	36.0%
24	Percentage of technology devices checked out monthly (Hotspots and Chromebooks) (Library)	77.3%	75.0%	89.2%	75.0%	82.7%
25	Satisfaction rate with library programs (Library)	99.0%	93.0%	98.1%	93.0%	98.1%
26	Percentage of cultural services funding to ALAANA (African, Latinx, Asian, Arab, Native American) artists and organizations (Office of Arts & Culture)	30.2%	31.0%	34.3%	32.0%	32.0%
27	Average number of recreation programming hours per week (youth, seniors, and athletic leagues) (Park & Recreation)	2,192	1,615	3,176	1,615	3,210
28	Participation rate at late-night Teen Recreation (TRec) sites (Park & Recreation)	68.0%	80.0%	37.2%	80.0%	60.0%
	Transportation & Infrastructure					
29	Percentage of bond appropriations awarded (ITD) (Bond & Construction Management)	85.6%	93.0%	83.1%	97.0%	85.5%
30	Percentage of planned lane miles improved (787 of 11,770 miles) (Public Works)	81.6%	91.0%	85.7%	100.0%	94.4%
31	Percentage of potholes repaired within three days (Public Works)	99.0%	98.0%	97.7%	98.0%	98.0%
32	Percentage of signal malfunction responses within 120 minutes (Transportation)	91.4%	91.0%	92.0%	91.0%	92.6%
33	Percentage of faded long line pavement marking miles improved (611 of 1,223 miles) (Transportation)	83.4%	41.3%	48.5%	50.0%	50.0%
	Workforce, Education, & Equity					
34	Percentage increase of original multicultural and multilingual content (on public, educational, and government) (Communications, Outreach, & Marketing)	40.2%	25.0%	338.3%	25.0%	266.1%
35	Percentage increase of workforce development grant participants in underserved populations (Small Business Center)	N/A	60.0%	43.9%	60.0%	43.9%

<sup>\*</sup> For most measures, high values indicate positive performance, but for these measures, the reverse is true.

#### FY 2022-23 Dallas 365

#### VARIANCE NOTES

- **8** Vacancies have resulted in a backlog of invoices processed citywide. CCO is working actively to recruit, interview, and onboard vacant positions to ensure staffing and invoice processing workload is stabilized.
- **11** Due to POM staffing levels, informal solicitation requests are being carefully monitored to ensure processing within 15 business days. POM is working to address the performance variance by hiring temporary staffing to ensure timely processing. POM expects the percentage to improve in future reporting periods.
- **15** DFR continues to experience increased EMS response times due to several factors: emergency call volume remains high and DFR's EMS transport rate continues to be over 60 percent (compared to historical rates of 40-45 percent). High call volume and transport rates result in a decrease in the number of available units and an increase in unit hour utilization, which in turn causes increases in response times. With the expansion of the Single Function Paramedic Program (currently underway), the Medic-1 Pilot Program in the Central Business District, and the response changes due to the Emergency Response Review Project, DFR expects response times numbers to improve.
- 17 DPD reviewed previous data and revealed inconsistent reporting of the performance measure impacting the performance. DPD is working internally to determine a consistent calculation methodology that uses updated population info based on Uniform Crime Report (UCR) and that the data used for the performance measure is consistent with Public Safety Committee dashboards and other reports. If a discrepancy with reporting is found, DPD will work with BMS to restate monthly actuals for FY 2022-23 and complete data adjustments as needed, DPD strives to see a reduction in crimes against persons with a focus on interrupting and disrupting violent people and places.
- **28** PKR program participation in Late-Night Teen recreation (TRec) sites remained consistent for the first half of the month. However, participation decreased in the last half of August due to the start of the school year, high school football and other extra curricular activities.
- **29** Increasing material costs and the complexity of project negotiations delay construction schedules resulting in a variance. Bond Program projects are expedited by infrastructure departments when feasible to ensure the implementation schedule is met. OBP expects performance to improve in the future.
- **30** PBW has completed 653.9 out of 11,770 miles and additional lane miles are currently under construction. Due to the contractual price increase in January 2023, PBW decreased the planned lane miles for FY 2022-23 to 762.7 from 787.
- **35** SBC recorded August as the fourth highest number of enrollments. Forecast dropped for FY 2022-23 due to revised performance goals for the primary grant subrecipient whose enrollment commitment was reduced by over 50 percent, due to an adjusted calculation and update in YTD grant participants. SBC continues to serve existing participants enrolled and anticipates improved attendance for the remainder of the year.

## **BUDGET INITIATIVE TRACKER**

The Budget Initiative Tracker reports on 35 activities included in the FY 2022-23 budget. For each initiative included in this report, you will find the initiative number, title, description, status, and measure. At the end of each description, the responsible department is listed. Each month, the responsible department provides a current status for the initiative and indicates whether the initiative is "complete" (blue circle), "on track" for completion by the end of the fiscal year (green check mark), "at risk" of not being completed by the end of the fiscal year (yellow exclamation mark), or "canceled" (red x).



### In the Spotlight

#### **Emerald Ash Borer**

The Emerald Ash Borer (EAB) is a significant threat to urban, suburban, and rural forests. This invasive species, native to Asia, is a destructive wood-boring pest that kills both stressed and healthy ash trees within two to three years after becoming infested. The City of Dallas allocated funding to protect the City's ash trees through an EAB response plan for FY 2021-22 and FY 2022-23. Initiated through DWU, the EAB response plan included the hiring of positions within PKR and PBW with a focus on tree inventory, EAB treatments, and response to EAB deterioration effects. PBW is developing a tree planting plan for citywide right-of-way and parkways. The City will continue further assessment and mapping of park properties and surveying of inventoried ash trees.



#### FY 2022-23 Budget Initiative Tracker

## **ECONOMIC DEVELOPMENT**

### 1 Building Permit Process



#### 2 City Development Code



INITIATIVE Reform the City's building permit process and improve the customer experience through investments in a new centrally located facility, enhanced technology, and expanded staffing. In FY 2022-23, Development Services will hire additional staff to expand the Project Dox Intake Division, add a Housing Team to improve quality inspections, and add a 2nd Q-Team to increase the timeliness of project completions. (DEV)

STATUS DEV's plans to move to the "One Stop Permitting Shop" to the new centrally located building at 7800 N Stemmons has been delayed due to Ransomware Attack in May and the updated move in date is now October 2023. The department continues working to fill vacant positions. The Department launched and deployed second Q-Team and has issued 37 commercial building permits through the "Same Day" permitting process. The Residential RSVP and Affordable Housing Teams issued a combined total of 208 new single-family permits with 29 being issued through the "Same Day" permitting process. DEV is on schedule with the implementation of the land management software, "Dallas Now", and the department is working with the Data Analytics and Business Intelligence Department to develop and launch a forward-facing commercial permitting dashboard and should be deployed September 2023.

INITIATIVE Overhaul the City's Development Codes (Chapters 51, 51A, and 51P) to develop a modern, updated, and user-friendly development code that is streamlined, consistent, clear, and aligned with all City plans and policies. In FY 2022-23, PNV will execute a consultant contract, work alongside the consultant to perform a technical analysis of the effectiveness of current development codes and begin the public engagement process to ultimately reduce the total land development timeline. (PNV)

<u>STATUS</u> On June 14, City Council approved the consultant procurement item. Consultants have begun the diagnostic phase and have an estimated phase completion of March 2024.

#### 3 Planning and Urban Design



4 City Auto Pound



INITIATIVE Provide critical administrative support to boards and committees supported by Planning and Urban Design. In FY 2022-23, PNV will hire four additional positions to provide administrative and technical support, which are key critical functions currently performed by planning staff, managers, and executive staff. (PNV)

<u>STATUS</u> All positions have been filled and new hires are in training.

INITIATIVE Pave the way for redevelopment of the Vilbig Auto Pound by fully implementing the terms of the service contract that includes wrecker dispatch, wrecker response, storage of vehicles, collection of fees, and disposition of unclaimed vehicles for non-evidentiary tows and implementation of fee changes for towing and storage. (DPD)

STATUS Implementation was completed, and the new Auto Pound Management and Tow Dispatch system went live on May 2, 2023 for non-evidentiary vehicles. Currently, DPD and the vendor are monitoring contract operations to identify and correct any further efficiencies and reviewing options for alternative storage sites for evidentiary vehicles.

### **ENVIRONMENT & SUSTAINABILITY**

#### Water Conservation Five-Year Work Plan



#### 6 Emerald Ash Borer (EAB) Mitigation



**INITIATIVE** Update the Water Conservation Five-Year Work Plan to be incorporated into the 2024 state required Water Conservation Plan and Long-Range Water Supply Plan that will update population, water demand and supply, and re-evaluate strategies to meet future needs for Dallas' water system. (DWU)

STATUS The Long-Range Water Supply Update and associated Water Conservation Plan Updates was awarded in fall 2022. A kick-off meeting was held in February between consultants and the City to review the current plan, analyze conservation strategies, and update and index the plan against customer cities, including the southwest cities. The data collection has been delivered and the initial draft is currently being prepared for delivery in Fall 2023. Upon review by DWU and Water Conservation, the Conservation Work Plan will be indexed to five southwestern cities.

INITIATIVE Protect the City's tree canopy and slow the spread of Emerald Ash Borer (EAB) through a multi-departmental mitigation effort. In FY 2022-23, PKR will hire four positions for the Forestry EAB strike team to respond to Emerald Ash Borer deterioration effects and plant trees in city parks. In FY 2022-23, PBW will hire seven positions and focus on tree inventory and EAB treatments to slow the spread of EAB and develop a tree planting plan for citywide right-of-way and parkways. (PKR and PBW)

STATUS The EAB response plan has been initiated. The PKR staff Arborist will continue special assignment assessing and mapping ash trees on park properties. As of July, the Arborist has surveyed about 400 parks and inventoried approximately 1,564 ash trees in the maintained portions of park properties. The Urban Biologist and City Forester positions continue working with the interdepartmental Forestry Technical Team. The Sr. Environmental Coordinator, was onboarded in May.

#### Comprehensive Environmental & Climate Action Plan (CECAP) Outreach



#### 8 Solar Energy Initiative



INITIATIVE Develop a comprehensive multimedia outreach. education, and engagement program to provide information on environmental stewardship and sustainability, energy efficiency, and other related topics in the CECAP. In

FY 2022-23, OEQS will implement effective community outreach in all areas of the City, including creative, media buys, banners, and other material to support greater community outreach and engagement efforts. (OEQS)

STATUS The advertising campaigns continued in August and September switching to Litter Abatement and WholeHomeDallas focus. ΑII divisions within OEQS interact with aspects of the CECAP Plan. Creative development and resulting materials and websites were completed for greenjobskills.com, and wholehomedallas.com.

INITIATIVE Invest \$1.0 million in FY 2022-23 for a solar energy initiative, to install solar panels, energy efficient lighting, retrofit controls, and weatherization at City facilities; and invest \$500,000 for solar battery pack at a city facility. (BSD)

STATUS RFP solicitation was published on January 18, 2023 for a \$500,000 solar panel PV and \$500,000 battery energy storage systems. The contract has been finalized and was approved by City Council on May 24. The contractor was issued a Notice to Proceed on June 12. Estimated project completion is August 31, 2024. BSD has also completed weatherization activities at all of the current eight resiliency locations.

### **ENVIRONMENT & SUSTAINABILITY**

#### 9 Brownfield Program



INITIATIVE Further environmental justice efforts by setting aside \$1.5 million for educational programs and/or community-led solutions for environmental remediation projects as well as seed money for grants to build a brownfield program. In FY 2022-23, OEQS will hire two positions that will manage the program and develop a comprehensive Brownfields Program focused on community-informed solutions and potential Environmental Protection Agency (EPA) grants for environmental remediation projects to address brownfields throughout the city. (OEQS)

STATUS: OEQS established a Brownfield program and hired two positions to manage the program. The program continues to engage with community groups to properly assess revitalization needs. The Brownfields Advisory Committee will begin meeting in FY23-24. The program is partnering with GroundworkUSA to advance EPA recommended community outreach practices and develop a GIS based Brownfields inventory map. The program is also exploring pilot projects to utilize the City's Environmental Justice Funds. An RFP is in process to find underwriting services to support the \$1,000,000 Revolving Loan Fund Grant. The anticipated start date for RLF and Assessment grants implementation is November 2023.

# Comprehensive Environmental and Climate Action Plan (CECAP)



INITIATIVE Continue advancement of various components of the CECAP including the neighborhood air quality program. In FY 2022-23, OEQS will complete the data platform and data qualification procedures to begin testing air quality in designated neighborhoods. (OEQS)

STATUS As of August, 16 additional non-regulatory monitors have been received and eight are in the process of being calibrated and compared to the standard federal reference monitors to ensure accurate data prior to deployment at locations throughout the city. Calibration was completed in September. Deployment of 11 monitors will begin when collocation is complete with eight set up for implementation.

Data platform is now public and displaying data on five monitors in the field.

#### 11 Environmental Justice (EJ)



INITIATIVE With an emphasis on effectively addressing environmental justice, and the focus on using data to drive related policy, OEQS will hire one new Environmental Coordinator to develop, evaluate, and track environmental justice metrics for the department, and coordinate city-wide efforts association with EJ priorities, goals, and actions. The new position will work with other city departments to develop a Dallas-based EJ screening tool and help with the development of training to better ensure City staff integrate environmental justice into city work. (OEQS)

<u>STATUS</u> The Environmental Justice Coordinator position was filled on September 18. OEQS will train the new Coordinator on the Environmental Justice Mapping Tool and other related efforts.

# GOVERNMENT PERFORMANCE & FINANCIAL MANAGEMENT

### 12 Equipment and Fleet



INITIATIVE Achieve a state of good repair in five years for all City fleet vehicles, including sanitation trucks, fire apparatus, police cruisers, and heavy equipment vehicles used by Public Works and Dallas Water Utilities by investing \$72.6 million for the purchase of replacement and additional fleet and equipment. (EFM, DFR, DPD, SDM, DWU, and SAN)

STATUS DFR approved the specifications for all the Engines, Trucks, and Ambulances that will be purchased with the FY 2022-23 funds. One Engine was ordered through general fund monies (approved budget amendment) and seven (7) Engines, two (2) Trucks, eleven (11) Ambulances, and three (3) Wildland Type VI vehicles have been ordered from the remaining funding allocation. DFR was awarded a grant from the North Central Council of Governments that acquired three blocker vehicles to protect residents, first responders, and emergency fleet units during freeway responses. EFM has ordered 652 units using department funds totaling \$76 million. Departments include CCS (33 units), CTS (5), CTJ (1), AVI (11), BSD (3), DFD (24), DPD (286), DWU (82), EFM(13), LIB (1) OEM (2), PBW (55), IPS (9), PKR (26), SAN (95), SEC (2), TRN (3), DSV (1).

### HOUSING & HOMELESSNESS SOLUTIONS

#### 13 Addressing Homelessness



INITIATIVE Contribute \$25 million to leverage an additional \$47 million in public and private investment for an overall \$72 million program. The program employs housing navigation services, landlord incentives, rental subsidies, move-in kits, and case management to reduce and prevent homelessness, in partnership with Dallas County, the Dallas Housing Authority, the Metro Dallas Homeless Alliance, and other cities in Dallas County. The program began in FY 2021-22 and will be implemented over three years (FY 2021-22 - FY 2023-24). It is anticipated that over 2,700 individuals will be housed by the end of 2023. The third year (FY 2023-24) of the program will be focused solely on providing rental assistance and case management to those individuals housed in FY 2021-22 and FY 2022-23. (OHS)

STATUS The Dallas Rapid Rehousing Initiative has housed 2,561 individuals since the onset in October 2021 through August 2023. Of those individuals housed, 40 percent are from households consisting of adults with children and 60 percent are adults only. OHS is partnering with Housing Forward to launch the encampment decommissioning effort offering individuals in established encampments housing solutions.

#### 15 Healthy Community Collaborative (HCC) Program



INITIATIVE Invest \$1.5 million [including \$523,000 of new funding to provide services to persons who are homeless and have a mental illness or who might also have co-occurring substance use or primary health care issues. In FY 2022-23, HCC anticipates serving 750 clients. (OHS)

STATUS From October 2022 to August 2023, the three organizations contracted by OHS have provided services for 951 clients have provided services for 951 clients, exceeding the goal of 750 clients.

#### 14 Homeless Action Response Team (HART)



INITIATIVE Launch a cross-departmental Homeless Action Response Team (HART) to deliver immediate interventions to expedite the improvement of unsafe encampments in need of immediate resolution, and address issues concerning panhandling. In FY 2022-23, implement a collaborative approach and hire seven positions in the Office of Homeless Solution, one position in the Office of Integrated Public Safety Solutions, seven positions in Public Works, four positions in Park and Recreation, two positions in Dallas Animal Services. four positions in Court and Detention Services, and eight positions in Code Compliance Services. (OHS, IPS, PBW, PKR, DAS, CTS, and CCS)

STATUS The two HART teams are established in two new off-site office locations and officially began work on December 12, 2022. From December 2022 to August 2023, the HART teams have responded to 370 service requests (SR's), with 77 percent of SR's responses occurring within 24-48 hours and 338 of them resolved within 10 days, visited 328 locations, cleaned up or closed 52 sites, and removed 1,025,000 lbs. of debris. PKR continues to work on filling four positions while the Marshal's office is currently conducting interviews for new Deputy Marshals and has hired one new Deputy who is currently in the six-month training program. CCS continues to work on filling remaining HART positions. DAS is currently using existing vehicles while working with EFM to purchase vehicles for HART. Similarly, CCS continues to wait on heavy equipment and is working jointly with the Nuisance Abatement Heavy Clean Teams to cover the program's needs on an asneeded basis.

### **PUBLIC SAFETY**

#### 16 Police Response Times

0

<u>INITIATIVE</u> Improve response times to high priority calls by hiring 250 police officers in FY 2022-23 and implement retention incentive program targeted at reducing the attrition rate of experienced officers. (DPD)

STATUS A new Academy class started in August with 23 recruits and the September Academy class is projected to have 33 recruits or more. Year to date, DPD has hired 148 officers with a revised goal of hiring 181 or more by the end of FY 2022-23. DPD initiated a retention incentive to qualified staff in the amount of \$40,000 for an additional two years of service. As of August, DPD has retained 70 officers through this program.

#### 17 Innovative Equipment and Technology



INITIATIVE Invest in the tools and technology to deliver effective and innovative public safety solutions within the Dallas Police Department. In FY 2022-23, DPD will integrate Automatic License Plate Reader (ALPR) technology into dash cameras installed in marked squad cars, replace over 4,000 portable and mobile radios, convert the public safety records management system to a web-based RMS system, and upgrade tasers to newer Taser 7 model. (DPD)

STATUS DPD has integrated the ALPR Technology into dash cameras installed in marked squad cars. The mobile radio replacement project is complete with 3,033 radios being issued to officers and 886 radios inventoried at the Quartermaster for future issuance. Evaluations of a combined web-based RMS and CAD system are currently under review. Taser 10 is currently being reviewed as a potential upgrade option.

#### **18** Single Function Paramedic Program



19 Inspection Life Safety Education Night Detail Team



INITIATIVE Expand the Single Function Paramedic Program to increase recruiting flexibility, provide a more diverse workforce, improve response times, and increase operational efficiency. In FY 2022-23, DFR will invest \$3.2 million to begin conversion of five existing peak demand units into units staffed by certified uniformed paramedics whose sole focus will be to staff ambulances at peak hours of call volumes. (DFR)

STATUS The Single Function Paramedic Program has filled all the supervisor and administrative positions. The program currently has 17 paramedics in the field and five in the hiring process with a projected start date of November 18. The program is on target with improving operational workload and efficiency during peak hours of call volumes.

INITIATIVE Effective safety begins with prevention and compliance with safety standards. In FY 2022-23, DFR will launch the ILSE Night Detail Team (sworn personnel) to educate, monitor, and inspect venues in the City's entertainment zones during their peak hours of operation. (DFR)

STATUS The Night Detail / Entertainment Districts Team has accomplished the following: 2,542 Code activities (Inspections, complaints, Entertainment District education, etc.), 149 operators/managers educated on life safety issues (Crowd management, life safety systems, egress, etc.), 26 citations issued, and \$274.689 in fees collected.

DFR has reviewed what worked, what didn't, how to improve service delivery, and has established team goals for the new fiscal year. The team attended 24-Hour Dallas meetings multiple times throughout the year and has established a proactive alliance and working relationship with business owners/operators in the Entertainment Districts. Compliance has increased and staffing is available for annual inspections at times that are less intrusive for businesses.

#### 20 City Facility Security Assessment



INITIATIVE In FY 2022-23, initiate \$2.9 million [of \$6.4 million allocated] of high-priority improvements identified through the City Facility Security Assessment including perimeter access control, security camera systems, radio systems, officer shelter space, vehicles access control, panic notification, lighting, weapons screening, security operating center upgrades, security staffing, and intrusion detection. (CTS)

STATUS CTS has initiated over 103 projects and has completed 32 of them. 66 of these projects are in the installation/construction phase. The projects completed include park lighting surveillance systems, access controls, window treatments, radios, and garage doors. Year to date, \$2.1 million of ARPA funding has been expensed.

## QUALITY OF LIFE, ARTS, & CULTURE

#### 21 Proactive Team ("Pro Team")

V

#### 22 Multi-Family Violence Crime Reduction Plan



INITIATIVE Proactively identify and abate illegal dumping sites before residents submit a service request by expanding the number of proactive teams from two to four teams assigned to each quadrant of the city. In FY 2022-23, CCS will hire sixteen positions, and develop a metric to track the effectiveness of the team. (CCS)

STATUS Hiring is in progress for the additional two proactive illegal dumping abatement teams. Out of the budgeted 16 positions, CCS has hired all but six. The Pro Teams are currently fulfilling the weekly expectation of 30 illegal dumping site abatements per week. Full deployment is scheduled for FY 2023-24 due to procurement of heavy equipment.

INITIATIVE In FY 2022-23, add twelve [10 added as budget amendment] Code Compliance officers focused on the multi-family violent crime reduction plan in partnership with the Dallas Police Department and Integrated Public Safety Solutions. (CCS, and IPS)

<u>STATUS</u> All 12 Code Compliance Officers have been hired and onboarded as of February. The teams are up and running as anticipated.

#### 23 Expanding Library Access



24 Historic Resource Survey



INITIATIVE Provide Library access to invaluable resources, programs, and services. In FY 2022-23, LIB will hire 55 personnel and expand Library hours from five days per week to six days per week at 15 locations, expanding children's services, workforce development, SMART summer participation, and adult learning programs at those locations. (LIB)

<u>STATUS</u> The Library successfully filled all additional positions added in FY 2022-23 to expand hours at 15 locations. The extended hours began January 17.

INITIATIVE Invest \$1.0 million over the next two years to support a Historic Resource Survey and a strategic plan, which will identify historic resources, help determine what resources need to be preserved, and assist in guiding and developing local ordinances and planning efforts for preservation. In FY 2022-23, OHP will invest \$500,000 to start implementation of the survey and strategic plan. (OHP)

STATUS OHP received a grant for \$50,000 of matching grant funding for the Historic Resources Survey to increase available funding to \$550,000. In April, OHP and the consultant kicked off the steering committee and public engagement process and then finalized planning the public engagement phase in May. Policy research and coordination of public engagement process was initiated in June. OHP staff reviewed existing ordinances and best practices around historic preservation and began working on draft implementation plan. The department has selected a vendor for consultant services and anticipates bringing the contract for City Council approval.

### TRANSPORTATION & INFRASTRUCTURE

#### 25 Sidewalk Master Plan



#### 26 Bridge Maintenance

28 Traffic Signals



INITIATIVE Continue improving pedestrian mobility by reconstructing and repairing sidewalks in the Sidewalk Master Plan. In FY 2022-23, PBW will spend \$5.0 million in bond funds (certificate of obligation bonds), \$1.0 million in Community Development Block Grant (CDBG) funds, and \$0.3 million from the General Fund to complete 17 sidewalk projects, which equates to approximately 14.25 miles of sidewalk improvements. (PBW)

STATUS As of August, PBW has spent \$762,467 of its General Fund appropriations to complete 11 sidewalk projects and 9.16 lane miles of sidewalk improvements to date. PBW is on track to complete the remaining 5.09 miles of sidewalk improvements by the end of September.

INITIATIVE Implement an Annual Bridge Maintenance Program to address over 600 bridges and culverts inspected by the Texas Department of Transportation on a bi-annual basis. In FY 2022-23, PBW will spend \$3.4 million to maintain 20 bridges and set aside existing funding of \$1.0 million for emergency repairs. (PBW)

STATUS Construction on bridge maintenance began in January. As of August, PBW spent \$3.4 million and completed maintenance on 26 bridges. PBW spent \$335,512 on emergency repairs for the State Highway 356 Bridge and \$584,550 on emergency repairs to Ron Kirk Pedestrian Bridge.

#### 27 Vision Zero Action Plan



INITIATIVE Devote \$14 million over three years to leverage over \$50 million in matching federal funds to replace 100 traffic signals as part of our Vision Zero Action Plan. This initiative was started in FY 2021-22 and implemented in three phases. In FY 2022-23, TRN will spend \$2.1 million to design 44 traffic signals to leverage federal and county funds. (TRN)

emphasizing a system focused on life-saving improvements, and infrastructure solutions that reduce the risk of serious incidents. In FY 2022-23, TRN will hire an Engineer and focus on low-cost improvements that include safety evaluations for streets prone to high rates of injury, road safety improvements, and a citywide speed limit evaluation. (TRN)

INITIATIVE Invest funding in Dallas's mobility infrastructure.

<u>STATUS</u> The Engineer started with the Planning division in December and has been working on low-cost improvements for safety evaluations, road safety, and city-wide speed limit evaluation.

STATUS The project to replace traffic lights will be a multi-year effort and requires the completion of a design phase before the implementation phase. The design phase will be completed in FY 2023-24 then TRN will proceed with the implementation phase which is expected to also be completed in FY 2025-26.

#### 29 Crosswalks



<u>INITIATIVE</u> This initiative began in FY 2021-22 and will be implemented over two fiscal years. In FY 2022-23, TRN will spend \$2.5 million (of \$5.0 million allocated) to restripe 320 lane miles and paint 864 crosswalks. (TRN)

STATUS TRN completed 61.38 longline miles and 178 crosswalks in August. TRN has completed the FY 2022-23 goal of painting 864 crosswalks by year end. TRN is on track to complete restriping of 320 miles by year end and contracted \$2.5 million with the vendor.

### TRANSPORTATION & INFRASTRUCTURE

#### 30 School Zone Flashing Beacons







INITIATIVE Replace 1,000 outdated school zone flashing beacons with state-of-the-art technology to protect students as they walk to school This initiative began in FY 2021-22 and will be implemented in three phases. In FY 2022-23 spend \$2.5 million to procure equipment and complete installation for 500 school zone flashing beacons. (TRN)

STATUS As of August, 180 flashing beacons have been installed. The manufacturer is scheduled to resume shipment of new equipment in September.

INITIATIVE Extend and improve the bike lane network throughout the city with an increased annual investment to \$2.5 million to design and/or implement approximately 10 lane miles of bicycle facilities per year. (TRN)

STATUS The project to improve the bike lane network is a multiyear effort. TRN has prioritized the completion of FY 2021-22 projects and City Council approval of the bike plan update before moving on to the FY 2022-23 bike lane initiatives.

### WORKFORCE, EDUCATION, & EQUITY

#### **32** Mentor Protégé Program



#### 33 Equity Education Through Engagement



<u>INITIATIVE</u> Establish a mentor protégé program to support equity and capacity building of small and emerging businesses. (SBC)

STATUS SBC established the Mentor Protégé Program and hosted the first networking event on May 10th with 45 participants. Additionally, SBC has executed two of three contracts: 1) the Cen-Tex contract in the amount of \$225,000 and 2) the Greater Dallas Hispanic Chamber of Commerce contract in the amount of \$250,000 and 3) Dallas Black Chamber of Commerce in the amount of \$250,000.

<u>INITIATIVE</u> Hire a new Public Engagement Coordinator to effectively communicate the City's equity initiatives, programs, services and events through public awareness, outreach, engagement, and transparency. (OEI).

<u>STATUS</u> OEI is working with Human Resources to hire a qualified candidate. The position was reposted and interviews are scheduled to take place in September.

#### 34 Accessibility



35 Bridging the Digital Divide



INITIATIVE Advance the City's compliance with the Americans with Disabilities Act by continuing to complete building assessments, review departmental policies, and provide employee training. In FY 2022-23, OEI will complete approximately 20 assessments. (OEI)

STATUS OEI has completed building assessments, review and collection of department programs, and debriefing of department staff with selected directors on ADA compliance. The final report of assessments to provide responses and additional documents for director review is expected in September with a final sign-off anticipated in October. Web content for ADA training courses and planning will resume when City websites are updated for ADA compliance. The ADA security training material remains 90 percent complete with deployment anticipated for FY 2023-24.

INITIATIVE Expand efforts to bridge the digital divide by allocating \$2.0 million for Digital Navigators to make internet access to individual households affordable, install reliable computer hardware, and enhance digital literacy skills and training. (CMO)

STATUS The launch of the Digital Navigators Program will advance the recommendations identified in the City's Broadband and Digital Equity Strategic Plan. The plan identifies specific ways the City can bridge the digital divide through infrastructure investments, public-private partnerships, and programming. Since launching in February, the Digital Navigators Program has provided internet access, affordable and reliable computer hardware, and digital literacy skills to 782 households.

### **MULTI-YEAR INITIATIVES**

While most initiatives can be completed in a single fiscal year, several FY 2018-19, FY 2019-20, and FY 2020-21 initiatives required additional time because of the scope and term of the project, as well as delays due to COVID-19. We will continue to report the status of these seven initiatives below, using the initiative numbers from the prior reports for reference.



#### FY 2018-19





INITIATIVE Devote \$100,000 to conduct a historic resource survey with private partners. (OHP)

STATUS OHP staff and external consultant presented the final report to the Landmark Commission on May 2, 2022 and to the City Plan Commission on June 2, 2022. The final presentation to City Council has been delayed and OHP is working with the contracted organization on completing the presentation during FY 2023-24.

#### FY 2021-22

#### 1 Economic Development Entity

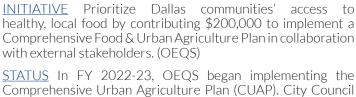


INITIATIVE Launch the economic development entity called for in the Economic Development Policy with \$7 million over three years to pay formation costs and hire staff to begin the entity's business and real estate development work, after which with external stakeholders. (OEQS) it will be self-sustaining. In FY 2021-22, ECO will spend \$2.0 million to launch operations, hire a new Economic Development

(FY 2023-24). (ECO) STATUS City Council approved creation of the Economic Development Corporation (EDC) on January 12, 2022, and the certificate of formation was filed with the State of Texas in February. The City Council approved the initial Board of Directors to the EDC on August 24, 2022. In January 2023, the EDC board prioritized the following for the upcoming year: hire a search firm to hire an EDC Director, hire an EDC director, and developing a strategic plan and funding plan (including budget). The board selected Korn Ferry as the recommended CEO search firm. The EDC board held two meetings in August. The board approved securing Directors & Officers and General Liability insurance, elected officers for the upcoming year, and received an update on the CEO search.

Corporation Director, develop a 3-year work plan, and develop

an operational budget for Year 2 (FY 2022-23) and Year 3



6 Comprehensive Food & Urban Agriculture Plan

Comprehensive Urban Agriculture Plan (CUAP). City Council adopted the CUAP on March 8. External stakeholders involved included: 56 one-on-one stakeholder interviews, 745 public survey participants, and 3,500 impressions on the Comprehensive Urban Agriculture Draft Plan. OEQS and internal stakeholders completed CUAP action S1.A1 [change ordinance SEC. 42A-22], which increased access to farmers markets in residential neighborhoods. Staff hosted eight public volunteer events to support Dallas urban growers, four educational workshops, and hosted the first Joppa Juneteenth Festival in celebration of black food sovereignty which welcomed more than 600 residents. Staff partnered with CityLab (DISD) to pilot an agricultural education & internship program with DISD high school students. Staff also created an Urban Agriculture and Community Health Explorer GIS Web App. For FY 2023-24, OEQS will continue implementation of the CUAP. Examples of FY 2023-24 CUAP implementation include exploring grants and funding opportunities, provide training for the GIS web map, and establishing a process for making City owned lots available for UA projects.

### **MULTI-YEAR INITIATIVES**

### 8 Water Distribution System

0

#### 13 Affordability Housing Units



INITIATIVE Enhance monitoring for lead and copper in the water distribution system and develop a plan to educate and support customers in regulatory-driven programs for lead and copper monitoring within schools, childcare centers, and public spaces. In FY 2021-22, DWU will hire two FTEs and spend approximately \$75,000 to develop an outreach plan and procedures to sample both schools and day care operations; develop a data management and reporting procedure to comply with the new regulations; and begin initial sampling in the second quarter of 2022 with a goal of 50 sites sampled by September 30, 2022. (DWU)

STATUS The Water Quality Group has dedicated two FTEs for the purpose of supporting the new Lead and Copper Rule Revisions (LCRR). These two positions are developing a Service Line Inventory that will aid in identifying lead services in need of replacement. The official sampling per TCEQ requirements can begin after the lines are inventoried, which will be after October 2024. Water Quality is also developing a Lead and Copper Sampling Program for Schools and Childcare facilities and contacting these facilities to offer educational material and opportunities for free testing of lead and copper ahead of the October 2024 compliance start date of the LCRR. Currently, there are 401 Public and Charter Schools, 93 Private Schools and 458 Childcare and Daycare centers.; 275 Public Schools, 81 Private Schools, 238 Childcare Centers and 28 Homecare Centers have been completed. The Water Quality group continues to offer free lead sampling when requested by any customer.

INITIATIVE Incentivize developers to build affordable housing by subsidizing \$10 million worth of water and sewer infrastructure required for up to 250 new affordable single-family and 1,000 multifamily units over the life of the program (based on the mix of projects and the amount of funding requested). The program will be implemented from FY 2022-23 through FY 2023-24 with new units projected in years 2 and 3 due to construction timelines. (HOU)

STATUS Housing is implementing new funding along with other measures through the existing Notice of Funding Availability (NOFA). On January 12, 2022, City Council approved the first project utilizing these funds, providing \$1.8 million to be used for water infrastructure related to the development of 125 for-sale single family homes. On August 24, 2022, City Council approved authorizing \$4.1 million in ARPA funds be allocated to Cypress Creek at Montfort, a mixed-income multifamily development in District 11.

#### 14 Preservation of Affordable Housing



<u>INITIATIVE</u> Devote \$11.3 million for the preservation of affordable housing and investment in water and sewer infrastructure in qualified census tracts. In FY 2021-22, HOU will spend \$2 million for neighborhood infrastructure and \$2 million to preserve 20 housing units. (HOU)

STATUS In December 2021, City Council approved \$11.25 million in ARPA for home repairs and infrastructure improvements within specific qualified neighborhoods in Dallas. To date, \$1.7 million has been spent or encumbered for 13 homes under construction and five homes completed. By summer 2024, \$4.5 million will be encumbered for infrastructure improvements including water, wastewater, and sewer utilities.

#### 19 Non-Emergency Enforcement



INITIATIVE Alleviate Police Department call volume by transferring non-emergency calls such as handicapped/fire lane parking enforcement and street blockage clearance from DPD to the Department of Transportation. (DPD, and TRN)

STATUS Parking violations services have been fully transferred from DPD to TRN. Road blockage calls during the hours of 6am-4pm daily, have been transferred from DPD to TRN for all calls that do not need DPD to be present. All eligible parking calls have been transferred from DPD to TRN. Due to legal requirements, handicap and fire lane calls have to remain in DPD and DFD.

### **MULTI-YEAR INITIATIVES**

### Wi-Fi at Park Facilities

V

INITIATIVE Install Wi-Fi at 63 park facilities. (PKR)

<u>STATUS</u> The cabling installation of the 14 high priority sites was completed in December 2022. PKR is waiting for the vendor's master agreement extension, then cabling and port installation can continue. Remaining 49 Wi-Fi sites have received Access Point equipment.

#### 32 Bike Lanes



<u>INITIATIVE</u> Extend and improve our bike lane network throughout the City with an annual investment of \$2 million to design and/or implement approximately 18 lane miles of bicycle facilities per year. (TRN)

STATUS As of August, 9.0 lane miles are under study or design is complete. 5.9 lane miles are being installed or installation is complete, for a total of 14.9 miles. TRN will be hiring a contractor to do striping once the procurement process is complete.

#### 35 Water/Wastewater Service



INITIATIVE Accelerate the extension of water and sewer services to all 47 occupied and unserved areas of the City (DWU). In FY 2021-22, DWU will award approximately \$9.5 million for the design of 211,219 feet and construction of 9,960 feet of new pipelines in Mesquite Heights, Killough Blvd & Wasco Lane, and Gooch Street areas. (DWU)

STATUS Engineering work for the remaining occupied and unserved areas began in February 2022 and includes the design of approximately 211,219 feet of new pipelines to the remaining unserved areas. Upon completion of design, these projects will be packaged and awarded for construction beginning in FY 2022-23. Construction in the University Hills area is under construction through Fall 2023; PIDs 6502, 6503, 6504, and 6672 have an estimated completion date of September 2023. In addition, approximately 11,146 feet of new pipelines to four unserved locations that were designed inhouse was awarded on November 9, 2022, and work started in March 2023. Thirteen unserved areas were awarded for construction on June 28, including approximately 34,346 feet of water and wastewater mains. Ten additional sites representing approximately 24,955 feet of water and wastewater mains are planned for construction award in Fall 2023. In FY 2022-23, completed designs for 27 project locations designated by the Unserved Areas Program. Of these 27 locations, 4 project sites have completed construction while 13 have been awarded for construction with a start date of September. The remaining 10 completed designs will be advertised in September for construction.

#### 29 Traffic Signals



<u>INITIATIVE</u> Devote \$14 million over three years to leverage over \$50 million in matching federal funds to replace 100 traffic signals as part of our Vision Zero strategy. In FY 2021-22 spend \$3.5m to design 46 traffic signals to leverage federal and county funds. (Revised) (TRN)

<u>STATUS</u> City Council has approved funding to design 46 traffic signals to leverage federal and county funds. The design phase will be completed in FY 2023-24. After the design phase is completed then traffic signals can be replaced. The replacement will be completed in FY 2025-26.

#### 34 Accessibility



<u>INITIATIVE</u> Implement software system to track identified American Disabilities Act (ADA) compliance issues and barrier removal costs. (OEI)

STATUS OEI, ITS, and the proposed ADA software vendor have confirmed the ADA tracking program is compatible with the City's systems and meets security requirements. A demonstration of the software and testing of a comparative ADA tracking program have been completed. The project remains in the purchasing and procurement phase and subject to timelines of the acquisition team as they have encountered issues with the contracted agreement process used by Texas Parks & Wildlife (TPW). Meetings with staff and vendor in August provided other avenues for interlocal agreements (ILAs) with other Texas government agencies. Vendor to provide executed and current contracts with other agencies for staff review. Next meeting planned for September.

### PROCESS IMPROVEMENT



The Process Improvement Team seeks to build a culture of continuous improvement throughout the City of Dallas, partnering with departments to leverage data and research-based best practices for transformative operational success today while laying with foundation for future innovation.

The Process Improvement Team applies the DMAIC problem solving approach to dig into process issues and deliver quantifiable, sustainable results. DMAIC is a five-phase method:

- Define Define the problem
- Measure Quantify the problem
- Analyze Identify the cause of the problem
- Improve Solve the root cause, develop structured improvements, and verify improvement
- Control Maintain the gains and pursue perfection

The Process Improvement Team has focused on building awareness among departments, creating an organization-wide framework for process improvement, and establishing a cross-functional knowledge base for greater inter-departmental coordination. The following table summarizes current Process Improvement projects for FY 2022-23 which will be reported as Complete, On Track, Delayed, Cancelled, or Pre-Kickoff. The DMAIC phase may be referenced in the status update. The Improve phase is often the most challenging to implement because it involves eliminating the root cause and implementing improvements. This phase often extends the project timeline.

The Baseline for Key Performance Indicators is the starting point of metric to engage success for completing projects. Additional projects will be added to the list throughout the course of the fiscal year.

## PROCESS IMPROVEMENT





**Project Status** 

Delayed



1

1 Cancelled



	Measure	Status	Timeline	Key Performance Indicators			
#				Measure (Target)	Baseline	Current	
1	SFD Building Permit Process Decrease building permits issuance lead time for single-family residential developments (DEV)	0	Feb 2022 - TBD	Permit Application Internal Process- ing Time (12 days)	29 days	7 days	
			<b>Status Update:</b> Action items from the Rolling Action Items List have been completed or close to completed. Performance has been consistently at or below target for several months, with improvements sustained. Project is ready to close.				
2	DPD Workload Optimization Assess current operational demands to identify process improvement opportunities for workload management (DPD)		Jan 2022 – TBD	% Accurately Reported Hours (95)	TBD	TBD	
		•	<b>Status Update:</b> The dashboard has been launched and under review. The response protocol is being developed as part of the control plan for leadership.				
3			Jan 2022 - May 2023	Assessment completion (100%)	0%	100%	
	DFR Workload Optimization Assess current operational demands to identify process improvement opportunities for workload management (DFR)	0	Status Update: Improvements to leave scheduling process have been implemented and operational data has been collected and analyzed. The controls that DFR implemented in Telestaff to manage Emergency Response Bureau work schedules are currently adequate for minimizing overtime. BMS will continue to support DFR by conducting annual reviews of work scheduling controls to identify further improvement opportunities. Additionally, DFR will continue to monitor the staffing and overtime data monthly to understand and minimize differences between overtime expenditures and overtime forecast model.				
4	Contract Review and Execution Decrease contract review and execution lead time in order to minimize costs to the City and improve quality of procurement services from vendors. (OPS)	0	June 2022 - March 2022	Average number of contract development days (90 days)	190	N/A	
			<b>Status Update:</b> The remaining stages of this project are now managed by the Office of Procurement Services (OPS).				

# PROCESS IMPROVEMENT

	Measure	Status	Timeline	Key Performance Indicators		
#				Measure (Target)	Baseline	Current
5	Risk Review & Certificate of Insurances Decrease the number of days and rework to process Risk Reviews and Certificates of Insurance (ORM)	•	Aug 2022 - March 2023	Days and time to process Risk Re- views and Certifi- cates of Insurance, Reduce amount of backlog	RR=1.45 days 23 minutes COI=2 days 22 minutes	TBD
			<b>Status Update:</b> The software used for Risk Review information is being customized to better serve ongoing improvements. Executive leadership has identified in excess of 30 OFI's related to customer service and processing. Enhancements are currently being implemented.			
6	"Lew Sterrett Officer Turnaround Process" Decrease the amount it takes to write arrest reports	•	Dec 2022 - June 2023	Streamline ar- rest reporting to minimize cycle time while maintaining effectiveness and accuracy.	228 minutes/ arrest	TBD
			Status Update: Established three highest volume arrest types accounting for more than 50 percent of the arrests made are: Warrants Only (1,774), Assault Family Violence (1,460), DWI (697) and corresponding baseline data. Average arrest takes 144 minutes to complete and 228 minutes when accounting multiple officers involved in an average arrest. There have been 15 improvement opportunities transferred to DPD for evaluation and implementation and three of the largest opportunities include custom reports for the high-volume arrest types.			
7	Water/Wastewater Permit Process Reduce cycle time of Water/ Wastewater Permit Application Process to decrease overall building permit lead time (DEV/DWU)		Nov 2021 - March 2022	Permit Application Cycle Time (1 day)	45 days	1 day
		0	<b>Status Update:</b> Training documents were completed and tested in April and the executive review was held June 13.			
8	DWU/DEV/DFR Map water/wastewater permitting process, from start to finish including installation of items. Cross training to provide understanding of entire process for stakeholders		April 2023- Nov 2023	Reduce Errors, Breakdown Silos, Improving Communication	N/A	N/A
		V	Status Update: Over 40 OFI's have been identified. The team is creating a presentation for Dallas Builders Association to review and provide feedback, then presenting to executives for consideration and approval of enhancements. Customer presentation scheduled for October 17.			

#	Measure	Status	Timeline	Key Performance Indicators		
				Measure (Target)	Baseline	Current
	COD/DPD/Parkland/Dallas County Sheriff's Department/ Toyota Reduce the amount of time DPD officers spend processing prisoners at Lew Sterrett		July 2023 - January 2024	Cycle Time/ Arrest	228 minutes/ arrest	TBD
9			<b>Status Update:</b> This project was relaunched in July, originally coupled with the "Lew Sterrett Officer Turn Around Process" project. Site visits were completed in July with all participants. Process Maps from DPD, Parkland, and Dallas County Sherriff's Office perspectives were created in August. In early September, data will be collected to aid in finalizing scope of the project.			

