DALLAS ANIMAL SERVICES

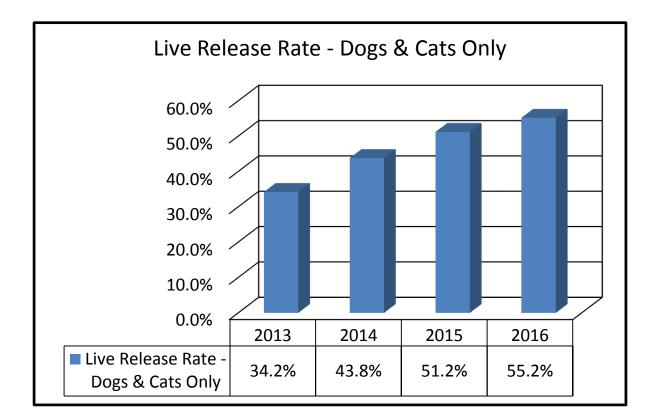
July 2016 Shelter Statistics





Live Release Rates

July 2013, 2014, 2015, 2016 Comparison

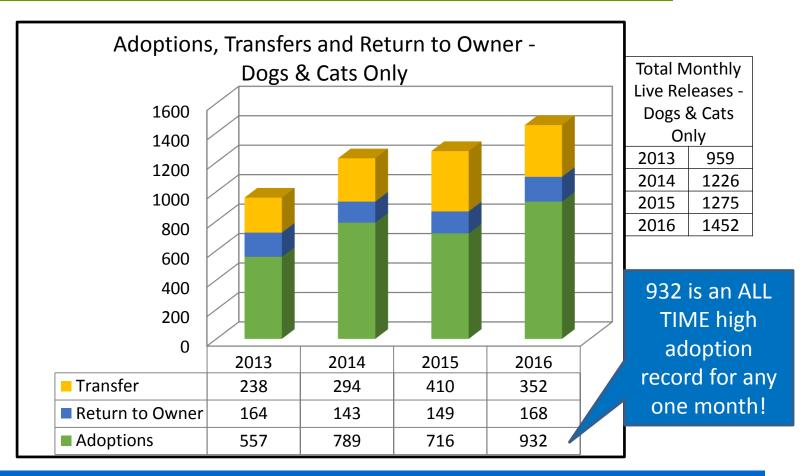


Live Release Rate for Dogs & Cats is up from 20.3% in July 2011 to 55.2% in July 2016

* 55.2% Live Release Rate is calculated by dividing total live outcomes (adoptions, outgoing transfers, return to owner/guardian) by total outcomes less unhealthy, owner requested euthanasia. Source: Dallas Animal Services. All statistical totals have an acceptable variance of .5% due to database variances in intake and outcome dispositions of the shelter population.

Adoptions, Transfers & Return to Owner

July 2013, 2014, 2015, and 2016 Comparison

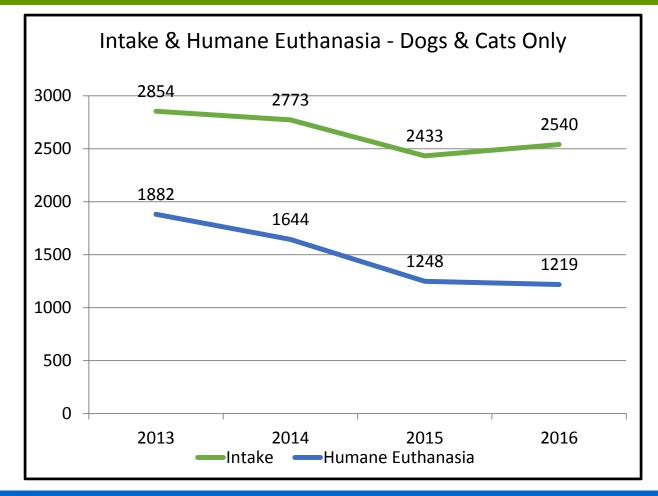


1,452 Total Live Releases of Dogs & Cats for July 2016, up from 525 in July 2011

Adoptions, transfers and returns to owner are all part of calculating live release rates. Innovative shelter programs and community engagement have continued to positively impact our live release rate. Source: City of Dallas Animal Services. All statistical totals have an acceptable variance of .5% due to database variances in intake and outcome dispositions of the shelter population.

Intake & Euthanasia

July 2013, 2014, 2015, and 2016 Comparison

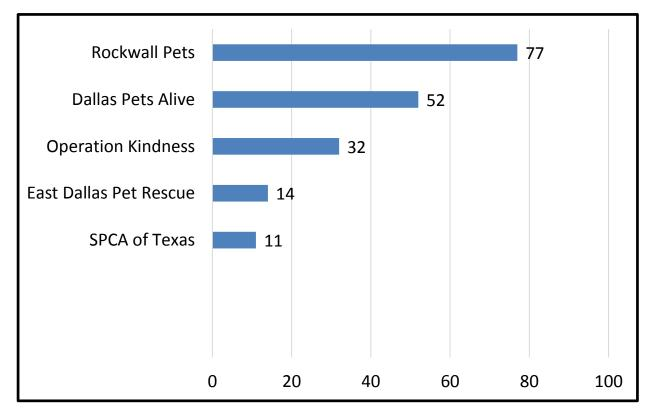


A new record July low for humane euthanasia of dogs and cats at 1,219, down from 2,056 in July 2011

Source: City of Dallas Animal Services. All statistical totals have an acceptable variance of .5% due to database variances in intake and outcome dispositions of the shelter population.

Transfer Partners

July 2016 Top Five Transfer Partners



Spay Neuter Network Community Cat Program - 59

Our Transfer Partners play a vital role in saving more lives.

Source: City of Dallas Animal Services. All statistical totals have an acceptable variance of .5% due to database variances in intake and outcome dispositions of the shelter population.

OUR COMMUNITY By The Numbers

82

The average number of animals we took in daily during July.

47,738

The number of people we served during July.

342.5

The number of square miles our officers are responsible for.

602,092

The estimated number of owned dogs and cats in our community.

4,137 The number of calls for service we answered in July.

26,407 The number of dogs and cats we took in last year.

1,281,047

The number of people in our community.



Sources: city-data.com, Dallas CVB, AVMA, and City of Dallas Animal Services. All statistical totals have an acceptable variance of .5% due to database variances in intake and outcome dispositions of the shelter population.