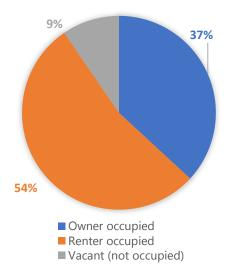


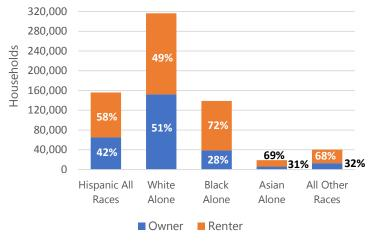
Housing




Housing Occupancy

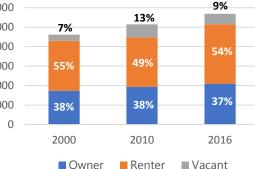


Housing Occupancy by Race/Ethnicity

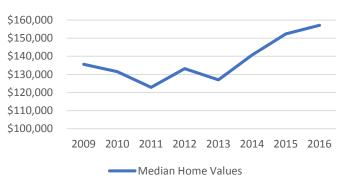


Housing Occupancy Trend

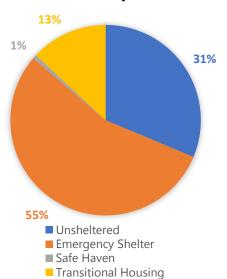




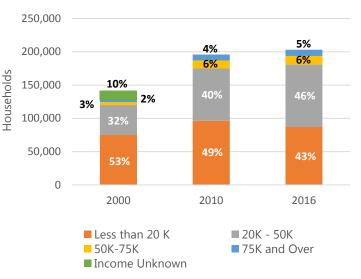
Median Home Values



Homeless Population



Cost-burdened Household Income Trend



Source: US Census Bureau ACS 1-year 2016 Note: Cost-burdened means if 30% or more of monthly gross income is dedicated to housing. Percentages may not add up to 100% due to rounding.