

City of Dallas

Five-Year Infrastructure Management Program (IMP) Update FY 2021-2025

Transportation and Infrastructure Committee Briefing May 17, 2021

Robert M. Perez, Ph.D., Director Ali Hatefi, P.E., Assistant Director Jennifer Nicewander, P.E., Sr. Program Manager Department of Public Works City of Dallas

Five-Year IMP Presentation Overview



- Five-Year IMP Background
- Streets and Degradation
- Sidewalks and Sidewalk Master Plan
- Unimproved Alley Program
- Bridge Maintenance
- Next Steps
- Discussion/Questions










 The City's Five-Year IMP was created in FY 2019 to establish a rolling five-year forecast of infrastructure maintenance projects (outside of bond programs) for:

- Streets
- Alleys
- Sidewalks
- Bridges

City of Dallas

Five-Year Infrastructure Management Program (IMP)

FY 2021 - FY 2025







City of Dallas PCI Ranges					
Rating	Ranking	PCI Range			
Α	Excellent	100-85			
В	Good	70-84.9			
С	Fair	55-69.9			
D	Poor	40-54.9			
Е	Failed	0-39.9			

- Each street segment in the City of Dallas has a Pavement Condition Index (PCI) Rating of "0-100."
- A street with a PCI of "100" would be a brand new street and a street with a "0" PCI would be a completely failed street.





- The FY 2019 establishment of the IMP included analysis on the conditions of the City's street network to include:
 - \$269.4M average annual budget to maintain zero degradation (currently modeled at \$347.0M).
 - \$2.3B need to resurface and reconstruct all streets in "D" and "E" conditions.
 - During 2019 briefing, City Council asked,
 "How do we catch up?"









- Since FY 2019, Public Works:
 - Has developed a long-range plan to address street deterioration,
 - Procured a state-of-the-art pavement modeling software and Pavement Management Consultant to determine the accuracy and sensitivity of the pavement performance data and future budgetary needs,
 - Is currently in the Implementation Phase of the new and enhanced Paving Model.





- Recalculations of PCI based upon:
 - As a "best practice," Public Works reviewed all Pavement Management business practices with consultant,
 - Review of practices identified opportunities to refine the PCI calculation,
 - Including updating of PCI ratings based upon completion of projects (previously only done with annual street assessments).





- Previous PCI calculations were determined as follows:
 - Data collection vendor computes ASTM based PCI,
 - Crack Scope weighting tends to increase PCI.

Sensor Data Availability	Weighting Factor			
Sensor Data Availability	Distress	Crack	Roughness	Total
Distress	100	0	0	100
Distress + Crack Scope	60	40	0	100
Distress + IRI	50	0	50	100
Distress + Crack Scope + IRI	35	25	40	100

- Industry Standard PCI calculation is as follows:
 - Uses ASTM PCI directly since provides the most accurate account of pavement condition
 - No Crack Scope modifying the resulting score

Carran Data Assailabilita	Weighting Factor			
Sensor Data Availability	Distress	Roughness	Total	
ASTM PCI	100	0	100	
ASTM PCI + Roughness Index	50	50	100	





- Preliminary Results of New Pavement Model:
 - Overall PCI) ratings decreased approximately 4 points;
 New citywide PCI Avg. = 59.4,
 - Budget needed to maintain or increase PCI levels was significantly reduced,
 - Current budget results in a -0.2 PCI annual change over next ten years,
 - Annual average budget needed to maintain current conditions: \$100M,
 - Annual average budget needed to improve street conditions: \$150M.





- Main differences in pavement degradation costs:
 - Recalculated PCI's included in new, enhanced decision tree models (now 18 decision trees versus 3 previously).
 - New decision trees include varying costs for in-house vs. contractual prices.
 - New PCI models allow for resurfacing of streets previously shown as needing reconstruction.







- The FY 2021 IMP includes 1,024 street projects and a budget of \$62.1M (1,180 projects and a total budget of \$111.7M with bond dollars).
- Public Works is approximately 40% completed with its annual program; highest amount of work is completed in drier, warmer summer months.
- New In-House Onyx Pavement Preservation
 Program set to start in June 2021 (programmed to complete 114 lane miles and save \$600K in FY 2021).





Sidewalks and Sidewalk Master Plan

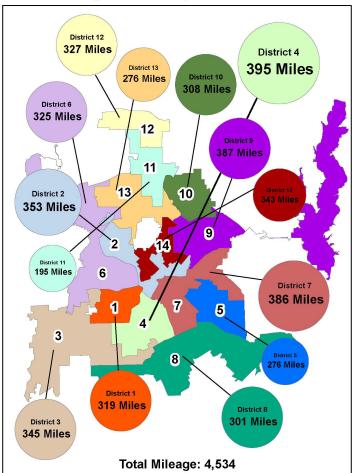


Sidewalks and Sidewalk Masterplan

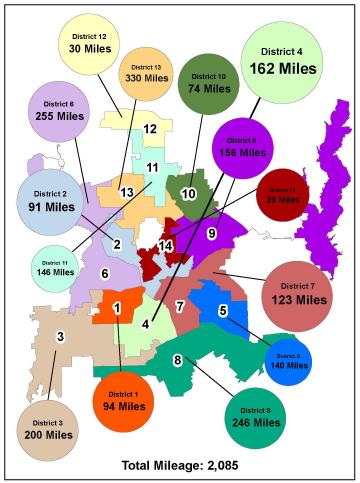


- The Public Works team is on track to complete the Sidewalk Master Plan in June 2021.
- Prioritized list of projects will be included in future versions of the IMP.

Existing Sidewalk by Council District



Missing Sidewalk by Council District





Sidewalks and Sidewalk Masterplan



Total System Value/Cost

- Existing sidewalks = 4,535 miles
- Cost of maintenance of existing sidewalks = \$976.5M
- Missing sidewalks = 2,086 miles
- Cost to install missing sidewalks = \$1.0B
- Total sidewalk capital and maintenance need = \$2.0B.



Sidewalks and Sidewalk Masterplan



- The FY 2021 IMP includes \$10.7M for sidewalk projects (The sidewalk program has a base budget of \$2.2M.)
- There are 36 identified projects (17 are complete) in the FY 2021 IMP.
- Additional projects will be added to the FY 2021 IMP upon completion of the Sidewalk Master Plan.






Unimproved Alley Program



Unimproved Alley Program

- The FY 2021 IMP includes \$1.6M for 108 unimproved alley segments making up over 11.4 alley miles.
- Unimproved Alley Program selection based on:
 - Sanitation alley routes,
 - Gravel alleys,
 - Alley conditions in B-D ranges,
 - No obstructions such as utility poles or gas meters.








Bridge Maintenance



Bridge Maintenance

- The FY 2021 IMP includes \$1M for the Bridge Maintenance Program.
 - Projects that have been funded through the Bridge Maintenance Program have included the Lawther Bridge and emergency repairs on the Belt Line Road Bridge at Goff Branch.
 - A consultant is currently working to prioritize FY 2022 projects and beyond.



Before and after pictures of columns on Belt Line Road Bridge







Next Steps



Next Steps



- Continue review and implementation of new paving models.
- Complete existing IMP Programs and report monthly status to TRNI Committee.
- Provide briefing to Council on June 2, 2021.





Discussion/Questions





City of Dallas

Five-Year Infrastructure Management Program (IMP) Update FY 2021-2025

Transportation and Infrastructure Committee Briefing May 17, 2021

Robert M. Perez, Ph.D., Director Ali Hatefi, P.E., Assistant Director Jennifer Nicewander, P.E., Sr. Program Manager Department of Public Works City of Dallas