#### **Session Name**

Online and Townhall Merged Sessions 10-26-2016 14-28

Date Created Active Participants

10/26/2016 2:28:01 PM 2086

Average Score Questions

0.00%

## **Results by Question**

#### 2. What should be the priority of the street and transportation proposition: (Multiple Choice)

**Percent** 

Just maintain street conditions verall street satisfactory conditions dewalks, signals and bike facilities

36.05% 58.14%

Totals

#### 3. The street and transportation proposition should concentrate on: (Multiple Choice)

Local/residential streets
Thoroughfares/arterials
Evenly split
Totals

Responses	
Percent	Count
28.84%	274
8.63%	82
62.53%	594
100%	950

Responses

5.81%

100%

Count

55

341

550

946

### 4. Please rank the top three priorities for the flood protection and drainage proposition: (Priority Ran

mes and businesses from flooding sion that threatens public property sion that threatens private property Build/repair bridges and culverts ave suffered repeated flood losses

Totals

Responses	
Percent	Weighted Count
33.85%	7359
21.10%	4587
18.03%	3921
20.93%	4550
6.10%	1326
100%	21743

#### 5. Please rank the top three priorities for the Park and Recreation proposition: (Priority Ranking)

uatics Master Plan Implementation
Irks, Kiest Park, White Rock Lake)
Linear Trails
aygrounds, pavilions, sports fields)
Iters: renovation/expansion or new
iks, green space and athletic fields

**Totals** 

Responses	
Percent	Weighted Count
8.32%	1875
24.81%	5589
12.01%	2706
27.26%	6142
16.90%	3807
10.71%	2412
100%	22531

## 6. How would you prioritize funding for Fair Park in the 2017 Bond Program? (Multiple Choice)

	Responses	
	Percent Count	
High	34.27%	318
Medium	37.39%	347
Low	28.34%	263
Totals	100%	928

## 7. How would you prioritize Library Facilities in the 2017 Bond Program? (Multiple Choice)

	Responses	
	Percent Count	
High	44.61%	414
Medium	33.84%	314
Low	21.55%	200
Totals	100%	928

### 8. How would you prioritize Cultural Facilities in the 2017 Bond Program? (Multiple Choice)

	Responses		
	Percent	Count	
High	26.19%	243	
Medium	36.96%	343	
Low	36.85%	342	
Totals	100%	928	

### 9. How would you prioritize Economic Development and Housing Projects in the 2017 Capital Bond F

	Responses	
	Percent	Count
High	38.51%	357
Medium	41.21%	382
Low	20.28%	188
Totals	100%	927

	Responses	
	Percent	Count
High	15.91%	147
dium	43.72%	404
Low	40.37%	373
otals	100%	924

Med То

## 11. How would you prioritize Public Safety Police Facilities in the 2017 Bond Program? (Multiple Cho

	Responses	
	Percent	Count
High	49.41%	459
Medium	35.20%	327
Low	15.39%	143
Totals	100%	929

12. How would you prioritize Public Safety Fire Facilities in the 2017 Bond Program? (Multiple Choice

Responses		
Percent	Count	

 High
 47.36%
 439

 Medium
 39.70%
 368

 Low
 12.94%
 120

 Totals
 100%
 927

### 13. Where do you want the focus to be in the 2017 Bond Program regarding City Facilities? (Multiple

ies or infrastructure (maintenance)
:t existing facilities or infrastructure
structure – where none exist today

Totals

Responses	
Percent	Count
48.69%	463
38.38%	365
12.93%	123
100%	951

## 14. Please rank your top five propositions by priority. (Priority Ranking)

Streets and Transportation od Protection and Storm Drainage
Park and Recreation

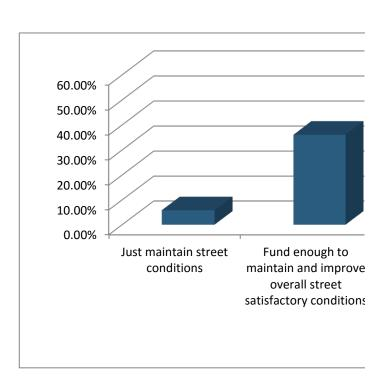
Responses	
Percent	Weighted Count
22.70%	8075
11.15%	3966
13.49%	4800

Fair Park	8.04%	2860
Library Facilities	9.36%	3329
Cultural Facilities	3.95%	1406
onomic Development and Housing	9.60%	3414
Court Facilities	2.55%	909
c Safety Facilities (Police and Fire)	13.43%	4780
Courts Building, Service Centers)	5.73%	2040
Totals	100%	35579

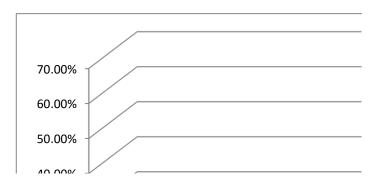
# **Total Participants**

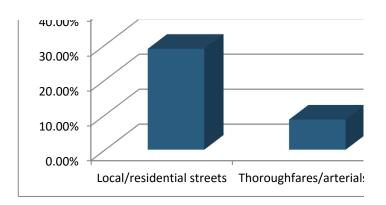
3985

7.2% 33.8% 59.0% 1354



27.5%9.5%62.9%1365

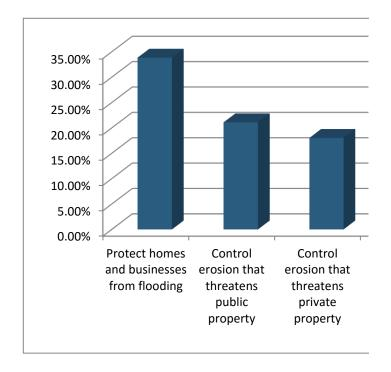




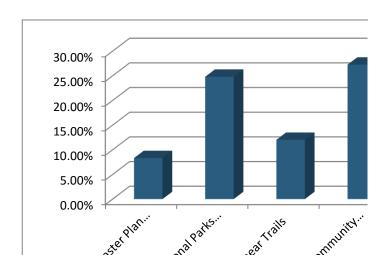
## king)

100%

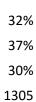
33% 21% 18% 21% 7% 30590

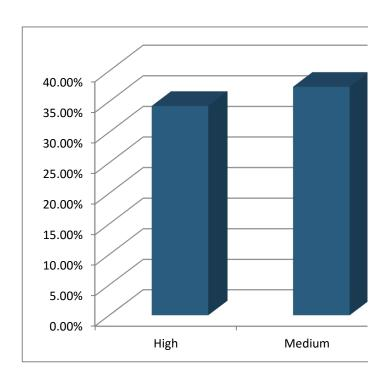


8% 23% 12% 27% 18% 11% 32739

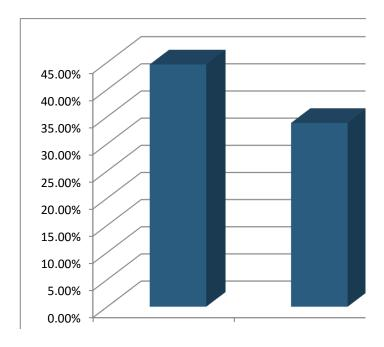






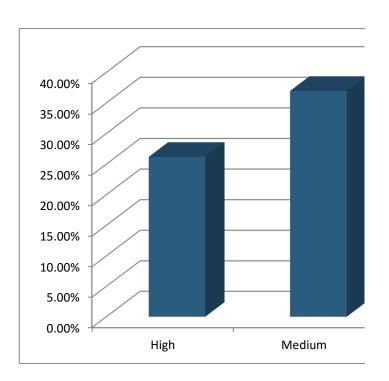


43% 35% 22% 1343



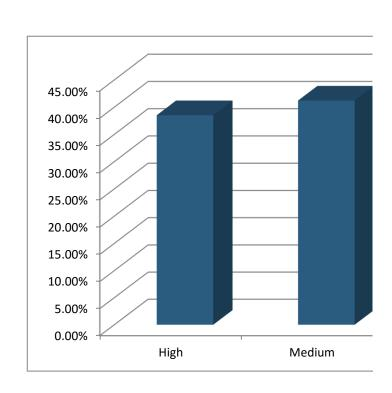
High Medium

25% 38% 37% 100% 1344

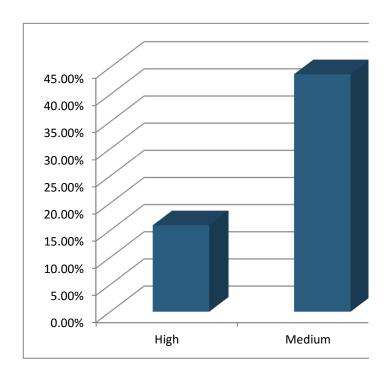


## Program? (Multiple Choice)

41% 36% 23% 1340

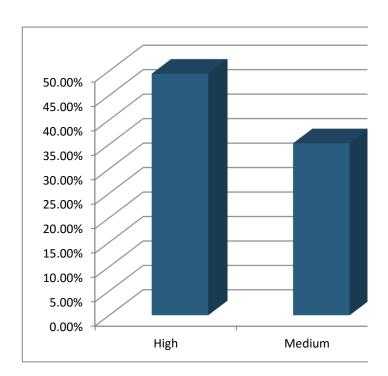


16% 43% 41% 1327



ice)

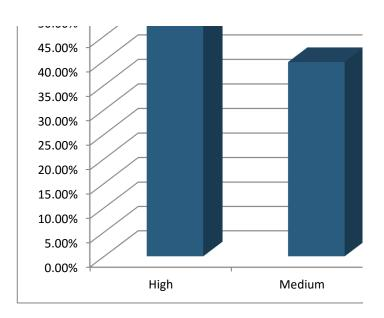
52% 33% 15% 1338



9)

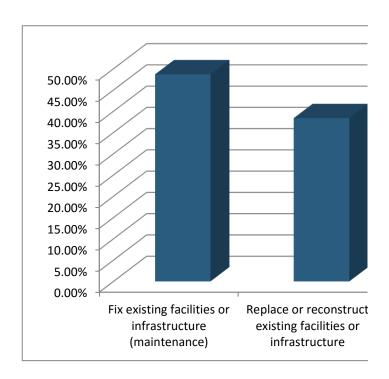




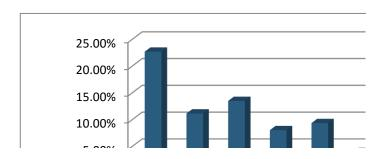


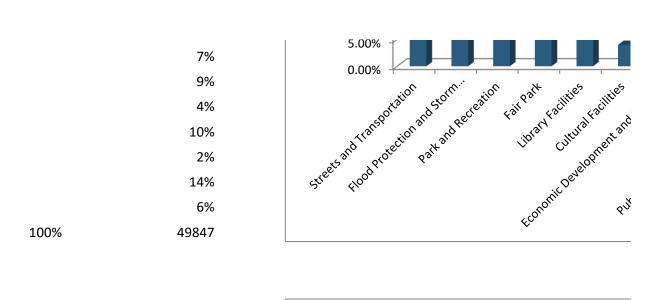
## **Choice - Multiple Response)**

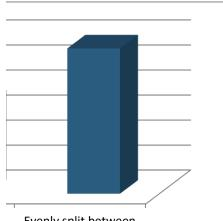
48% 38% 15% 1362



22% 11% 14%







Evenly split between
maintaining street
conditions and working
on all other types of
street projects such as
alleys, sidewalks, signals
and bike facilities

