## **Commercial Recycling-Update**

August 21st 2017

#### **Department of Sanitation Services**

# **City of Dallas**

#### Purpose

- The primary objective of this research is to track levels of participation and diversion among commercial businesses (including office buildings, apartments, and hotels), over time.
- The data will quantify the behavioral changes, as a result of outreach by the associations.
- The data will also provide an understanding of how recycling rates vary by:
  - Property Type
  - Property Size
  - Identify barriers to recycling



#### **Research Methodology**

 To increase survey participation, the survey was condensed and focused on recycling participation.





#### **Sources and Recruitment**

 Three associations prepared lists of potential respondents, notified members of the survey, and followed up with reminders, as needed.



 In addition, Sanitation Services sent weekly email reminders to each of the association's members.



#### **Response Rates**



2017: 891 potential respondents



2017: 114 potential respondents

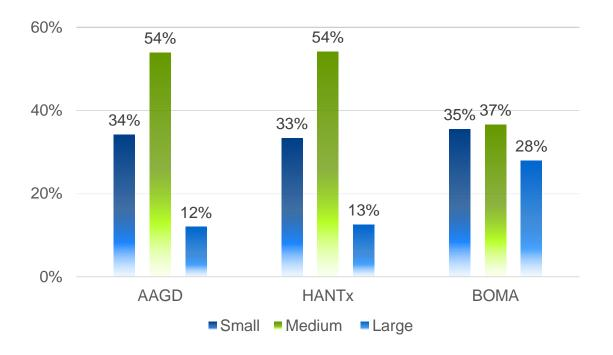


2017: 202 potential respondents

	Response Rate	Respondents			Response Rate	Respondents		Response Rate	Respondents
2014	24%	161	:	2014	14%	24	2014	21%	44
2015	27%	195	:	2015	27%	43	2015	23%	46
2016	22%	179	:	2016	19%	39	2016	41%	85
2017	19%	167	2	2017	42%	48	2017	46%	93



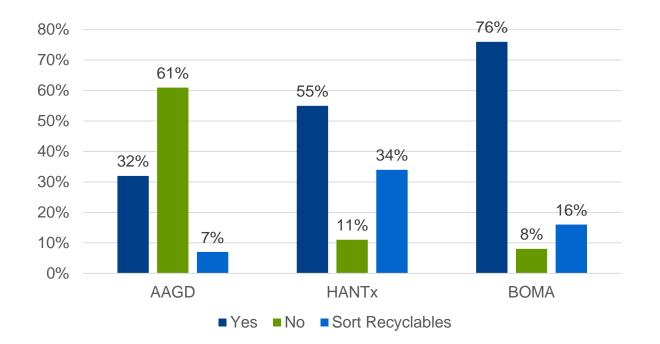
#### Percentage of Responses by Property Size



Small	(A) 0-199 units	(H) 0-150 rooms	(B) 0-249,999 sq ft
Medium	(A) 200-399 units	(H) 151-500 rooms	(B) 250,000-999,999 sq ft
Large	(A) over 400 units	(H) over 500 rooms	(B) 1,000,000 sq ft or more

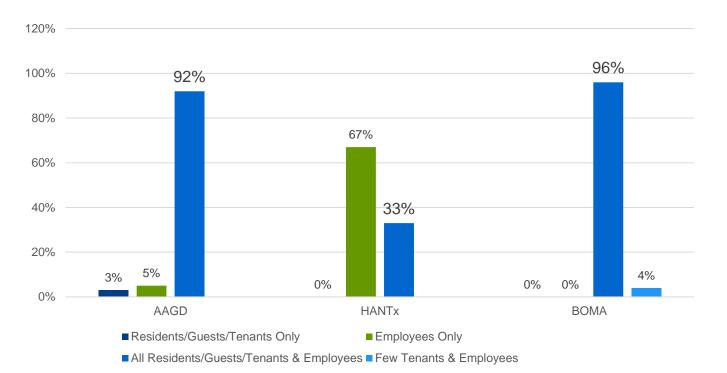


 Survey Question #1 – Does your property have a single-stream recycling program?



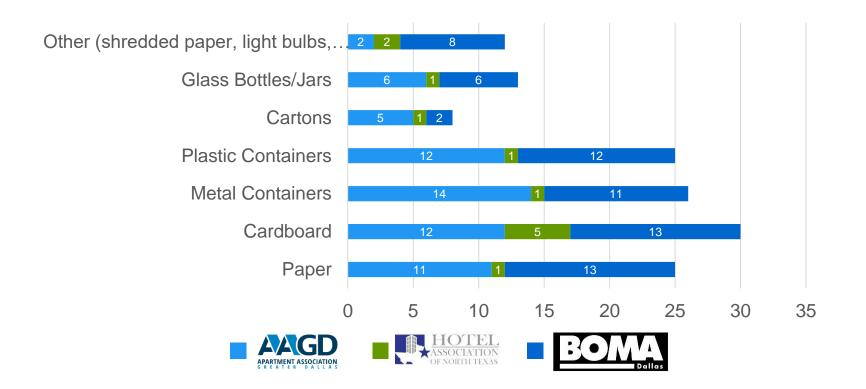


 Question #2 – Of the properties that recycle, who has access?



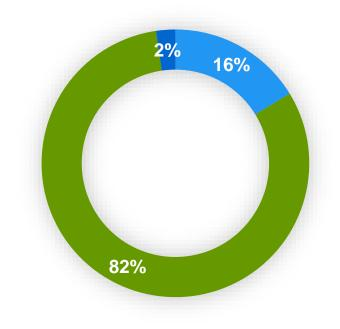


#### • Question #3 – If you sort, what do you recycle?





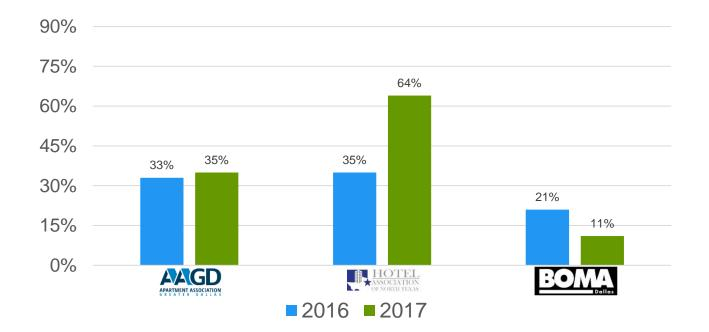
 Hotel Survey – Does your hotel have a food recovery program?



■ Yes ■ No ■ We will have a program in place in the next 6 months.



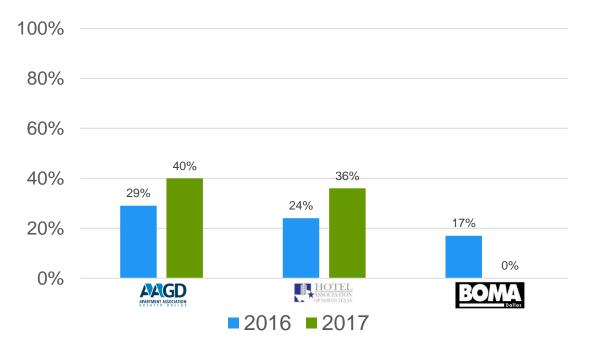
- Recycling Obstacles
  - Not Enough Space



Respondents could select more than one obstacle



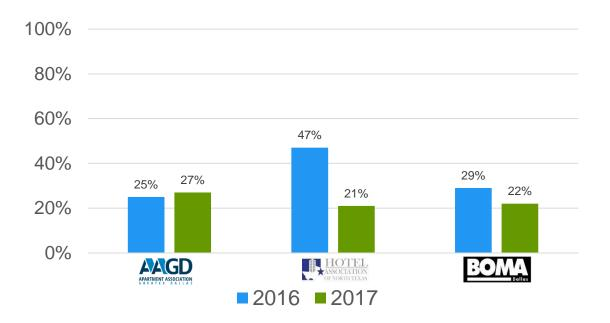
- Recycling Obstacles
  - Owners/Managers have not requested recycling



Respondents could select more than one obstacle



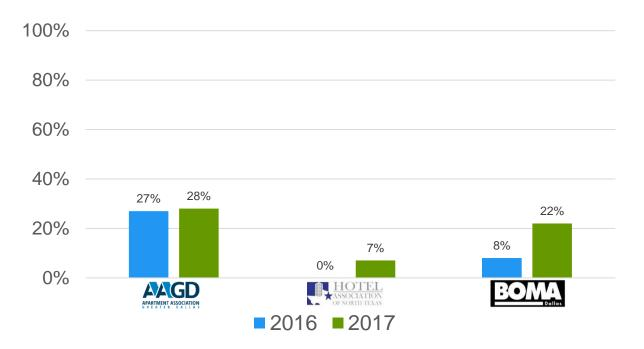
- Recycling Obstacles
  - Equipment/Education/Staff Training is expensive



Respondents could select more than one obstacle



- Recycling Obstacles
  - Residents/Guests/Tenants have not requested recycling



Respondents could select more than one obstacle



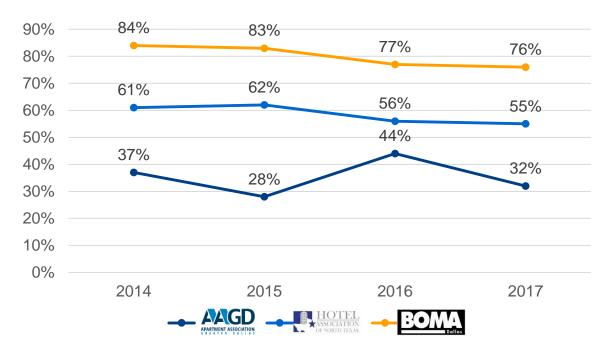
- Recycling Obstacles
  - Comments from "Other" category
    - "We conducted a test and residents did not follow procedures, the trash company removed the recycling."
    - "New property and have not started the service yet."
    - "I would love to try to start a recycling program."
    - 0% selected the "Other" Category



- "Haven't gotten around to implementing it."
- "A plan to do this will be implemented July (2017)."
- "Spacing Issue. The property will be coordinating with a recycling hauler to place large recycling bins on each floor instead of having a dumpster."



- Overview
  - Commercial properties providing single-stream recycling over a 4 year period.





- Overview
  - Trends in the survey data do not support an increase in single-stream recycling participation
  - Obstacles identified by participants include:
    - Not enough space
    - Management has not requested recycling
    - Equipment, education and staff training is too expensive
  - Recycling programs to consider:
    - How To Recycle seminars or webinars for property managers
    - Recycling site visits for small to mid-sized properties
    - Keeping businesses engaged with the Green Business Certification



#### **Questions/Comments**



## **Commercial Recycling-Update**

August 21st 2017

#### **Department of Sanitation Services**

# **City of Dallas**