FY 2018-19 Annual Budget: Economic & Neighborhood Vitality

City Council Briefing August 15, 2018

Raquel Favela,
Chief of Economic
Development &
Neighborhood Services

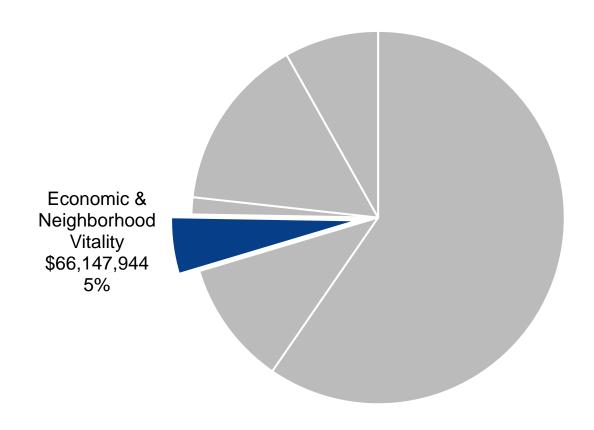


Overview

- FY 2018-19 Budget by Strategic Priority
- Strategic Priority Statement
- Strategic Priority Budget Overview
- FY 2018-19 Budget Highlights
- Dallas 365 Measures



FY 2018-19 Budget by Strategic Priority

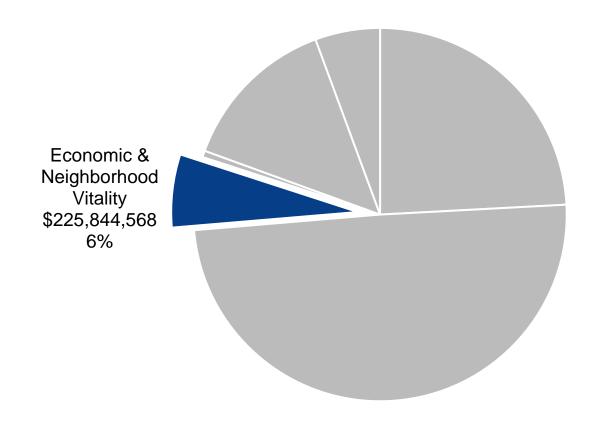




General Fund only



FY 2018-19 Budget by Strategic Priority







All Funds

Strategic Priority Statement

Strengthen and grow the business community while planning and strengthening the long-term vitality of Dallas neighborhoods by expanding housing options and creating job opportunities





Organizational Structure

Economic & Neighborhood Vitality

Bullington Truck Terminal & Thanksgiving Square (Building Services)

Housing & Neighborhood Revitalization

Office of Economic Development

Planning & Urban Design

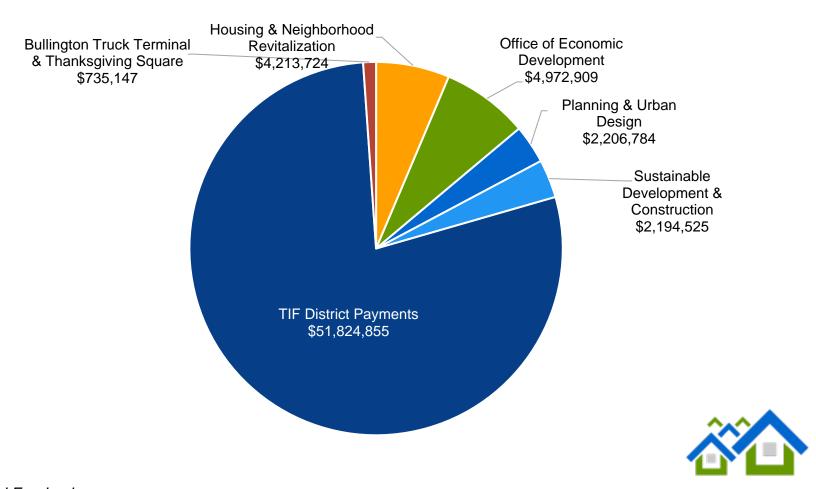
Tax Increment Financing (TIF)
District Payments

Sustainable Development & Construction





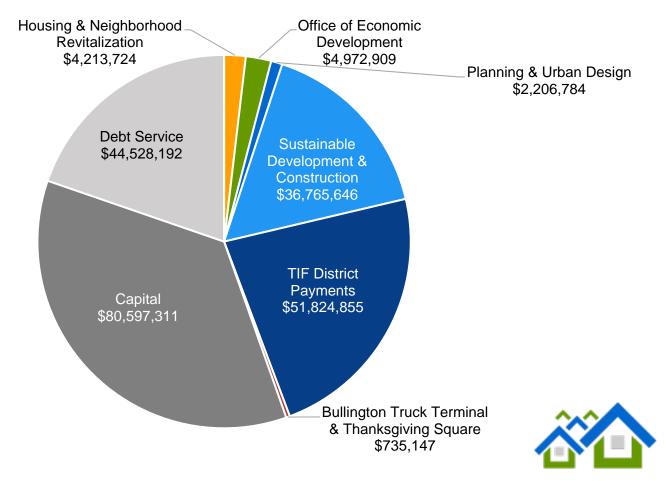
Strategic Priority Budget by Department



General Fund only



Strategic Priority Budget by Department



All Funds



FY 2018-19 Budget Highlights

- Reducing the property tax rate by 1.54¢, making FY 2018-19 the third consecutive year with a tax rate reduction
- Implementing the Comprehensive Housing Policy approved by City Council in May 2018 to create and preserve housing throughout the city
- Targeting \$1M to historically underserved areas at risk of displacement because of changing market conditions, as well as areas in need of intensive environmental enhancements, master planning, and formalized neighborhood organizations



FY 2018-19 Budget Highlights

- Offering an online one-stop shop for residents and businesses to submit construction plans to the City
- Devoting \$100K to conduct a historic resource survey with private partners.
- Developing a comprehensive economic development strategy



FY 2018-19 Dallas 365 Measures

| Department | Measure | Target |
|--|--|--------|
| Office of Economic Development | Number of jobs created or retained through written commitment* | 5,000 |
| Housing & Neighborhood Revitalization | Number of Dallas Homebuyer Assistance Program (DHAP) loans provided* | 81 |
| Housing & Neighborhood Revitalization | Total number of new housing units produced (sale and rental combined)* | 6,650 |
| Sustainable Development & Construction | Percentage of single-family permits reviewed in three days | 85% |
| Sustainable Development & Construction | Percentage of inspections performed same day as requested* | 98% |

^{*} Denotes new measure



FY 2018-19 Annual Budget: Economic & Neighborhood Vitality

City Council Briefing August 15, 2018

Raquel Favela,
Chief of Economic
Development &
Neighborhood Services



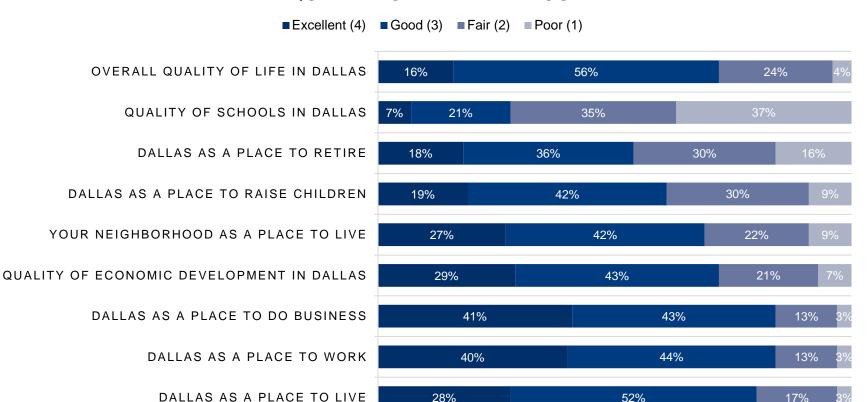
Appendix

- Community Survey Highlights
- Services by Strategic Priority
- FY 2017-18 Accomplishments



Community Survey Highlights

QUALITY OF LIFE RATINGS



Community Survey Highlights (cont.)

RATINGS OF ACCESS TO GOODS & SERVICES

■ Excellent (4) ■ Good (3) ■ Fair (2) ■ Poor (1)

ACCESS TO AFFORDABLE QUALITY HOUSING 7% 28% 36% ACCESS TO AFFORDABLE QUALITY CHILD CARE 7% 28% 38% 27% ACCESS TO AFFORDABLE QUALITY HEALTH CARE 36% 13% 31% ACCESS TO QUALITY EDUCATION 16% 37% 31% ACCESS TO LIVING WAGE JOBS 15% 40% 32%

24%

41%

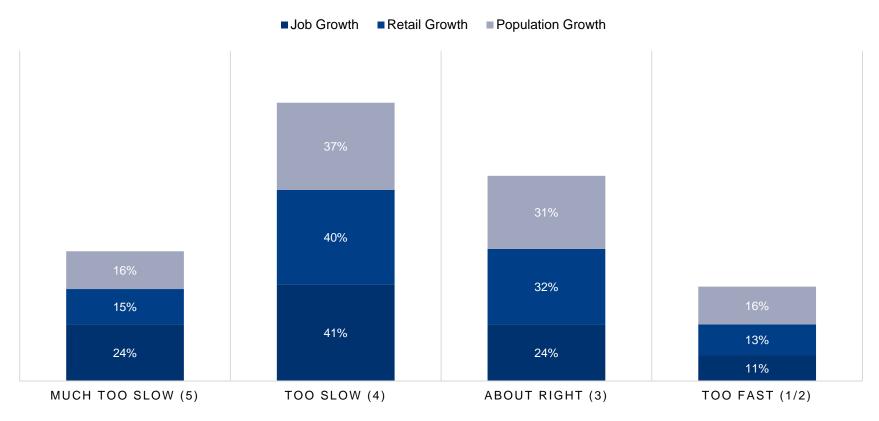


24%

ACCESS TO AFFORDABLE QUALITY FOOD

Community Survey Highlights (cont.)

RATINGS OF THE SPEED OF GROWTH IN DALLAS OVER THE PAST TWO YEARS



Services by Strategic Priority

| Department/Service | FY 2018-19 Total Proposed | FY 2018-19 General Fund Proposed |
|--|------------------------------|-------------------------------------|
| Housing and Neighborhood Revitalization | | |
| Housing Administration | \$2,215,226 | \$2,215,226 |
| New Development | \$492,943 | \$492,943 |
| Preservation of Existing Housing Stock | \$1,505,555 | \$1,505,555 |
| Office of Economic Development | | |
| Area Redevelopment | \$1,069,005 | \$1,069,005 |
| Business Development | \$1,261,069 | \$1,261,069 |
| Creative Industries | \$403,301 | \$403,301 |
| Targeted Development | \$2,239,534 | \$2,239,534 |
| Planning and Urban Design | | |
| Neighborhood Vitality | \$1,131,014 | \$1,131,014 |
| Planning and Design Studio | \$1,075,770 | \$1,075,770 |
| Sustainable Development and Construction | | |
| Authorized Hearings | \$390,174 | \$390,174 |
| Construction Plan Review and Permitting | \$15,751,711 | \$0 |
| Express Plan Review | \$1,399,319 | \$0 |



Services by Strategic Priority

| Department/Service | FY 2018-19 Total Proposed | FY 2018-19 General Fund Proposed |
|---|------------------------------|-------------------------------------|
| Field Inspections of Private Development Construction Sites | \$9,951,018 | \$0 |
| GIS Mapping for Private Development | \$980,480 | \$0 |
| Historic Preservation | \$988,546 | \$988,546 |
| Private Development Records and Archival Library | \$1,127,236 | \$0 |
| Private Development Survey | \$595,252 | \$0 |
| Real Estate and Relocation | \$815,805 | \$815,805 |
| Subdivision Plat Review | \$552,877 | \$0 |
| Zoning – Board of Adjustment | \$1,730,870 | \$0 |
| Non-Departmental | | |
| Tax Increment Financing District Payments | \$51,824,855 | \$51,824,855 |
| Building Services | | |
| Bullington Truck Terminal and Thanksgiving Square | \$735,147 | \$735,147 |
| Capital | | |
| Capital Improvement | \$80,597,311 | \$0 |
| Debt Service | | |
| Debt Service | \$44,528,192 | \$0 |
| Economic and Neighborhood Vitality Total | \$227,078,004 | \$66,147,944 |



FY 2017-18 Accomplishments

- Economic Development
 - Developed a new incentive application for underwriting Economic Development transactions
 - Secured local filming of Season 3 of USA Network's Queen of the South
 - Facilitated about 378 productions and 2,615 shooting days, resulting in more than \$120M in local production spending
 - Completed construction of public improvements on Chalk Hill Road, serving the expansion of Pinnacle Park, and Cedardale Road, serving the International Inland Port of Dallas



FY 2017-18 Accomplishments

- Facilitated City Council approval of many incentive agreements, including:
 - Redevelopment of Red Bird Mall
 - Nokia's new North American headquarters
 - Renovation of Hillcrest Village Shopping Center
 - Becknell Industrial and Vistaprint Manufacturing Texas new manufacturing facility, creating 625 jobs
 - WWF Operating Company new manufacturing operation, creating 50 jobs
- Dallas Development Fund was awarded its fourth allocation of the New Markets Tax Credit in the amount of \$55M
- Facilitated City Council approval of 21 grants totaling \$476,500 from the South Dallas/Fair Park Opportunity Fund



FY 2017-18 Accomplishments

- Housing and Neighborhood Revitalization
 - City Council adopted a Comprehensive Housing Policy to create and maintain available and affordable housing throughout Dallas
 - 88 homes were repaired and seven clients provided rental assistance through the High-Impact Landlord Initiative (HILI) program
- Together, HNR and ECO produced 582 units

