RECENTO

015 OCT 16 AH 11:39

CITY SECRELARY DALLAS, TEXAS MONDAY, OCTOBER 19, 2015 CITY HALL COUNCIL BRIEFING ROOM, 6ES 1500 MARILLA DALLAS, TEXAS 75201 1:00 P.M. – 2:30 P.M.

Chair, Councilmember Jennifer S. Gates Vice-Chair, Councilmember Philip T. Kingston Deputy Mayor Pro Tem Erik Wilson Councilmember Rickey D. Callahan Councilmember Scott Griggs Councilmember Lee M. Kleinman

Call to Order

1. Consideration of Minutes from the October 5, 2015 Budget, Finance and Audit Committee meeting

### BRIEFINGS

FYI

2. Health Benefits Update

Molly Carroll Director, Human Resources

 Janitorial and Event Set-up Services at the Kay Bailey Hutchison Convention Center Dallas

Ron King Director, Convention and Event Services

4. Quarterly Investment Report as of September 30, 2015

### UPCOMING AGENDA ITEMS

### October 28, 2015 City Council Meeting

A. Agenda Item #2: Authorize (1) the acceptance of a grant from the Federal Aviation Administration for the federal share of the eligible capital improvement project costs at Dallas Love Field through the Airport Improvement Program Grant for Hold Position Relocation (Grant No. 3-48-0062-49-2015, CFDA No. 20.106) in the amount of \$863,445; (2) acceptance of a grant from the Federal Aviation Administration through the Airport Improvement Program Grant for Airfield Pavement Analysis (Grant No. 3-47-0062-047-2014, CFDA No. 20.106) in the amount of \$833,157; and (3) execution of the grant agreements - Total not to exceed \$1,696,602 - Financing: Federal Aviation Administration Airport Improvement Program Grant Funds

- B. Agenda Item #3: Authorize a three-year service contract to provide pressure washing, scraping, and sweeping of City owned parking lots, sidewalks, vertical surfaces, service vehicles and equipment H and W Cleaning Systems, Inc. in the amount of \$1,399,917 and Fleet Clean Systems, Inc. in the amount of \$21,942, lowest responsible bidders of four Total not to exceed \$1,421,859 Financing: Current Funds (\$1,319,675), Aviation Current Funds (\$51,379), Convention and Event Services Current Funds (\$25,438) and Water Utilities Current Funds (\$25,367) (subject to annual appropriations)
- C. Agenda Item #5: Authorize the purchase of a 48-inch check valve Hugh M. Cunningham, Inc., lowest responsible bidder of four - Not to exceed \$122,500 - Financing: Water Utilities Capital Improvement Funds
- D. Agenda Item #7: Authorize a three-year master agreement for replacement belts for specialized Water Utilities' machinery - National Filter Media dba Filter Belts, lowest responsible bidder of three - Not to exceed \$326,580 - Financing: Water Utilities Current Funds
- E. Agenda Item #51: Authorize a three-year master agreement for saw blades Simba Industries in the amount of \$209,437, Desert Diamond Industries in the amount of \$194,796, Dunard Government Services, LLC in the amount of \$11,468, HD Supply Construction & Industrial White Cap in the amount of \$12,658 or \$11,896 (Tie Bid Line 8), Simba Industries (Alternate) in the amount of \$3,984 or \$3,222 (Tie Bid Line 8) and Root Brothers Manufacturing & Supply in the amount of \$2,773, lowest responsible bidders of seven Total not to exceed \$434,354 Financing: Current Funds (\$368,957), Aviation Current Funds (\$29,943), Water Utilities Current Funds (\$29,786) and Stormwater Drainage Management Current Funds (\$5,668)

Adjourn

Jernifer & States

Jennifer S. Gates, Chair Budget, Finance & Audit Committee

A closed executive session may be held if the discussion of any of the above agenda items concerns one of the following:

- Contemplated or pending litigation, or matters where legal advice is requested of the City Attorney. Section 551.071 of the Texas Open Meetings Act.
- The purchase, exchange, lease or value of real property, if the deliberation in an open meeting would have a detrimental effect on the position of the City in negotiations with a third person. Section 551.072 of the Texas Open Meetings Act.
- A contract for a prospective gift or donation to the City, if the deliberation in an open meeting would have a detrimental effect on the position of the City in negotiations with a third person. Section 551.073 of the Texas Open Meetings Act.
- Personnel matters involving the appointment, employment, evaluation, reassignment, duties, discipline or dismissal of a public officer or employee or to hear a complaint against an officer or employee. Section 551.074 of the Texas Open Meetings Act.
- The deployment, or specific occasions for implementation of security personnel or devices. Section 551.076 of the Texas Open Meetings Act.
- Deliberations regarding economic development negotiations. Section 551.087 of the Texas Open Meetings Act.

Meeting Record- DRAFT

| Meeting Date:   | October 5, 2015   | <b>Convened:</b> 1:08  | pm <u>Adjourned</u>  | <u>:</u> 2:20 pm   |  |  |  |  |
|---|---|--|--|--|--|--|--|--|
| Committee Members Present:  |   |  |  |  |  |  |  |  |
| Jennifer S. Gates, Chair<br>Philip T. Kingston, Vice-Chair  |   | Erik Wilson<br>Rickey D. Callahan  | Lee M. Kleinr<br>Scott Griggs  | nan  |  |  |  |  |
| Committee Members Absent:   |   | Other Council Members Present:   |  |  |  |  |  |  |
| N/A   |   | Casey Thomas, II   |  |  |  |  |  |  |
| Staff Present:  |   |  |  |  |  |  |  |  |
| Jeanne Chipperfield<br>Craig Kinton<br>Edward Scott<br>Nick Fehrenbach<br>Stephanie Cooper<br>Juanita Ortiz | d Mike Frosch<br>J.D. Travis<br>Tommy Tine<br>Davis Fisher<br>Zarin Gracey<br>Wally Waits | William Finch<br>Anna Holmes<br>Terry Lowery<br>Zachary Peoples<br>Ileana Fernandez<br>Corrine Steeger | Barbara McAnich<br>Errick Thompson<br>Harold Holland<br>Lynetta Kidd<br>Ron King<br>Shareese Davis | Filicia Hernandez<br>Zack Kuentz<br>Jack Ireland<br>Zaida Basora<br>Obeng Opoku-Acheampong |  |  |  |  |

#### Others Present:

N/A

#### AGENDA:

#### Call to Order

 <u>Consideration of the September 21, 2015 Minutes</u> Presenter(s): Information Only: \_\_\_\_\_\_ Action Taken/Committee Recommendation(s):

A motion was made to approve the September 21, 2015 minutes. Motion passed unanimously.

Motion made by: Erik Wilson

Motion seconded by: Lee M. Kleinman

#### 2. General Obligation Bond Sale

Presenter(s): Wallace Waits, Debt Manager, City Controller's Office Information Only: \_ Action Taken/Committee Recommendation(s):

Councilmember Kleinman requested information on the effect of the duration of the bonds on the entire portfolio of outstanding debt. A motion was made to authorize plans to proceed with bond sale and the payment of the expenses associated with the issuance of up to \$227 million General Obligation Refunding and Improvement Bonds, Series 2015 on the October 14<sup>th</sup> Council Agenda and Authorize the sale of up to \$227 million General Obligation Refunding and Improvement Bonds, Series 2015 on the October 14<sup>th</sup> Council Agenda and Authorize the sale of up to \$227 million General Obligation Refunding and Improvement Bonds, Series 2015 on the October 28<sup>th</sup> Council Agenda. Motion passed unanimously.

Motion made by: Erik Wilson

Motion seconded by: Philip T. Kingston

Meeting Record- DRAFT

#### 3. Business Inclusion and Development Program Overview

Presenter(s): Zarin Gracey, Assistant Director, Business Development and Procurement Services Information Only: \_\_\_\_\_\_ Action Taken/Committee Recommendation(s):

Councilmember Gates requested a legal briefing regarding the proposed motion. Councilmember Kingston made a motion to forward to the City Council as an agenda item for consideration of a renewed study. Motion passed unanimously.

Motion made by: Philip T. Kingston

Motion seconded by: Erik Wilson

FYI:

#### 4. August 2015 Financial Forecast Report

UPCOMING AGENDA ITEMS:

October 14, 2015 City Council Meeting

A. Draft Agenda Item: Authorize (1) a sixteen-month service contract to establish a master agreement for meter lease and maintenance for four Pitney Bowes postage machines in the amount of \$54,656; and (2) a sixteen-month master agreement for postage in the amount of \$2,944,934 - Pitney Bowes, Inc., sole source - Total not to exceed \$2,999,590 - Financing: Current Funds (subject to annual appropriations)

A motion was made to forward to the City Council with support for Wednesday, October 14, 2015. Motion passed unanimously.

Motion made by: Erik Wilson

Motion seconded by: Rickey D. Callahan

B. Draft Agenda Item: Authorize a three-year service contract for plumbing services at City facilities - A Star Heat & Air, Inc., lowest responsible bidder of three - Not to exceed \$829,617 - Financing: Current Funds (\$246,161), Water Utilities Current Funds (\$388,291), Sanitation Current Funds (\$91,716), Aviation Current Funds (\$43,260), Convention and Event Services Current Funds (\$42,100) and Stormwater Drainage Management Current Funds (\$18,089) (subject to annual appropriations)

A motion was made to forward to the City Council with support for Wednesday, October 14, 2015. Motion passed unanimously.

Motion made by: Erik Wilson

Motion seconded by: Rickey D. Callahan

C. Agenda Item #4: Draft Agenda Item: Authorize a three-year service contract for boat and motor repairs – Tommy's Mobile Boat & Motor Service, Inc. in the amount of \$208,154 and Triad Marine & Industrial Supply, Inc. in the amount of \$27,000, lowest responsible bidders of two – Total not to exceed \$235,154 – Financing: Current Funds (\$124,284), Water Utilities Current Funds (\$100,460) and Stormwater Drainage Management Current Funds (\$10,410) (subject to annual appropriations)

A motion was made to forward to the City Council with support for Wednesday, October 14, 2015. Motion passed unanimously.

Motion made by: Erik Wilson

Meeting Record- DRAFT

D. Draft Agenda Item: Authorize a five-year service contract for preventative maintenance, parts and repair for the central utility plant at Love Field airport – Trane U.S., Inc., most advantageous proposer of three - Not to exceed \$2,313,720 - Financing: Aviation Current Funds (subject to annual appropriations)

A motion was made to forward to the City Council with support for Wednesday, October 14, 2015. Motion passed unanimously.

Motion made by: Erik Wilson

Motion seconded by: Rickey D. Callahan

E. Draft Agenda Item: Authorize the purchase of a broadcast transmitter and related equipment for WRR radio station - Nautel Maine, Inc., lowest responsible bidder of two - Not to exceed \$178,936 - Financing: WRR Capital Construction Funds

A motion was made to forward to the City Council with support for Wednesday, October 14, 2015. Motion passed unanimously.

Motion made by: Erik Wilson

Motion seconded by: Rickey D. Callahan

 F. Draft Agenda Item: Authorize a three-year master agreement for reprographic printing - Thomas Reprographics dba Thomas Printworks, lowest responsible bidder of four - Not to exceed \$1,354,746
 Financing: Current Funds (\$1,305,670), Water Utilities Current Funds (\$25,907), Stormwater Drainage Management Current Funds (\$12,288) and Aviation Current Funds (\$10,882)

A motion was made to forward to the City Council with support for Wednesday, October 14, 2015. Motion passed unanimously.

Motion made by: Erik Wilson

Motion seconded by: Rickey D. Callahan

G. Draft Agenda Item: Authorize a three-year master agreement for lumber and building materials -Craddock Lumber Company in the amount of \$1,833,247, Big D Lumber Company in the amount of \$276,950 and Simba Industries in the amount of \$8,760, lowest responsible bidders of four - Total not to exceed \$2,118,957 - Financing: Current Funds (\$1,185,533), 2015-16 Community Development Block Grant Funds (\$392,752), Aviation Current Funds (\$181,423), Water Utilities Current Funds (\$169,738), Stormwater Drainage Management Current Funds (\$100,758), Convention and Event Services Current Funds (\$79,124) and Sanitation Current Funds (\$9,629)

A motion was made to forward to the City Council with support for Wednesday, October 14, 2015. Motion passed unanimously.

Motion made by: Erik Wilson

Motion seconded by: Rickey D. Callahan

Meeting Record- DRAFT

H. Draft Agenda Item: Authorize payment of annual membership fees and continuation of arrangements for providing specialized municipal-related services to Gartner, Inc. (IT Executives and Leaders) in the amount of \$121,089, North Central Texas Council of Governments in the amount of \$124,427, North Texas Commission in the amount of \$93,320, Oncor Cities Steering Committee in the amount of \$160,169, Texas Coalition of Cities For Utility Issues in the amount of \$51,243, Texas Municipal League in the amount of \$51,947, Water Environment Research Foundation in the amount of \$80,820, and Water Research Foundation in the amount of \$243,998 - Total not to exceed \$927,013 - Financing: Current Funds (\$602,195) and Water Utilities Current Funds (\$324,818)

A motion was made to forward to the City Council without a recommendation for Wednesday, October 14, 2015. Motion passed unanimously.

Motion made by: Philip T. Kingston

Motion seconded by: Rickey D. Callahan

I. Draft Agenda Item: Authorize Supplemental Agreement No. 1 to the contract with Campos Engineering, Inc. for additional engineering services for renovation of the east kitchen at the Kay Bailey Hutchison Convention Center Dallas located at 650 South Griffin Street - Not to exceed \$88,500, from \$49,950 to \$138,450 - Financing: 2009 Convention Center Revenue Bonds

A motion was made to forward to the City Council with support for Wednesday, October 14, 2015. Motion passed unanimously.

Motion made by: Erik Wilson

Motion seconded by: Rickey D. Callahan

Adjourn

Jennifer S. Gates, Chair Budget, Finance & Audit Committee

## Memorandum

DATE October 16, 2015

- <sup>TO</sup> Members of the Budget, Finance & Audit Committee: Jennifer S. Gates (Chair), Philip T. Kingston (Vice Chair), Erik Wilson, Rickey D. Callahan, Scott Griggs, Lee M. Kleinman
- SUBJECT Health Benefits Update

On October 19, 2015 the Budget, Finance and Audit Committee will be briefed on a Health Benefits Update. The briefing is attached for your review.

Please let me know if you need additional information.

Ins count

Molly Carroll Human Resources Director

#### Attachment

c: Honorable Mayor and Members of City Council A.C. Gonzalez, City Manager Warren M.S. Ernst, City Attorney Rosa A. Rios, City Secretary Craig D. Kinton, City Auditor Daniel F. Solis, Administrative Judge Ryan S. Evans, First Assistant City Manager Jill A. Jordan, P.E., Assistant City Manager Joey Zapata, Assistant City Manager Mark McDaniel, Assistant City Manager Eric D. Campbell, Assistant City Manager Jeanne Chipperfield, Chief Financial Officer Sana Syed, Public Information Officer Elsa Cantu, Assistant to the City Manager



## HEALTH BENEFITS UPDATE

E-GOV



Budget, Finance and Audit Committee October 19, 2015

## **TABLE OF CONTENTS**

- How Healthcare is Paid/Administered
- Dallas Health Plan Overview
  - Health Plan Costs/Participation
- Managing Trend
  - Cost Mitigation Strategies
  - Historical Healthcare Spending
- North Texas Coalition
- Next Steps

# HOW HEALTHCARE IS PAID/ADMINISTERED

## "FULLY INSURED" VERSUS "SELF INSURED"

- Employers provide healthcare coverage for employees by either being "Fully Insured" or "Self Insured"
- Dallas is Self-Insured

## **Fully Insured**

- Employer purchases an insurance
   plan from an insurance company
  - Can compare prices of insurance plans and buy the product that best fits their needs
- When a person on the insurance plan receives health care (doctor visit, medical procedure, etc.), <u>the</u> <u>claim is paid by the insurance</u> <u>company</u>

## Self Insured

- Employer sets aside money to pay for healthcare claims
- When a person on the health plan receives health care (doctor visit, medical procedure, etc.),
   <u>the claim is paid by the employer</u>
- Usually, the employer hires a "Plan Administrator" to manage the healthcare plan

## "FULLY INSURED" VERSUS "SELF INSURED"

- Large employers (1,000 or more covered lives) normally self-insure because:
  - It is less expensive
  - Employers can design the plan to best meet the needs of the employees
  - Pharmacy plans can be carved out to reduce costs
- The City of Dallas is self insured for active employee and non-Medicare eligible retiree healthcare
  - Revenues are collected from the City, the employees, and retirees via the payroll systems
  - Healthcare claims are paid from those revenues

## HEALTHCARE DELIVERY

## HEALTHCARE DELIVERY

- Most large employers hire a third-party administrator (TPA) to provide two major services:
  - 1. A "network" of healthcare providers
    - Hospitals
    - Physicians
    - Other healthcare providers (chiropractors, etc.)
    - Ancillary health-care services (labs, imaging facilities)

## 2. Claims adjudication

 The process of paying claims submitted or denying payment after comparing claims to the benefits or coverage requirements

## There are four major TPAs in the market

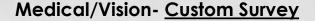
- Blue Cross/Blue Shield
- United Healthcare
- Cigna
- Aetna

# CITY OF DALLAS HEALTH PLAN OVERVIEW

COST, PARTICIPATION AND OPTIONS

## DALLAS COMPARED TO OTHER EMPLOYERS

- The City's health plan provides basic health coverage for members
- Milliman conducted a Total Compensation study in 2012
  - Study revealed the City's health benefits plan is in the bottom quartile compared to both public and private employers





## Medical/Vision-Private Sector



- Custom survey data is comprised of other local government and quasi governmental entities of similar size as Dallas

- Private sector survey data is from published survey data

## FY15-16 HEALTH PLAN COST \$128.8(TOTAL NUMBER) SELF INSURED PLAN

|  | City<br>Contributions    | Employee/Retiree<br>Contributions   |
|--|--------------------------|---|
| <b>Medical Plans</b><br>HRA Plan<br>PPO – 70/30/3k<br>Medicare Plans | \$78.5 million           | \$50.3 million<br>\$23.2 million from employees<br>\$27.1 million from retirees |
| Other Benefits<br>(Dental, Vision, FSA, etc.)                        | No City<br>Contributions | \$17.1 million  |

# HEALTH PLAN PARTICIPATION

| Status     | Plan  | Lives<br>Covered |
|------------|-------|------------------|
| Active     | HRA   | 14,699           |
| Active     | EPO   | 4,741            |
| Terminated | COBRA | 6                |
| Retirees   | Plan  | Lives<br>Covered |
| Pre-65     | HRA   | 960              |
| Pre-65     | EPO   | 1655             |
| Post-65    | HRA   | 6                |
| Post-65    | EPO   | 108              |

## Two medical plan options

- 75/25 Health Reimbursement Account (HRA)
- 70/30 Exclusive Provider Organization (EPO)
- 22,175 lives covered
- 1,864 Employees have waived coverage
- 4,438 Retiree supplemental Medicare plans are purchased

# MANAGING TREND

STRATEGIES, HISTORICAL SPENDING, HEALTHCARE COST

## CITY'S PLAN HAS PERFORMED WELL COMPARED TO DFW MARKET "TREND"

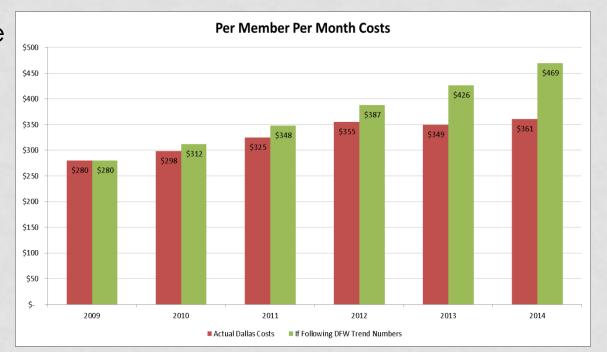
- "Trend" is the change in costs that health plans experience over time
- DFW market is one of the most expensive healthcare markets in the country and has been consistently trending higher
- Continuing to manage the healthcare trend is critical to the City's fiscal health

| Year | РМРМ |     | Dallas' %      | DFW Market |
|------|------|-----|----------------|------------|
| rear |      |     | Change (Trend) | Trend      |
| 2009 | \$   | 280 |                | 10.9%      |
| 2010 | \$   | 298 | 6.6%           | 11.4%      |
| 2011 | \$   | 325 | 8.9%           | 11.5%      |
| 2012 | \$   | 355 | 9.3%           | 11.5%      |
| 2013 | \$   | 349 | -1.5%          | 9.9%       |
| 2014 | \$   | 361 | 3.2%           | 10.2%      |

PMPM = "Per Member Per Month"

## MANAGING HEALTHCARE COST HAS PRODUCED SIGNIFICANT SAVINGS

- If the City's healthcare costs had matched the actual DFW healthcare trend during the past five years, the City would have incurred <u>\$64.8M</u> <u>more in expenses</u>
- If Dallas had matched DFW market trend since 2009, the 2014 costs would have been about <u>\$27.7M</u> more than actual



# **4 COST MITIGATION STRATEGIES**

Four major ways for employers to mitigate health plan costs

- Plan design changes to incentivize more efficient utilization of the healthcare. This includes strategies such as:
  - Increasing member utilization of in-network providers Dallas' in-network utilization is 95.8% Public Entities in North Texas average 93%
  - Increasing generic drugs utilization
     Dallas' generic drug utilization is 81.8%
     Best in class generic drug utilization is 81.3%
  - Implementation of a "Consumer Driven Health Plan" (CDHP) which increases employee engagement as consumers of healthcare
  - Encouraging members to use the appropriate health solution


# **4 COST MITIGATION STRATEGIES**

- 2. Plan design changes that shift costs to plan members, including:
  - Increasing deductibles
  - Increasing the co-insurance (percentage of the costs paid by members)
  - Increasing members' annual out-of-pocket maximums
- 3. Reducing the price paid for healthcare/ reducing the trend
- 4. Reduce healthcare demand

## HEALTHCARE LANDSCAPE

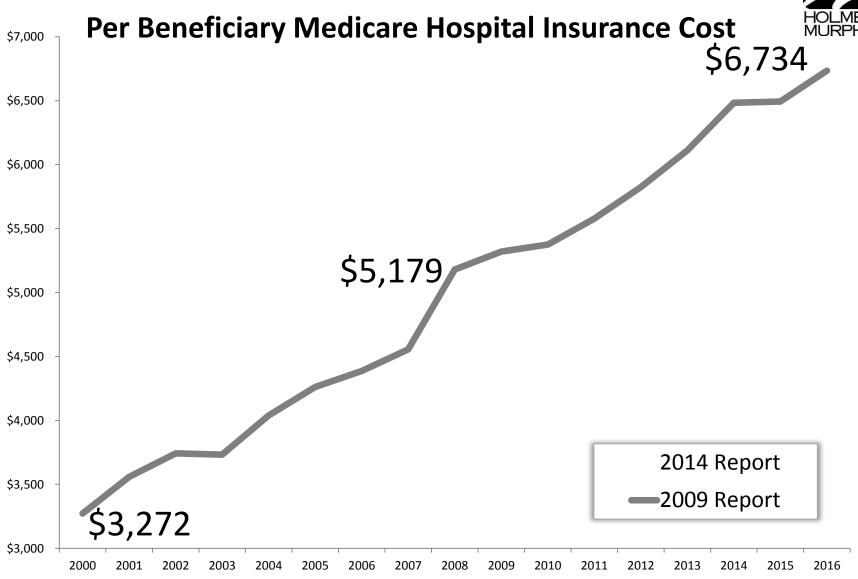
- The Affordable Care Act is changing the health care landscape
  - Healthcare providers and hospital systems are exploring ways to more efficiently deliver care
  - Employers are exploring value based contracting opportunities
- For the 2016 Plan Year, UHC negotiated for the City additional price concessions from Baylor and Methodist for a plan design that encourages use of their facilities
- For the 2017 Plan Year, we are exploring additional strategies for contracting with hospital systems
  - This strategy is for hospital in-patient and out-patient services only
  - We will still need (and will issue an RFP for) a nationwide network for physician/ancillary services and for out of area health care

# **NORTH TEXAS COALITION**

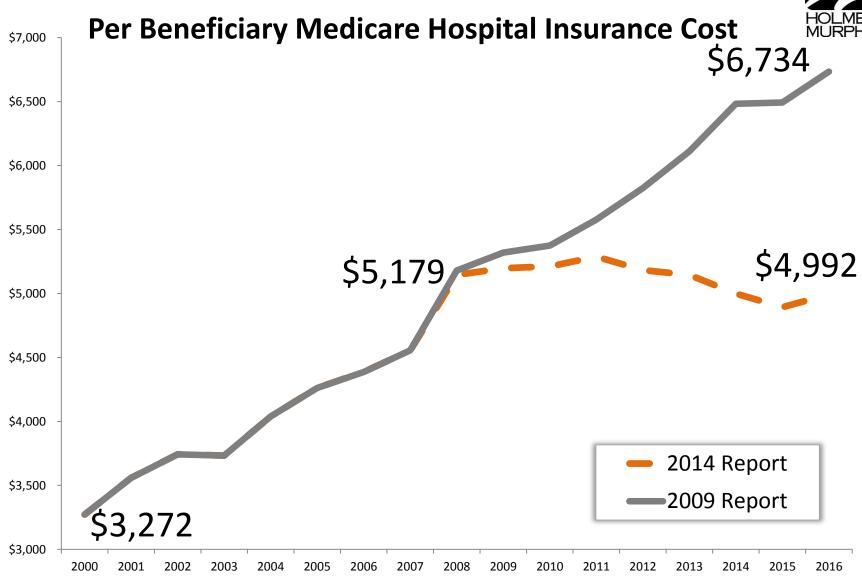


## NTX Coalition – City of Dallas Overview October 19, 2015

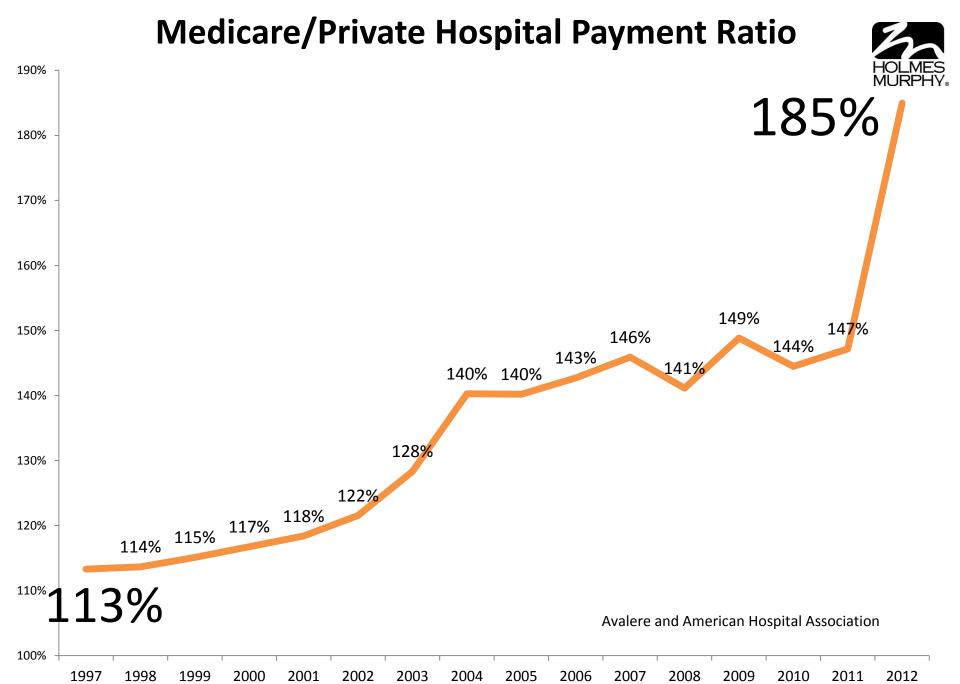
**The Medicare Miracle** 

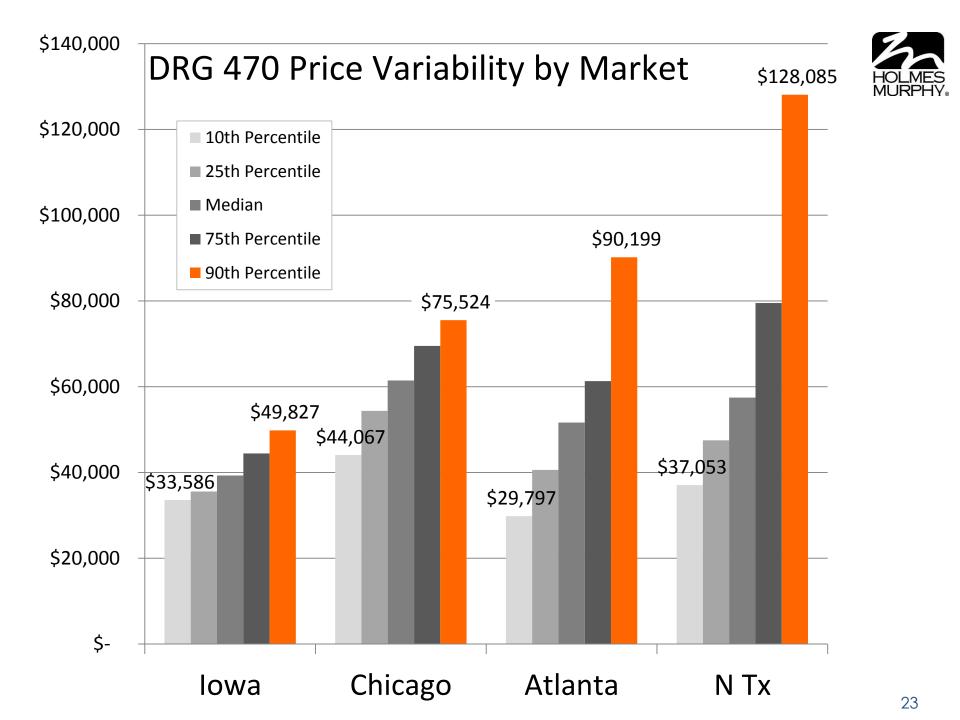






2009 and 2014 Medicare Trustee Reports







# Fair Indexed Reasonable Simple Transparent



# We are...

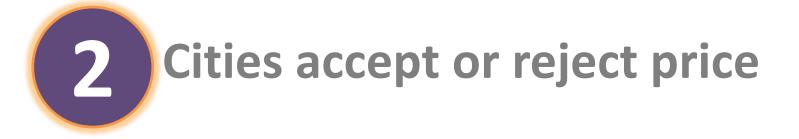
- Combining City Strength
- Working Directly With Hospitals/Health Systems
- Transparency in Reimbursement Rates
- Improving Budget
   Forecasting
- Reducing Future
   Healthcare Inflation

# We are not...

- Comingling funds
- Purchasing insurance
- Combining risk
- Setting contributions
- Requiring broker/ consultant change
- Changing plan design
- Creating an Exchange







# **Third Party Administrators Process Claims**



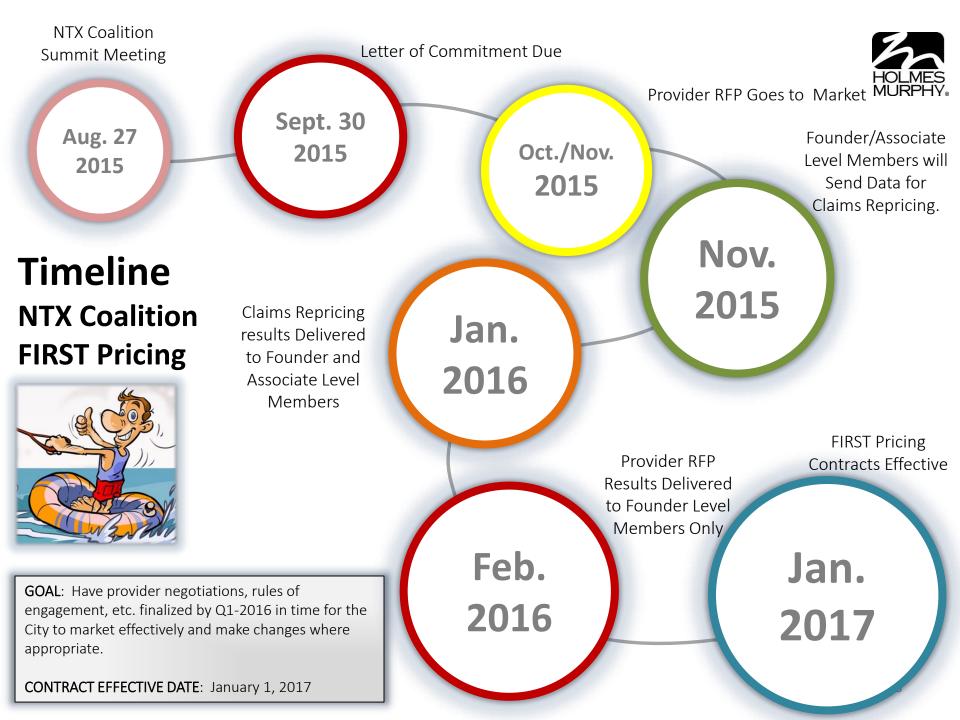
# **Participating Cities**

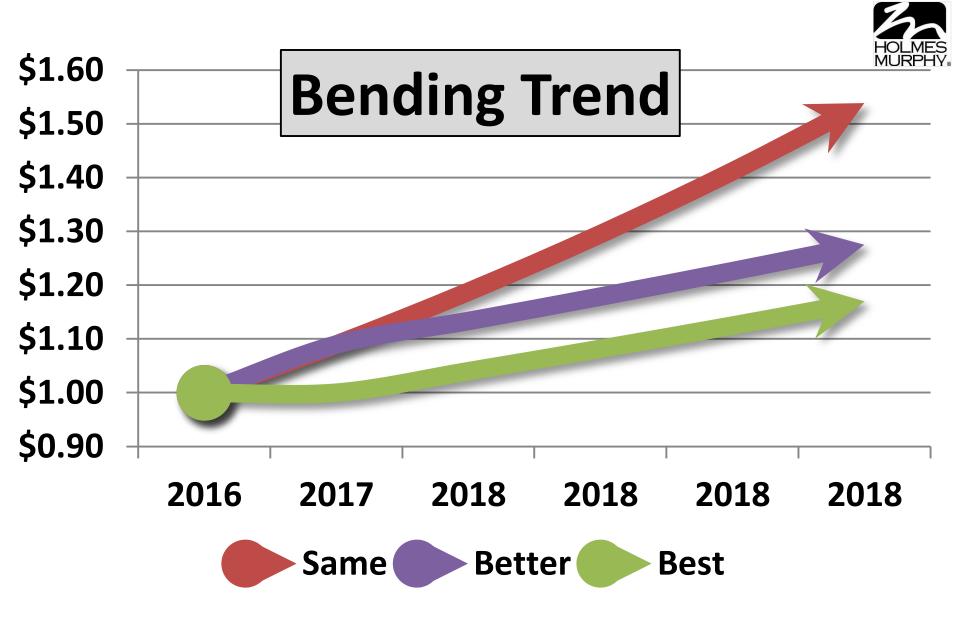


1.Addison 2.Arlington 3.Bedford 4.Carrollton 5.Cedar Hill 6.Colleyville 7.Coppell 8.Dallas 9.Denton **10.Farmers Branch** 11.Fort Worth

12.Frisco 13.Garland **14.Grand Prairie** 15.Haltom City **16. Highland Park** 17.Irving 18.Keller 19.Lewisville 20.McKinney 21.Mesquite 22.N. Richland Hills

23.Plano
24.Rockwall
25.Rowlett
26.The Colony
27.University Park
28.Watauga
29.White Settlement
30.Wylie





# NEXT STEPS

# **NEXT STEPS**

| Service/Product   | <b>RFP Date/Implementation Date</b>  | Next Steps   |
|---|--|--|
| Enhanced Benefit Network with Baylor and Methodist                                    | Begins January 1, 2016   | None   |
| Basic/Supplemental Life<br>Insurance  | <ul><li>RFP Issued July, 2015</li><li>Begins January 1, 2016</li></ul>                           | Council Agenda December, 2015                        |
| RFP for direct contracting with hospital systems (NTX Coalition)                      | <ul> <li>Issue RFP late October/early November, 2015</li> <li>Begins January 1, 2017</li> </ul>  | Brief BF&A and Council approval,<br>late Spring 2015 |
| RFP for full network/third-party-<br>administrator                                    | <ul> <li>Issue RFP late November/early December, 2015</li> <li>Begins January 1, 2017</li> </ul> | Brief BF&A and Council approval,<br>late Spring 2015 |
| RFP for Pharmacy Benefits<br>Manager (PBM)  | <ul> <li>Issue RFP late November/early December, 2015</li> <li>Begins January 1, 2017</li> </ul> | Brief BF&A and Council approval,<br>late Spring 2015 |
| RFP for Dental & Vision   | <ul> <li>Issue RFP late November/early December, 2015</li> <li>Begins January 1, 2017</li> </ul> | Brief BF&A and Council approval, late Spring 2015    |
| RFP for Retiree Solutions<br>(Pre-Medicare Retirees &<br>Medicare Supplemental Plans) | <ul> <li>Issue RFP late November/early December, 2015</li> <li>Begins January 1, 2017</li> </ul> | Brief BF&A and Council approval, late Spring 2015    |
| RFP for Affordable Care Act<br>Administration   | <ul><li>Issue RFP early November 2015</li><li>Begins Spring 2016</li></ul>                       | Brief BF&A and Council approval,<br>late Spring 2015 |
| RFP for Benefits<br>Communications  | <ul><li>Issue RFP early November 2015</li><li>Begins Spring 2016</li></ul>                       | Brief BF&A and Council approval,<br>late Spring 2015 |

## Memorandum



DATE October 16, 2015

Members of the Budget, Finance & Audit Committee: Jennifer S. Gates (Chair), Philip T. Kingston (Vice Chair), Erik Wilson, Rickey D. Callahan, Scott Griggs, Lee M. Kleinman

# SUBJECT October 28, 2015 Agenda Items- Janitorial and Event Set-up Services at the Kay Bailey Hutchison Convention Center Dallas

The October 28<sup>th</sup> City Council Agenda includes two items for janitorial and event set-up at the Kay Bailey Hutchison Convention Center Dallas (KBHCCD). The first item authorizes a five-year service contract for janitorial services at the KBHCCD with Member's Building Maintenance, LLC, the most advantageous proposer of four, not to exceed \$22,497,861. The second item authorizes the rejection of the only responsive bid and the re-advertisement of a new solicitation for event set-up at the KBHCCD.

The Kay Bailey Hutchison Convention Center Dallas spans 2.2m square feet and hosts an excess of one million visitors each year, requiring comprehensive maintenance and event and post event cleaning, often necessitating rapid turnaround times. A Request for Proposals was issued and four proposals were received and evaluated by a seven member committee. Member's Building Maintenance, LLC, was selected as the most advantageous proposer based on experience/qualifications, pricing, staffing plan/approach and BID Plan. This service contract will provide for daily janitorial maintenance, including cleaning offices, public areas, restrooms and the facility exterior, as well as event cleaning of exhibit halls, restrooms and meeting rooms with increased attention and frequently throughout events. The vendor is required to provide all supplies, equipment and labor for the performance of this contract.

A Request for Bid was issued for event set-up at the KBHCCD and only one responsive bid was received, which may have resulted from the specifications being too restrictive. In addition, unit pricing greatly exceeded our current contract for event set-up. It is more advantageous to the City to reject the bid and readvertise a new solicitation. Business Development and Procurement Services and Convention & Event Services will modify the specifications and bid sheet prior to issuing a new Request for Proposals.

Please let me know if you need additional information.

An A.

Ryan'S. Evans First Assistant City Manager

C: Honorable Mayor and Members of City Council A.C. Gonzalez, City Manager Warren M.S. Ernst, City Attorney Craig D. Kinton, City Auditor Rosa A. Rios, City Secretary Daniel F. Solis, Administrative Judge Jill A. Jordan, P.E., Assistant City Manager Joey Zapata, Assistant City Manager Mark McDaniel, Assistant City Manager Eric D. Campbell, Assistant City Manager Jeanne Chipperfield, Chief Financial Officer Sana Syed, Public Information Officer Elsa Cantu, Assistant to the City Manager

# Memorandum



DATE October 16, 2015

- <sup>To</sup> Members of the Budget, Finance & Audit Committee: Jennifer S. Gates (Chair), Philip T. Kingston (Vice Chair), Erik Wilson, Rickey D. Callahan, Scott Griggs, Lee M. Kleinman
- SUBJECT Quarterly Investment Report as of September 30, 2015

The City of Dallas Investment Policy, in accordance with the Texas Public Funds Investment Act, requires that the City Council and City Manager receive quarterly investment reports. The purpose of this report is to provide a means for Council members, Council committee members and staff to regularly review and monitor the City's investment position and to demonstrate compliance with the City's Investment Policy and the Public Funds Investment Act. Summary reports on each of the City's portfolios are included as well as summary information on the portfolio as a whole.

For the quarter ended September 30, 2015 the City's individual portfolios and the combined portfolio are in compliance with the relevant provisions of the Public Funds Investment Act and the investment strategies adopted in Sec. 17.0 of the City's Investment Policy.

Please let me know if you need additional information.

me Chippellappa. leanne Chipperfiel

Chief Financial Officer

Attachment

c: Honorable Mayor and Members of City Council A.C. Gonzalez, City Manager Warren M.S. Ernst, City Attorney Craig D. Kinton, City Auditor Rosa A. Rios, City Secretary Daniel F. Solis, Administrative Judge Ryan S. Evans, First Assistant City Manager Jill A. Jordan, P.E., Assistant City Manager Joey Zapata, Assistant City Manager Mark McDaniel, Assistant City Manager Eric D. Campbell, Assistant City Manager Sana Syed, Public Information Officer Elsa Cantu, Assistant to the City Manager



# **CITY OF DALLAS**

# **QUARTERLY INVESTMENT REPORT**

September 30, 2015

Quarterly National Economic and Market Update Quarter Ended September 30, 2015

- Economic activity is expanding at a moderate rate. Household spending and business fixed investment have been increasing moderately, and the housing sector has improved further; however, net exports have been soft. The labor market continued to improve, with solid job gains and declining unemployment.

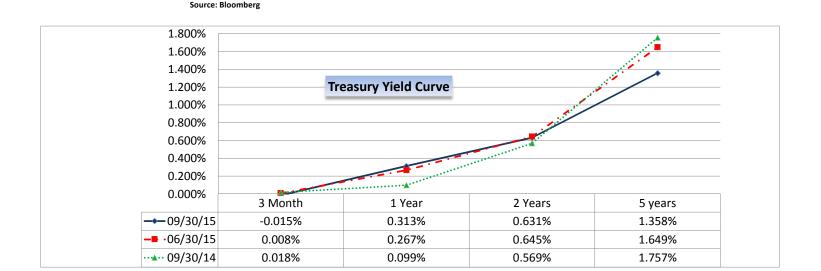
- Inflation has continued to run below the Federal Open Market Committee's (FOMC's) 2 percent longer-run objective, partly reflecting declines in energy prices and in prices of non-energy imports.

- Recent global economic and financial developments may restrain economic activity somewhat and are likely to put further downward pressure on inflation in the near term.

- The FOMC anticipates that it will be appropriate to raise the target range for the federal funds rate when it has seen some further improvement in the labor market and is reasonably confident that inflation will move back to its 2 percent objective over the medium term.

Source: FOMC September 17, 2015 Statement

| National Economic Data             | 9/30/2015    | 9/30/2014    |
|------------------------------------|--------------|--------------|
| Fed Funds Effective Rate           | 0.00% -0.25% | 0.00% -0.25% |
| 2 Years Treasury Note              | 0.631%       | 0.569%       |
| 10 Years Treasury Note             | 2.038%       | 2.490%       |
| Monthly Unemployment Rate          | 5.10%        | 5.90%        |
| Weekly Initial Jobless Claims      | 276,000      | 288,000      |
| Monthly Change in Nonfarm Payrolls | 142,000      | 256,000      |
| Monthly New Housing Starts         | 1,126,000    | 1,038,000    |



Source: Bloomberg

#### City of Dallas Portfolio Holdings Combined Investment Summary As of 09/30/2015

| Portfolio Description           | Face Amount   | Book Value    | Market Value  | Accrued<br>Interest | Market Value +<br>Accrued Interest | *Unrealized<br>Gain/(Loss) | Yield To<br>Maturity |
|---------------------------------|---------------|---------------|---------------|---------------------|------------------------------------|----------------------------|----------------------|
| 01 The City's Investment Pool   | 1,404,855,000 | 1,405,961,788 | 1,409,200,997 | 1,829,546           | 1,411,030,543                      | 3,239,208                  | 0.73%                |
| 02 Convention Center Reserve    | 18,900,000    | 18,900,000    | 18,975,166    | 16,665              | 18,991,831                         | 75,166                     | 1.29%                |
| 03 Water Reserve                | 90,000,000    | 89,912,277    | 90,374,880    | 135,915             | 90,510,795                         | 462,603                    | 1.07%                |
| 04 Art Endowment                | 2,235,000     | 2,235,000     | 2,233,990     | 3,204               | 2,237,193                          | (1,010)                    | 1.20%                |
| 05 Ida Green Library Fund       | 1,000,000     | 1,000,000     | 1,002,901     | 4,067               | 1,006,968                          | 2,901                      | 1.20%                |
| 10 DWU Commercial Paper Program | 2,187         | 2,187         | 2,187         | 0                   | 2,187                              | -                          | 0.01%                |
| 17 GO Commercial Paper          | 27,880,000    | 27,880,000    | 27,880,000    | 0                   | 27,880,000                         | -                          | 0.02%                |
| 14 Trinity Parkway Escrow       | 546,634       | 546,634       | 546,634       | 0                   | 546,634                            | -                          | 0.08%                |

\*Unrealized gain/loss is the difference between the market value and book value and does not represent an actual gain or loss. Gains and losses are realized only when a security is sold prior to maturity. Since it is the City's practice to hold investments until they mature, the temporary gains and losses are unlikely to be realized.

#### City of Dallas Trade Activity by Portfolio As of: 06/30/15 - 09/30/2015

| Portfolio Description                          | Beginning Face Amount     | Beginning Yield To<br>Maturity | Purchased/Deposited | Matured/Called/<br>Redeemed | Ending Face Amount | Ending Yield To<br>Maturity |
|--|---------------------------|--------------------------------|---------------------|-----------------------------|--------------------|-----------------------------|
| City's Investment Pool*                        |                           |                                |                     |                             |                    |                             |
| Federal Agricultural Mortgage Corp.            | 224,770,000               | 0.81%                          | -                   | 30,000,000                  | 194,770,000        | 0.91%                       |
| Federal Farm Credit Bank                       | 195,000,000               | 0.55%                          | -                   | 95,000,000                  | 100,000,000        | 0.78%                       |
| Federal Home Loan Bank                         | 351,860,000               | 0.74%                          | 13,300,000          | 140,025,000                 | 225,135,000        | 0.74%                       |
| Federal Home Loan Mortgage Corp.               | 368,355,000               | 0.78%                          | 45,000,000          | 76,355,000                  | 337,000,000        | 0.90%                       |
| Federal National Mortgage Assoc.               | 249,458,000               | 0.75%                          | 70,000,000          | 24,528,000                  | 294,930,000        | 0.89%                       |
| Total  | 1,389,443,000             | 0.74%                          | 128,300,000         | 365,908,000                 | 1,151,835,000      | 0.86%                       |
| *Trade activity excludes local government inve | estment pools and money m | arket mutual funds.            |                     |                             |                    |                             |
| Convention Center Reserve                      |                           |                                |                     |                             |                    |                             |
| Federal Home Loan Bank                         | 15,000,000                | 1.30%                          | -                   | -                           | 15,000,000         | 1.30%                       |
| Federal National Mortgage Assoc.               | 3,900,000                 | 1.23%                          | -                   | -                           | 3,900,000          | 1.23%                       |
| Total  | 18,900,000                | 1.29%                          | -                   | -                           | 18,900,000         | 1.29%                       |
| Water Reserve                                  |                           |                                |                     |                             |                    |                             |
| Federal Farm Credit Bank                       | 5,000,000                 | 0.30%                          | -                   | -                           | 5,000,000          | 0.30%                       |
| Federal Home Loan Bank                         | 35,000,000                | 1.04%                          | 30,000,000          | 10,000,000                  | 55,000,000         | 1.07%                       |
| Federal Home Loan Mortgage Corp.               | 20,000,000                | 1.21%                          | -                   | -                           | 20,000,000         | 1.21%                       |
| Federal National Mortgage Assoc.               |                           | -                              | 10,000,000          | -                           | 10,000,000         | 1.14%                       |
| Total  | 60,000,000                | 1.04%                          | 40,000,000          | 10,000,000                  | 90,000,000         | 1.07%                       |
| -  |                           |                                |                     |                             |                    |                             |
| Art Endowment                                  |                           |                                |                     |                             |                    |                             |
| Federal Farm Credit Bank                       | 2,235,000                 | 0.35%                          | -                   | 2,235,000                   | -                  |                             |
| Federal Home Loan Bank                         | -                         |                                | 2,235,000           | -                           | 2,235,000          | 1.20%                       |
| Total  | 2,235,000                 | 0.35%                          | 2,235,000           | -                           | 2,235,000          | 1.20%                       |
| Ida Green Library Endowment                    |                           |                                |                     |                             |                    |                             |
| Federal Home Loan Bank                         | 1,000,000                 | 1.20%                          |                     | -                           | 1,000,000          | 1.20%                       |
| Total  | 1,000,000                 | 1.20%                          | -                   | -                           | 1,000,000          | 1.20%                       |
|  |                           |                                |                     |                             |                    |                             |
| DWU Commercial Paper                           |                           |                                |                     |                             |                    |                             |
| Money Market - Tax Exempt                      | 17,970                    | 0.01%                          | 8,359,339           | 8,375,123                   | 2,187              | 0.01%                       |
| Total  | 17,970                    | 0.01%                          | 8,359,339           | 8,375,123                   | 2,187              | 0.01%                       |
| GO Commercial Paper                            |                           |                                |                     |                             |                    |                             |
| Money Market - Tax Exempt                      |                           |                                | 27,880,000          | -                           | 27,880,000         | 0.02%                       |
| Total  | -                         |                                | 27,880,000          | -                           | 27,880,000         | 0.02%                       |
|  |                           |                                |                     |                             |                    |                             |
| Trinity Parkway Escrow                         |                           |                                |                     |                             |                    |                             |
| Money Market                                   | 546,522                   | 0.07%                          | 112                 | -                           | 546,634            | 0.08%                       |
| Total  | 546,522                   | 0.07%                          | 112                 | -                           | 546,634            | 0.08%                       |

|  |               | Ending Face Amount | Beginning Book<br>Value  | Ending Book Value | Beginning Market<br>Value | Ending Market Value | Deposits/<br>(Redemptions) | Change in Market<br>Value | Accrued Interest | Ending<br>Yield To<br>Maturity |
|--|---------------|--------------------|--------------------------|-------------------|---------------------------|---------------------|----------------------------|---------------------------|------------------|--------------------------------|
| City's Investment Pool <sup>1</sup>      |               |                    |                          |                   |                           |                     |                            |                           |                  |                                |
| Local Govt. Investment Pool              | 73,020,000    | 100,020,000        | 73,020,000               | 100,020,000       | 73,020,000                | 100,020,000         | 27,000,000                 | -                         | -                | 0.16%                          |
| Money Market                             | 102,000,000   | 153,000,000        | 102,000,000              | 153,000,000       | 102,000,000               | 153,000,000         | 51,000,000                 | -                         | -                | 0.14%                          |
| US Agency                                | 1,389,443,000 | 1,151,835,000      | 1,391,064,806            | 1,152,941,788     | 1,393,456,649             | 1,156,180,997       | (237,608,000)              | 295,772                   | 1,829,546        | 0.86%                          |
| *Total                                   | 1,564,463,000 | 1,404,855,000      | 1,566,084,806            | 1,405,961,788     | 1,568,476,649             | 1,409,200,997       | (159,608,000)              | 295,772                   | 1,829,546        | 0.73%                          |
| Convention Center Reserve <sup>2</sup>   |               |                    |                          |                   |                           |                     |                            |                           |                  |                                |
| US Agency                                | 18,900,000    | 18,900,000         | 18,900,000               | 18,900,000        | 18,963,927                | 18,975,166          | -                          | 11,239                    | 16,665           | 1.29%                          |
| Total                                    | 18,900,000    | 18,900,000         | 18,900,000               | 18,900,000        | 18,963,927                | 18,975,166          | -                          | 11,239                    | 16,665           | 1.29%                          |
|  |               |                    |                          |                   |                           |                     |                            |                           |                  |                                |
| Water Reserve <sup>2</sup><br>US Agency  | 60,000,000    | 90,000,000         | 59,901,434               | 89,912,277        | 60,093,330                | 90,374,880          | 30,000,000                 | 281,550                   | 135,915          | 1.07%                          |
| Total                                    | 60,000,000    | 90,000,000         | 59,901,434<br>59,901,434 | 89,912,277        | 60,093,330<br>60,093,330  | 90,374,880          | 30,000,000                 | 281,550                   | 135,915          | 1.07%                          |
| Total                                    | 00,000,000    | 50,000,000         | 35,501,434               | 05,512,277        | 00,093,330                | 50,574,880          | 30,000,000                 | 281,330                   | 133,913          | 1.07/6                         |
| Art Endowment <sup>3</sup>               |               |                    |                          |                   |                           |                     |                            |                           |                  |                                |
| US Agency                                | 2,235,000     | 2,235,000          | 2,235,000                | 2,235,000         | 2,235,467                 | 2,233,990           | 2,235,000                  | (1,477)                   | 3,204            | 1.20%                          |
| Total                                    | 2,235,000     | 2,235,000          | 2,235,000                | 2,235,000         | 2,235,467                 | 2,233,990           | -                          | (1,477)                   | 3,204            | 1.20%                          |
| Ida Green Library Endowment <sup>4</sup> |               |                    |                          |                   |                           |                     |                            |                           |                  |                                |
| US Agency                                | 1,000,000     | 1,000,000          | 1,000,000                | 1,000,000         | 1,000,800                 | 1,002,901           | -                          | 2,101                     | 4,067            | 1.20%                          |
| Total                                    | 1,000,000     | 1,000,000          | 1,000,000                | 1,000,000         | 1,000,800                 | 1,002,901           | -                          | 2,101                     | 4,067            | 1.20%                          |
| DWU Commercial Paper <sup>5</sup>        |               |                    |                          |                   |                           |                     |                            |                           |                  |                                |
| Money Market - Tax Exempt                | 17,970        | 2,187              | 17,970                   | 2,187             | 17,970                    | 2,187               | (15,784)                   | -                         | -                | 0.01%                          |
| Total                                    | 17,970        | 2,187              | 17,970                   | 2,187             | 17,970                    | 2,187               | (15,784)                   | -                         | -                | 0.01%                          |
|  |               |                    |                          |                   |                           |                     |                            |                           |                  |                                |
| GO Commercial Paper <sup>5</sup>         |               | 27 890 000         |                          | 27.000.000        |                           | 27.000.000          | 27.000.000                 |                           |                  | 0.020/                         |
| Money Market - Tax Exempt                | -             | 27,880,000         | -                        | 27,880,000        | -                         | 27,880,000          | 27,880,000                 | -                         | -                | 0.02%                          |
| Total                                    | -             | 27,880,000         | -                        | 27,880,000        | -                         | 27,880,000          | 27,880,000                 | -                         | -                | 0.02%                          |
| Trinity Parkway Escrow <sup>6</sup>      |               |                    |                          |                   |                           |                     |                            |                           |                  |                                |
| Money Market                             | 546,522       | 546,634            | 546,522                  | 546,634           | 546,522                   | 546,634             | 112                        | -                         | -                | 0.08%                          |
| Total                                    | 546,522       | 546,634            | 546,522                  | 546,634           | 546,522                   | 546,634             | 112                        | -                         | -                | 0.08%                          |

Notes 1-6: See Page 6 for Strategy Statement by Portfolio. \*Numbers may not sum due to rounding

#### City of Dallas Strategy Statement and Compliance by Portfolio As of: 06/30/15 - 09/30/2015

#### STRATEGY COMPLIANCE STATEMENT

For the quarter ended September 30, 2015 the portfolios are in compliance with the relevant provisions of the Public Fund Investment Act and the investment strategies adopted in Sec. 17.0 of the City's Investment Policy.

#### STRATEGY STATEMENT BY PORTFOLIO

#### 1) City's Investment Pool

The City's Investment Pool is an aggregation of the majority of City funds that includes tax receipts, enterprise fund revenues, fine and fee revenues, as well as some, but not all, bond proceeds, grants, gifts and endowments. This portfolio is maintained to meet anticipated daily cash needs for City of Dallas operations, capital projects and debt service. In order to ensure the ability of the City to meet obligations and to minimize potential liquidation losses, the dollar-weighted average stated maturity of the Investment Pool shall not exceed 1.5 years.

#### 2) Convention Center Bond Reserve and Water Bond Reserve

Non-pooled reserve funds for outstanding revenue bonds (Convention Center and Water) are set at levels required by their respective bond ordinances. These funds will be used to pay principal and/or interest at final maturity or if called prior to final maturity.

#### 3) Art Endowment

The Art Endowment Fund was created by the City from a \$1,285,026 repayment to the General Fund from the Convention Center. Pursuant to Resolution No. 84-311 dated September 26, 1984, this endowment fund was created to provide additional monies for the arts, not to replace the current level of support. Funds received as gifts to the City with instructions that the income generated by the investment of said funds be used for specified purposes are invested as separate non-pooled portfolios in order to maximize return.

#### 4) Ida Green Library Endowment

The Ida M. Green Endowment Fund was created with the proceeds from the sale of stock from the estate of Ms. Green pursuant to Resolution No. 87-0836. Its purpose is to provide funds for the operating and capital expenses of the library's Texas Center for the Book and Children's Center. Funds received as gifts to the City with instructions that the income generated by the investment of said funds be used for specified purposes are invested as separate non-pooled portfolios in order to maximize return.

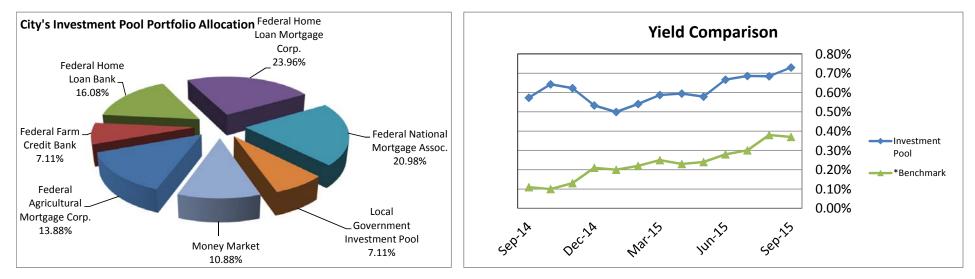
#### 5) DWU Commercial Paper Program and GO Commercial Paper Program

The City issues tax-exempt commercial paper notes as an interim financing tool for construction and capital projects. Proceeds from the issuance of commercial paper debt must be liquid in order to fund periodic payments to contractors and may be invested in tax-exempt securities in order to avoid costly and complex arbitrage rebate computations. In order to meet these objectives, commercial paper proceeds may either be invested in tax-exempt securities or expended subject to a reimbursement program.

#### 6) Trinity Parkway Escrow

The Trinity Parkway Escrow portfolio was created with the deposit of \$5,000,000 on November 16, 1999 in an escrow account in accordance with an agreement dated as of January 1, 1999 between the City and the North Texas Tollway Authority ("NTTA") pertaining to development of the Trinity Parkway. A subsequent deposit of \$4,500,000 was made in June 2009. These funds will be used to reimburse NTTA for specified payment related to project feasibility. Permitted investments for this account are defined in the Escrow Agreement as those that are consistent with the Public Funds Investment Act.

#### City of Dallas City's Investment Pool Portfolio Allocation Investment Summary As of 09/30/2015



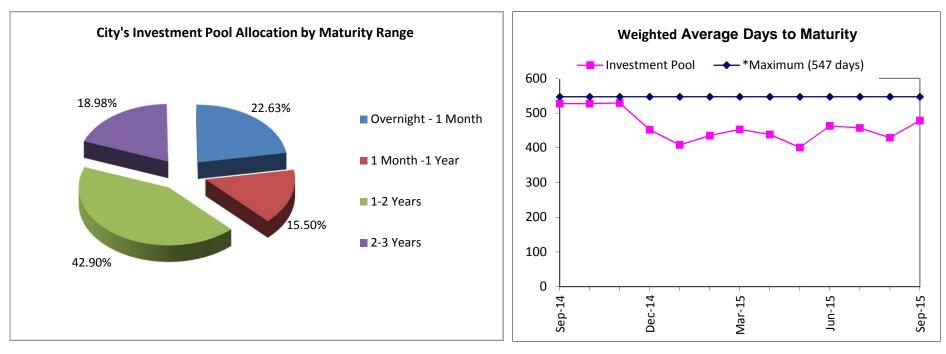
| Description                         | Face Amount   | Book Value    | Market Value  | **Unrealized<br>Gain/(Loss) | Weighted<br>Average Days<br>To Maturity | Yield To<br>Maturity | % of<br>Portfolio |
|-------------------------------------|---------------|---------------|---------------|-----------------------------|---|----------------------|-------------------|
| Federal Agricultural Mortgage Corp. | 194,770,000   | 195,099,549   | 195,776,030   | 676,481                     | 613                                     | 0.91%                | 13.88%            |
| Federal Farm Credit Bank            | 100,000,000   | 99,957,045    | 100,245,470   | 288,425                     | 533                                     | 0.78%                | 7.11%             |
| Federal Home Loan Bank              | 225,135,000   | 226,017,015   | 226,290,293   | 273,278                     | 434                                     | 0.74%                | 16.08%            |
| Federal Home Loan Mortgage Corp.    | 337,000,000   | 336,830,672   | 337,949,269   | 1,118,597                   | 627                                     | 0.90%                | 23.96%            |
| Federal National Mortgage Assoc.    | 294,930,000   | 295,037,506   | 295,919,934   | 882,428                     | 641                                     | 0.89%                | 20.98%            |
| Local Government Investment Pool    | 100,020,000   | 100,020,000   | 100,020,000   | -                           | 1                                       | 0.16%                | 7.11%             |
| Money Market                        | 153,000,000   | 153,000,000   | 153,000,000   | -                           | 1                                       | 0.14%                | 10.88%            |
| ***Total                            | 1,404,855,000 | 1,405,961,788 | 1,409,200,997 | 3,239,208                   | 478                                     | 0.73%                | 100.00%           |

\*As per Section 17.1 of the City's Investment Policy, the benchmark for the Investment Pool is the 12-month moving average yield on treasury 1-year constant maturities as reported by Federal Reserve Statistical Release H.15.

\*\* Unrealized gain/loss is the difference between the market value and book value and does not represent an actual gain or loss. Gains and losses are realized only when a security is sold prior to maturity. Since it is the City's strategy to hold investments until they mature, the temporary gains and losses are unlikely to be realized.

\*\*\* Numbers may not sum due to rounding

### City of Dallas City's Investment Pool Allocation by Maturity Range As of 09/30/2015



| Description         | Face Amount/Shares | Book Value    | Market Value  | Yield To Maturity | Weighted Average<br>Days To Maturity | % of<br>Portfolio |
|---------------------|--------------------|---------------|---------------|-------------------|--------------------------------------|-------------------|
| Overnight - 1 Month | 318,120,000        | 318,147,680   | 318,152,874   | 0.17%             | 6                                    | 22.63%            |
| 1 Month -1 Year     | 217,285,000        | 217,887,342   | 218,216,938   | 0.58%             | 288                                  | 15.50%            |
| 1-2 Years           | 602,830,000        | 603,101,627   | 605,088,087   | 0.89%             | 561                                  | 42.90%            |
| 2-3 Years           | 266,620,000        | 266,825,140   | 267,743,098   | 1.16%             | 1,006                                | 18.98%            |
| **Total             | 1,404,855,000      | 1,405,961,788 | 1,409,200,997 | 0.73%             | 478                                  | 100%              |

\*As per Section 17.1 of the City's Investment Policy, the dollar-weighted average stated maturity of the Investment Pool shall not exceed 1.5 years (547 days).

\*\* Numbers may not sum due to rounding

#### City of Dallas Date To Date Broker/Dealer Activity As of: FY 14-15 to Date

| FY 14-15 to Date             |                 |         |  |  |  |  |
|------------------------------|-----------------|---------|--|--|--|--|
| Description                  | Awarded         | %       |  |  |  |  |
| Primary                      | Dealers         |         |  |  |  |  |
| Bank of America              | \$35,430,000    | 3.52%   |  |  |  |  |
| Cantor Fitzgerald            | 5,000,000       | 0.50%   |  |  |  |  |
| Jefferies & Co.              | 54,000,000      | 5.36%   |  |  |  |  |
| Secondary                    | v Dealers       |         |  |  |  |  |
| Coastal Securities           | 150,000,000     | 14.89%  |  |  |  |  |
| First Southwest              | 87,030,000      | 8.64%   |  |  |  |  |
| Mutual Securities            | 20,000,000      | 1.99%   |  |  |  |  |
| Raymond James and Associates | 25,000,000      | 2.48%   |  |  |  |  |
| Samco Capital Market         | 107,035,000     | 10.63%  |  |  |  |  |
| Vining Sparks                | 55,000,000      | 5.46%   |  |  |  |  |
| Wells Fargo                  | 120,770,000     | 11.99%  |  |  |  |  |
| Secondary Dealers - M/WBE    |                 |         |  |  |  |  |
| Duncan Williams - M/WBE      | 24,550,000      | 2.44%   |  |  |  |  |
| Loop Capital - M/WBE         | 55,000,000      | 5.46%   |  |  |  |  |
| Ramirez & Co M/WBE           | 103,900,000     | 10.31%  |  |  |  |  |
| Rice Financial - M/WBE       | 164,663,000     | 16.35%  |  |  |  |  |
| Williams Capital - M/WBE     | 0               | 0.00%   |  |  |  |  |
| Total                        | \$1,007,378,000 | 100.00% |  |  |  |  |

#### Notes:

Section 9 of the City's investment Policy requires the investment committee to annually review and adopt a list of qualified broker/dealers. These firms represent the broker dealer firms that are currently approved by the Investment Committee as of February 2015.

It is the City's Practice to solicit three or more competitive bids/offers each trade except for agency securities purchased at issue.

| Q4 FY 14-15          |               |         |  |  |  |
|----------------------|---------------|---------|--|--|--|
| Description          | Awarded       | %       |  |  |  |
| Coastal Securities   | \$85,000,000  | 49.84%  |  |  |  |
| Jefferies & Co.      | 30,000,000    | 17.59%  |  |  |  |
| Loop Capital - M/WBE | 35,000,000    | 20.52%  |  |  |  |
| Samco Capital Market | 20,535,000    | 12.04%  |  |  |  |
| Total                | \$170,535,000 | 100.00% |  |  |  |



# **CITY OF DALLAS**

# **QUARTERLY INVESTMENT REPORT**

# **September 30, 2015**

For the quarter ended September 30, 2015 the portfolios are in compliance with the relevant provisions of the Public Funds Investment Act and the investment strategies adopted in Sec. 17.0 of the City's Investment Policy.

Chief Financial Officer:

City Controller:

Treasury Manager:

#### AGENDA ITEM # 2

| AGENDA DATE:October 28, 2015COUNCIL DISTRICT(S):2DEPARTMENT:Aviation | KEY FOCUS AREA:      | E-Gov                   |
|--|----------------------|-------------------------|
|  | AGENDA DATE:         | October 28, 2015        |
| DEPARTMENT: Aviation   | COUNCIL DISTRICT(S): | 2                       |
|  | DEPARTMENT:          | Aviation                |
| <b>CMO:</b> Ryan S. Evans, 671-9837                                  | CMO:                 | Ryan S. Evans, 671-9837 |
| MAPSCO: 34E  | MAPSCO:              | 34E                     |

#### **SUBJECT**

Authorize (1) the acceptance of a grant from the Federal Aviation Administration for the federal share of the eligible capital improvement project costs at Dallas Love Field through the Airport Improvement Program Grant for Hold Position Relocation (Grant No. 3-48-0062-49-2015, CFDA No. 20.106) in the amount of \$863,445; (2) acceptance of a grant from the Federal Aviation Administration through the Airport Improvement Program Grant for Airfield Pavement Analysis (Grant No. 3-47-0062-047-2014, CFDA No. 20.106) in the amount of \$833,157; and (3) execution of the grant agreements - Total not to exceed \$1,696,602 - Financing: Federal Aviation Administration Airport Improvement Program Grant Funds

#### BACKGROUND

The Federal Aviation Administration (FAA) has approved the following projects for federal funding in an amount up to \$1,696,602.00 of the actual and eligible project costs. Grant funds for these specific projects will be used to reimburse the program.

#### Runway Hold Position Relocation

Currently, a number of holding positions on Runways 13L-31R and 13R-31L are located closer to the runway centerline than permitted by FAA Criteria. This design project will relocate aircraft holding position signage and markings on taxiways intersecting Runway 13L-31R and 13R-31L so that they are in compliance with criteria contained in current FAA Advisory Circulars. The relocated holding positions will assure that Dallas Love Field airport complies with the latest industry safety standards.

#### **BACKGROUND** (Continued)

#### Airfield Pavement Analysis

This project will take a comprehensive look at airfield pavement through testing, investigation and nondestructive means and methods. The analysis will provide recommendations for a pavement management plan including improvement projects, cost estimates and a pavement management system. The evaluation of the airport's pavement infrastructure will provide cost-effective solutions along with detailed plans, project justifications and documentation for FAA planning purposes.

#### PRIOR ACTION / REVIEW (COUNCIL, BOARDS, COMMISSIONS)

Authorized the professional services contract with Kimley Horn and Associates, Inc. for Airfield Pavement Analysis, on March 26, 2014, by Resolution No. 14-0511.

Authorized the professional services contract with Atkins North America, Inc. for Runway Hold Position Relocation, on September 24, 2014, by Resolution No. 14-1604.

Information about this item will be provided to the Budget, Finance and Audit Committee on October 19, 2015.

#### **FISCAL INFORMATION**

\$1,696,602.00 - Federal Aviation Administration Airport Improvement Program Grant Funds

#### October 28, 2015

**WHEREAS,** it is desirable to maintain the airport infrastructure to provide a safe and attractive environment for aircraft owners and operators to conduct business at Dallas Love Field, Dallas Executive Airport and the Dallas Vertiport; and,

**WHEREAS,** on March 26, 2014, City authorized the professional services contract with Kimley Horn and Associates, Inc. for the Airfield Pavement Analysis by Resolution No. 14-0511; and,

**WHEREAS,** on September 24, 2014, City authorized the professional services contract with Atkins North America, Inc. for Runway Hold Position Relocation by Resolution No. 14-1604; and,

**WHEREAS,** the Federal Aviation Administration (FAA) through the Airport Improvement Program (AIP) has indicated that the following Dallas Love Field Projects are eligible for Federal Aviation Administration Grants: Runway Hold Position Relocation and Pavement Analysis; and,

**WHEREAS,** it is desirable to accept grant funds from the FAA for the eligible costs of each project and execute the grant agreements.

#### Now, Therefore,

#### BE IT RESOLVED BY THE CITY COUNCIL OF THE CITY OF DALLAS:

**Section 1.** That the City Manager is hereby authorized to (1) accept grant funds from the FAA Airport Improvement Program Grant for Hold Sign Relocation (Grant No. 3-48-0062-49-2015, CFDA No. 20.106) in the amount of \$863,445.00 for the federal share of eligible capital improvement projects at Dallas Love Field; (2) accept grant funds from the FAA Airport Improvement Program Grant for Pavement Analysis Project (Grant No. 3-47-0062-047-2014, CFDA No. 20.106) in the amount of \$833,157.00 for the federal share of eligible capital improvement projects at Dallas Love Field; (3) execute the grant agreements and any other documents required by the grant.

**Section 2.** That the Chief Financial Officer is hereby authorized to receive and deposit grant funds in the amount of \$863,445.00 for Runway Holding Position Relocation in the Aviation Improvement Program (AIP) Grant Fund F472, Dept. AVI, Unit 1794, Revenue Source 9907.

#### October 28, 2015

**Section 3.** That the Chief Financial Officer is hereby authorized to reimburse eligible design and construction administration costs for Runway Holding Position Relocation project from the AIP Grant Fund F472, Dept. AVI to Aviation Capital Construction Fund 0131, Dept. AVI in an amount not to exceed \$863,445.00.

**Section 4.** That the Chief Financial Officer is hereby authorized to receive and deposit grant funds in the amount of \$833,157.00 for Pavement Analysis in the Aviation Airport Improvement Program (AIP) Grant Fund F474, Dept. AVI, Unit 1797, Revenue Source 9907.

**Section 5.** That the Chief Financial Officer is hereby authorized to reimburse eligible design and construction administration costs for Pavement Analysis project from the AIP Grant Fund F474, Dept. AVI to Aviation Capital Construction Fund 0131, Dept. AVI in an amount not to exceed \$833,157.00.

**Section 6.** That the City Manager is hereby authorized to reimburse FAA any expenditures identified as ineligible. The City Manager shall notify the appropriate City Council Committee of expenditures identified as ineligible no later than 30 days after the reimbursement.

**Section 7.** That the City Manager shall keep the appropriate City Council Committee informed of all final FAA monitoring reports not later than 30 days after the receipt of the report.

**Section 8.** That this resolution shall take effect immediately from and after its passage, in accordance with the provisions of the Charter of the City of Dallas, and it is accordingly so resolved.

| KEY FOCUS AREA:      | AGENDA ITEM # 3<br>Clean, Healthy Environment  |
|----------------------|--|
| AGENDA DATE:         | October 28, 2015   |
| COUNCIL DISTRICT(S): | All  |
| DEPARTMENT:          | Business Development & Procurement Services<br>Aviation<br>Convention and Event Services<br>Equipment & Building Services<br>Park & Recreation<br>Street Services<br>Water Utilities |
| CMO:                 | Jeanne Chipperfield, 670-7804<br>Ryan S. Evans, 671-9837<br>Jill A. Jordan, P.E., 670-5299<br>Willis Winters, 670-4071<br>Mark McDaniel, 670-3256                                    |
| MAPSCO:              | N/A  |

#### **SUBJECT**

Authorize a three-year service contract to provide pressure washing, scraping, and sweeping of City owned parking lots, sidewalks, vertical surfaces, service vehicles and equipment - H and W Cleaning Systems, Inc. in the amount of \$1,399,917 and Fleet Clean Systems, Inc. in the amount of \$21,942, lowest responsible bidders of four - Total not to exceed \$1,421,859 - Financing: Current Funds (\$1,319,675), Aviation Current Funds (\$51,379), Convention and Event Services Current Funds (\$25,438) and Water Utilities Current Funds (\$25,367) (subject to annual appropriations)

#### BACKGROUND

This action does not encumber funds; the purpose of a service contract is to establish firm pricing for services, for a specific term, which are ordered on an as needed basis.

This service contract will be used for pressure washing, scraping, and sweeping of City owned parking lots, sidewalks, vertical surfaces, service vehicles and equipment. All pressure washing services will be on an as needed basis. This service contract requires the vendor to reclaim and properly dispose of all waste water resulting from this service in accordance with federal, state and local requirements regarding environmental protection.

#### BACKGROUND (Continued)

Parking lots, service center lots, sidewalks and other paved areas require periodic cleaning due to the accumulation of dirt, debris and fluids from personal vehicles, service vehicles and heavy equipment. Examples of paved areas owned by the City to be cleaned under this service contract include:

- Fire-Rescue training and maintenance facility
- Fair Park
- Service centers
- Municipal buildings

Service vehicles and equipment require periodic cleaning due to the accumulation of dirt, debris and fluids from the normal course of operation. This service contract will also be used to pressure wash exteriors, engine compartments and undercarriages of service vehicles and equipment such as:

- Brush trucks tractors and trailers
- Automated (refuse) trucks
- Roll-off trucks
- Pick-up trucks
- Service cars

The use of environmentally friendly Green Seal certified cleaning products is a requirement in the specifications. Further, when additional related products become certified, the vendor is required to use those products.

This solicitation was structured in a manner which required bidders to submit a response using group pricing. This bid resulted in a 1.4% decrease over comparable prices for the bids awarded 2012.

As part of the solicitation process and in an effort to increase competition, Business Development and Procurement Services (BDPS) used its procurement system to send out 243 email bid notifications to vendors registered under respective commodities. To further increase competition, BDPS uses historical solicitation information, the internet, and vendor contact information obtained from user departments to contact additional vendors by phone. Additionally, in an effort to secure more bids, notifications were sent by the Business Development and Procurement Services' ResourceLINK Team (RLT) to 25 chambers of commerce, the DFW Minority Business Council and the Women's Business Council – Southwest, to ensure maximum vendor outreach.

#### PRIOR ACTION/REVIEW (COUNCIL, BOARDS, COMMISSIONS)

On June 27, 2012, City Council authorized a three year service agreement for pressure washing of City owned parking lots, vertical surfaces and service vehicles and equipment by Resolution No. 12-1607.

Information about this item will be provided to the Budget, Finance and Audit Committee on October 19, 2015.

#### **FISCAL INFORMATION**

\$1,319,674.84 - Current Funds (subject to annual appropriations)

\$ 51,379.00 - Aviation Current Funds (subject to annual appropriations)

\$ 25,437.60 - Convention and Event Services Current Funds (subject to annual appropriations)

\$ 25,367.00 - Water Utilities Current Funds (subject to annual appropriations)

#### **M/WBE INFORMATION**

- 27 Vendors contacted
- 26 No response
  - 1 Response (Bid)
- 0 Response (No bid)
- 1 Successful

243 - M/WBE and Non-M/WBE vendors were contacted

The recommended awardees have fulfilled the requirements set forth in the Business Inclusion and Development (BID) Plan adopted by Council Resolution No. 08-2826 as amended.

#### ETHNIC COMPOSITION

H and W Cleaning Systems, Inc.

| White Male    | 0 | White Female    | 0 |
|---------------|---|-----------------|---|
| Black Male    | 8 | Black Female    | 3 |
| Hispanic Male | 8 | Hispanic Female | 0 |
| Other Male    | 0 | Other Female    | 0 |

#### Fleet Clean Systems, Inc.

| White Male    | 3 | White Female    | 1 |
|---------------|---|-----------------|---|
| Black Male    | 3 | Black Female    | 3 |
| Hispanic Male | 1 | Hispanic Female | 0 |
| Other Male    | 1 | Other Female    | 0 |

#### **BID INFORMATION**

The following bids were received from solicitation number BQ1510 and were opened on June 18, 2015. This service contract is being awarded to the lowest responsive and responsible bidders by group.

\*Denotes successful bidders

| <u>Bidders</u>  | Address  | <u>Amount</u>  |
|---|--|--|
| *H and W Cleaning Systems, Inc.                       | 605 S. Sherman St.<br>Suite 705L<br>Richardson, TX 75081 | Group 1 - \$1,331,871.44<br>Group 2 - No Bid<br>Group 3 - \$68,045.00  |
| *Fleet Clean Systems,<br>Inc.                         | 4343 Congress Ave.<br>Suite 366<br>Dallas, TX 75219      | Group 1 - No Bid<br>Group 2 - \$21,942.00<br>Group 3 - No Bid          |
| MRM Ultimate Service,<br>LLC dba Ultimate<br>Sweepers | 2640 Northaven Rd.<br>Suite 105<br>Dallas, TX 75229      | Group 1 - \$1,695,292.90<br>Group 2 - No Bid<br>Group 3 - \$497,140.00 |
| DFW Clear Choice<br>Cleaning, Inc.                    | 11363 Denton Dr.<br>Suite 127<br>Dallas, TX 75229        | Group 1 - \$1,507,999.18<br>Group 2 - No Bid<br>Group 3 - \$773,190.00 |
| Fleetwash, Inc.                                       | 11102 Ables Ln.<br>Dallas, TX 75229                      | Non-responsive**   |

\*\*Fleetwash, Inc. was been deemed non-responsive due to not meeting specifications.

#### **OWNERS**

#### H and W Cleaning Systems, Inc.

Le'Wiburne Maurice Williams-King, President

#### Fleet Clean Systems, Inc.

Scott Marr, President

## **BUSINESS INCLUSION AND DEVELOPMENT PLAN SUMMARY**

**PROJECT:** Authorize a three-year service contract to provide pressure washing, scraping, and sweeping of City owned parking lots, sidewalks, vertical surfaces, service vehicles and equipment - H and W Cleaning Systems, Inc. in the amount of \$1,399,917 and Fleet Clean Systems, Inc. in the amount of \$21,942, lowest responsible bidders of four - Total not to exceed \$1,421,859 - Financing: Current Funds (\$1,319,675), Aviation Current Funds (\$51,379), Convention and Event Services Current Funds (\$25,438) and Water Utilities Current Funds (\$25,367) (subject to annual appropriations)

H and W Cleaning Systems, Inc. is a local minority firm, has signed the "Business Inclusion & Development" documentation, and propose to use the following sub-contractors. Fleet Clean Systems, Inc. is a local, non-minority firm, has signed the "Business Inclusion & Development" documentation, and propose to use their own workforce.

PROJECT CATEGORY: Other Services

#### LOCAL/NON-LOCAL CONTRACT SUMMARY

|  | <u>Amount</u>            | Percent          |
|--|--------------------------|------------------|
| Total local contracts<br>Total non-local contracts | \$1,421,858.44<br>\$0.00 | 100.00%<br>0.00% |
| TOTAL CONTRACT                                     | \$1,421,858.44           | 100.00%          |
| LOCAL/NON-LOCAL M/WBE PARTICIP                     | PATION                   |                  |

Local Contractors / Sub-Contractors

| Local   | <b>Certification</b>                               | <u>Amount</u>                                | Percent                  |
|---|--|--|--------------------------|
| H and W Cleaning System, Inc.<br>2M Business Products<br>Master Cleaning Supply, Inc. | BMMB61854N0516<br>IMDB46640Y0516<br>PFMB63898Y0117 | \$1,343,916.44<br>\$14,000.00<br>\$42,000.00 | 94.52%<br>0.98%<br>2.95% |
| Total Minority - Local  |  | \$1,399,916.44                               | 98.46%                   |

Non-Local Contractors / Sub-Contractors

None

#### TOTAL M/WBE CONTRACT PARTICIPATION

|                   | <u>Local</u>   | Percent | Local & Non-Local | Percent |
|-------------------|----------------|---------|-------------------|---------|
| African American  | \$1,343,916.44 | 94.52%  | \$1,343,916.44    | 94.52%  |
| Hispanic American | \$0.00         | 0.00%   | \$0.00            | 0.00%   |
| Asian American    | \$56,000.00    | 3.94%   | \$56,000.00       | 3.94%   |
| Native American   | \$0.00         | 0.00%   | \$0.00            | 0.00%   |
| WBE               | \$0.00         | 0.00%   | \$0.00            | 0.00%   |
| Total             | \$1,399,916.44 | 98.46%  | \$1,399,916.44    | 98.46%  |

#### October 28, 2015

**WHEREAS**, on June 27, 2012, City Council authorized a three year service agreement for pressure washing of City owned parking lots, vertical surfaces and service vehicles and equipment by Resolution No. 12-1607;

#### NOW, THEREFORE,

#### BE IT RESOLVED BY THE CITY COUNCIL OF THE CITY OF DALLAS:

**Section 1.** That the City Manager is authorized to execute a service contract with H and W Cleaning Systems, Inc. (242072) in the amount of \$1,399,916.44 and Fleet Clean Systems, Inc. (VS89172) in the amount of \$21,942.00 for pressure washing, scraping, and sweeping of City owned parking lots, sidewalks, vertical surfaces, service vehicles and equipment for a term of three years in a total amount not to exceed \$1,421,858.44, upon approval as to form by the City Attorney. If the service was bid or proposed on an as needed, unit price basis for performance of specified tasks, payment to H and W Cleaning Systems, Inc. and Fleet Clean Systems, Inc. shall be based only on the amount of the services directed to be performed by the City and properly performed by H and W Cleaning Systems, Inc. and Fleet Clean Systems, Inc.

**Section 2.** That the Chief Financial Officer is hereby authorized to disburse funds in an amount not to exceed \$1,421,858.44 (subject to annual appropriations).

**Section 3.** That this resolution shall take effect immediately from and after its passage in accordance with the provisions of the Charter of the City of Dallas, and it is accordingly so resolved.

#### AGENDA ITEM # 5

| KEY FOCUS AREA:      | E-Gov  |
|----------------------|--|
| AGENDA DATE:         | October 28, 2015   |
| COUNCIL DISTRICT(S): | 7  |
| DEPARTMENT:          | Business Development & Procurement Services<br>Water Utilities |
| CMO:                 | Jeanne Chipperfield, 670-7804<br>Mark McDaniel, 670-3256       |
| MAPSCO:              | 48 J   |

#### **SUBJECT**

Authorize the purchase of a 48-inch check valve - Hugh M. Cunningham, Inc., lowest responsible bidder of four - Not to exceed \$122,500 - Financing: Water Utilities Capital Improvement Funds

#### BACKGROUND

This purchase will provide a 48-inch check valve for Water Utilities' Pumping Division. The Pumping Division is replacing an existing 48-inch check valve at the Jim Miller Pump Station. The check valve is used to control surges within the White Rock transmission line. The current check valve was purchased in 1985 and parts for repairs are no longer obtainable.

As part of the solicitation process and in an effort to increase competition, Business Development and Procurement Services (BDPS) used its procurement system to send out 177 email bid notifications to vendors registered under respective commodities. To further increase competition, BDPS uses historical solicitation information, the internet, and vendor contact information obtained from user departments to contact additional vendors by phone. Additionally, in an effort to secure more bids, notifications were sent by the BDPS' ResourceLINK Team (RLT) to 25 chambers of commerce, the DFW Minority Business Council and the Women's Business Council – Southwest, to ensure maximum vendor outreach.

#### PRIOR ACTION/REVIEW (COUNCIL, BOARDS, COMMISSIONS)

Information about this item will be provided to the Budget, Finance and Audit Committee on October 19, 2015.

#### **FISCAL INFORMATION**

\$122,500.00 - Water Utilities Capital Improvement Funds

#### **M/WBE INFORMATION**

- 33 Vendors contacted
- 33 No response
- 0 Response (Bid)
- 0 Response (No bid)
- 0 Successful

#### 177 - M/WBE and Non-M/WBE vendors were contacted

The recommended awardee has fulfilled the good faith requirements set forth in the Business Inclusion and Development (BID) Plan adopted by Council Resolution No. 08-2826 as amended.

#### **ETHNIC COMPOSITION**

Hugh M. Cunningham, Inc.

| White Male    | 70 | White Female    | 26 |
|---------------|----|-----------------|----|
| Black Male    | 5  | Black Female    | 4  |
| Hispanic Male | 16 | Hispanic Female | 5  |
| Other Male    | 1  | Other Female    | 1  |

#### **BID INFORMATION**

The following bids were received from solicitation number BM1541 and were opened on August 20, 2015. This purchase will be awarded in its entirety to the lowest responsive and responsible bidder.

\*Denotes successful bidder

| <u>Bidders</u>                                  | Address  | <u>Amount</u> |
|---|--|---------------|
| *Hugh M. Cunningham,<br>Inc.                    | 2029 Westgate Dr.<br>Suite # 120<br>Carrollton, TX 75006 | \$122,500.00  |
| Municipal Valve &<br>Equipment Company,<br>Inc. | 4547 Westgrove Dr.<br>Addison, TX 75001                  | \$142,000.00  |

#### **BID INFORMATION (Continued)**

| <b>Bidders</b>                                  | <u>Address</u>   | <u>Amount</u>    |
|---|--|------------------|
| ShoJonn, LLC dba<br>Johnson Sales<br>Associates | 14140 Midway Rd.<br>Suite # 206<br>Farmers Branch, TX 75244  | \$157,210.00     |
| Water Technology<br>Resources, Inc.             | 9201 E. Bloomington Fwy.<br>Suite Z<br>Bloomington, MN 55420 | Non-responsive** |

\*\*Water Technology Resources, Inc. was deemed non-responsive due to not meeting bid specifications.

#### <u>OWNER</u>

#### Hugh M. Cunningham, Inc.

David A. Cunningham, President Dan Townsend, Vice President D'Lissa V. Cunningham, Treasurer

## **BUSINESS INCLUSION AND DEVELOPMENT PLAN SUMMARY**

**PROJECT:** Authorize the purchase of a 48-inch check valve - Hugh M. Cunningham, Inc., lowest responsible bidder of four - Not to exceed \$122,500 - Financing: Water Utilities Capital Improvement Funds

Hugh M. Cunningham, Inc. is a local, non-minority firm, has signed the "Business Inclusion & Development" documentation, and proposes to use their own workforce. PROJECT CATEGORY: Goods

#### LOCAL/NON-LOCAL CONTRACT SUMMARY

|  | Amount                 | Percent          |
|--|------------------------|------------------|
| Total local contracts<br>Total non-local contracts | \$122,500.00<br>\$0.00 | 100.00%<br>0.00% |
| TOTAL CONTRACT                                     | \$122,500.00           | 100.00%          |

LOCAL/NON-LOCAL M/WBE PARTICIPATION

Local Contractors / Sub-Contractors

None

Non-Local Contractors / Sub-Contractors

None

#### TOTAL M/WBE CONTRACT PARTICIPATION

|                   | <u>Local</u> | <b>Percent</b> | Local & Non-Local | Percent |
|-------------------|--------------|----------------|-------------------|---------|
| African American  | \$0.00       | 0.00%          | \$0.00            | 0.00%   |
| Hispanic American | \$0.00       | 0.00%          | \$0.00            | 0.00%   |
| Asian American    | \$0.00       | 0.00%          | \$0.00            | 0.00%   |
| Native American   | \$0.00       | 0.00%          | \$0.00            | 0.00%   |
| WBE               | \$0.00       | 0.00%          | \$0.00            | 0.00%   |
| Total             | \$0.00       | 0.00%          | \$0.00            | 0.00%   |

October 28, 2015

#### BE IT RESOLVED BY THE CITY COUNCIL OF THE CITY OF DALLAS:

**Section 1.** That the purchase of a 48-inch check valve is authorized with Hugh M. Cunningham, Inc. (094131) in an amount not to exceed \$122,500.00.

**Section 2.** That the Purchasing Agent is authorized, upon appropriate requisition, to issue a purchase order for a 48-inch check valve. If a formal contract is required for this purchase instead of a purchase order, the City Manager is authorized to execute the contract upon approval as to form by the City Attorney.

**Section 3.** That the Chief Financial Officer is hereby authorized to disburse funds from the following appropriation, in an amount not to exceed \$122,500.00:

| FUND | DEPT | <u>UNIT</u> | <u>OBJECT</u> | ENCUMBRANCE    | <u>AMOUNT</u> |
|------|------|-------------|---------------|----------------|---------------|
| 3115 | DWU  | PW40        | 4420          | CT-DWU7AI300CP | \$122,500.00  |

**Section 4.** That this resolution shall take effect immediately from and after its passage in accordance with the provisions of the Charter of the City of Dallas, and it is accordingly so resolved.

#### AGENDA ITEM # 7

| KEY FOCUS AREA:      | E-Gov  |
|----------------------|--|
| AGENDA DATE:         | October 28, 2015   |
| COUNCIL DISTRICT(S): | All  |
| DEPARTMENT:          | Business Development & Procurement Services<br>Water Utilities |
| CMO:                 | Jeanne Chipperfield, 670-7804<br>Mark McDaniel, 670-3256       |
| MAPSCO:              | N/A  |

#### **SUBJECT**

Authorize a three-year master agreement for replacement belts for specialized Water Utilities' machinery - National Filter Media dba Filter Belts, lowest responsible bidder of three - Not to exceed \$326,580 - Financing: Water Utilities Current Funds

#### BACKGROUND

This action does not encumber funds; the purpose of a master agreement is to establish firm pricing for goods for a specific term, which are ordered on an as needed basis.

This master agreement will provide replacement belts of various types and sizes for specialized Water Utility (DWU) machinery used to maintain current water and wastewater treatment plant operations. This agreement enables DWU to acquire and stock the replacement belts with minimal delay, reducing the likelihood of service interruption to customers. The belts perform various functions, one such function is the use of porous weave belts to separate waste solids from liquid during the de-watering of sludge.

Water Utilities treats approximately 170.4 billion gallons of water and 65.8 billion gallons of wastewater per year.

As part of the solicitation process and in an effort to increase competition, Business Development and Procurement Services (BDPS) used its procurement system to send out 529 email bid notifications to vendors registered under respective commodities.

#### **BACKGROUND (Continued)**

To further increase competition, BDPS uses historical solicitation information, the internet, and vendor contact information obtained from user departments to contact additional vendors by phone. Additionally, in an effort to secure more bids, notifications were sent by the BDPS' ResourceLINK Team (RLT) to 25 chambers of commerce, the DFW Minority Business Council and the Women's Business Council – Southwest, to ensure maximum vendor outreach.

#### PRIOR ACTION/REVIEW (COUNCIL, BOARDS, COMMISSIONS)

Information about this item will be provided to the Budget, Finance and Audit Committee on October 19, 2015.

#### **FISCAL INFORMATION**

\$326,580.00 - Water Utilities Current Funds

#### **M/WBE INFORMATION**

58 - Vendors contacted

- 58 No response
- 0 Response (Bid)
- 0 Response (No bid)
- 0 Successful
- 529 M/WBE and Non-M/WBE vendors were contacted

The recommended awardee has fulfilled the good faith requirements set forth in the Business Inclusion and Development (BID) Plan adopted by Council Resolution No. 08-2826 as amended.

#### **ETHNIC COMPOSITION**

National Filter Media dba Filter Belts

| White Male    | 21 | White Female    | 10 |
|---------------|----|-----------------|----|
| Black Male    | 0  | Black Female    | 0  |
| Hispanic Male | 0  | Hispanic Female | 0  |
| Other Male    | 0  | Other Female    | 0  |

#### **BID INFORMATION**

The following bids were received from solicitation number BM1535 and were opened on July 16, 2015. This master agreement is being awarded in its entirety to the lowest responsive and responsible bidder.

\*Denotes successful bidder

| <u>Bidders</u>                             | Address   | <u>Amount</u> |
|--|---|---------------|
| *National Filter Media dba<br>Filter Belts | 12 Winada Dr.<br>Winthrop, ME 04364             | \$326,580.00  |
| GMS Filtration, Inc.                       | 140 Joe R. McCrary Rd.<br>Fall Branch, TN 37656 | \$374,119.90  |
| Andritz Separation,<br>Inc.                | 1010 Commercial Blvd. S<br>Arlington, TX 76001  | \$440,421.10  |

### <u>OWNER</u>

#### National Filter Media dba Filter Belts

John R. Eugster, President Jim R. Smith, Vice President

### **BUSINESS INCLUSION AND DEVELOPMENT PLAN SUMMARY**

**PROJECT:** Authorize a three-year master agreement for replacement belts for specialized Water Utilities' machinery - National Filter Media dba Filter Belts, lowest responsible bidder of three - Not to exceed \$326,580 - Financing: Water Utilities Current Funds

National Filter Media dba Filter Belts is a non-local, non-minority firm, has signed the "Business Inclusion & Development" documentation, and proposes to use their own workforce.

PROJECT CATEGORY: Goods

#### LOCAL/NON-LOCAL CONTRACT SUMMARY

|  | Amount                 | Percent          |
|--|------------------------|------------------|
| Total local contracts<br>Total non-local contracts | \$0.00<br>\$326,580.00 | 0.00%<br>100.00% |
| TOTAL CONTRACT                                     | \$326,580.00           | 100.00%          |

LOCAL/NON-LOCAL M/WBE PARTICIPATION

Local Contractors / Sub-Contractors

None

Non-Local Contractors / Sub-Contractors

None

#### TOTAL M/WBE CONTRACT PARTICIPATION

|                   | <u>Local</u> | Percent | Local & Non-Local | Percent |
|-------------------|--------------|---------|-------------------|---------|
| African American  | \$0.00       | 0.00%   | \$0.00            | 0.00%   |
| Hispanic American | \$0.00       | 0.00%   | \$0.00            | 0.00%   |
| Asian American    | \$0.00       | 0.00%   | \$0.00            | 0.00%   |
| Native American   | \$0.00       | 0.00%   | \$0.00            | 0.00%   |
| WBE               | \$0.00       | 0.00%   | \$0.00            | 0.00%   |
| Total             | \$0.00       | 0.00%   | \$0.00            | 0.00%   |

#### October 28, 2015

#### BE IT RESOLVED BY THE CITY COUNCIL OF THE CITY OF DALLAS:

**Section 1.** That a master agreement for the purchase of replacement belts for specialized Water Utilities' machinery is authorized with National Filter Media dba Filter Belts (359380) for a term of three years in an amount not to exceed \$326,580.00.

**Section 2.** That the Purchasing Agent is authorized, upon appropriate request and documented need by a user department, to issue a purchase order for replacement belts for specialized Water Utilities' machinery. If a written contract is required or requested for any or all purchases for replacement belts for specialized Water Utilities' machinery under the master agreement instead of individual purchase orders, the City Manager is authorized to execute the contract upon approval as to form by the City Attorney.

**Section 3.** That the Chief Financial Officer is hereby authorized to disburse funds in an amount not to exceed \$326,580.00.

**Section 4.** That this resolution shall take effect immediately from and after its passage in accordance with the provisions of the Charter of the City of Dallas, and it is accordingly so resolved.

#### AGENDA ITEM # 51

| KEY FOCUS AREA:      | Public Safety  |
|----------------------|--|
| AGENDA DATE:         | October 28, 2015   |
| COUNCIL DISTRICT(S): | All  |
| DEPARTMENT:          | Business Development & Procurement Services<br>Aviation<br>Fire<br>Park & Recreation<br>Street Services<br>Trinity Watershed Management<br>Water Utilities                   |
| CMO:                 | Jeanne Chipperfield, 670-7804<br>Ryan S. Evans, 671-9837<br>Eric Campbell, 670-3255<br>Willis Winters, 670-4071<br>Jill A. Jordan, P.E., 670-5299<br>Mark McDaniel, 670-3256 |
| MAPSCO:              | N/A  |

#### **SUBJECT**

Authorize a three-year master agreement for saw blades - Simba Industries in the amount of \$209,437, Desert Diamond Industries in the amount of \$194,796, Dunard Government Services, LLC in the amount of \$11,468, HD Supply Construction & Industrial White Cap in the amount of \$12,658 or \$11,896 (Tie Bid – Line 8), Simba Industries (Alternate) in the amount of \$3,984 or \$3,222 (Tie Bid – Line 8) and Root Brothers Manufacturing & Supply in the amount of \$2,773, Iowest responsible bidders of seven - Total not to exceed \$434,354 - Financing: Current Funds (\$368,957), Aviation Current Funds (\$29,943), Water Utilities Current Funds (\$29,786) and Stormwater Drainage Management Current Funds (\$5,668)

#### BACKGROUND

This action does not encumber funds; the purpose of a master agreement is to establish firm pricing for goods, for a specific term, which are ordered on an as needed basis.

#### BACKGROUND (Continued)

This master agreement will provide for the purchase of various types of saw blades. Blades under this agreement will be utilized throughout the City to cut various types of material such as:

- Concrete
- Asphalt
- Wood
- Iron

Additionally, Fire-Rescue has 150 pieces of front line equipment that utilize saw blades to ventilate roofs of burning structures and cut through security bars or other construction materials during emergency response.

This solicitation was structured in a manner which required bidders to submit a response using unit pricing. This bid resulted in a 2% increase on comparable unit prices for the bids awarded in 2012.

As part of the solicitation process and in an effort to increase competition, Business Development and Procurement Services (BDPS) used its procurement system to send out 372 email bid notifications to vendors registered under respective commodities. To further increase competition, BDPS uses historical solicitation information, the internet, and vendor contact information obtained from user departments to contact additional vendors by phone. Additionally, in an effort to secure more bids, notifications were sent by the BDPS' ResourceLINK Team (RLT) to 25 chambers of commerce, the DFW Minority Business Council and the Women's Business Council - Southwest, to ensure maximum vendor outreach.

#### PRIOR ACTION/REVIEW (COUNCIL, BOARDS, COMMISSIONS)

On August 8, 2012, City Council authorized a three-year master agreement for saw blades by Resolution No. 12-1894.

Information about this item will be provided to the Budget, Finance and Audit Committee on October 19, 2015.

#### **FISCAL INFORMATION**

- \$368,956.62 Current Funds
- \$ 29,943.00 Aviation Current Funds
- \$ 29,785.99 Water Utilities Current Funds
- \$ 5,667.95 Stormwater Drainage Management Current Funds

#### **M/WBE INFORMATION**

- 59 Vendors contacted
- 57 No response
- 2 Response (Bid)
- 0 Response (No Bid)
- 2 Successful

372 M/WBE and Non-M/WBE vendors were contacted

The recommended awardees have fulfilled the good faith requirements set forth in the Business Inclusion and Development (BID) Plan adopted by Council Resolution No. 08-2826 as amended.

#### **ETHNIC COMPOSITION**

#### Simba Industries

| White Male         | 5               | White Female    | 4 |
|--------------------|-----------------|-----------------|---|
| Black Male         | 0               | Black Female    | 0 |
| Hispanic Male      | 0               | Hispanic Female | 0 |
| Other Male         | 0               | Other Female    | 0 |
| Desert Diamond Ind | <u>dustries</u> |                 |   |
| White Male         | 4               | White Female    | 1 |
| Black Male         | 1               | Black Female    | 0 |

| Hispanic Male | 0 | Hispanic Female | 0 |
|---------------|---|-----------------|---|
| Other Male    | 0 | Other Female    | 0 |

#### **Dunard Government Services, LLC**

| White Male    | 1 | White Female    | 0 |
|---------------|---|-----------------|---|
| Black Male    | 0 | Black Female    | 0 |
| Hispanic Male | 0 | Hispanic Female | 0 |
| Other Male    | 0 | Other Female    | 0 |

#### HD Supply Construction & Industrial White Cap

| White Male    | 9  | White Female    | 2 |
|---------------|----|-----------------|---|
| Black Male    | 9  | Black Female    | 0 |
| Hispanic Male | 11 | Hispanic Female | 0 |
| Other Male    | 0  | Other Female    | 0 |

#### **ETHNIC COMPOSITION (Continued)**

#### Root Brothers Manufacturing & Supply

| White Male    | 1 | White Female    | 1 |
|---------------|---|-----------------|---|
| Black Male    | 0 | Black Female    | 0 |
| Hispanic Male | 1 | Hispanic Female | 0 |
| Other Male    | 0 | Other Female    | 0 |

#### **BID INFORMATION**

The following bids were received from solicitation number BT1508 and were opened on April 23, 2015. This master agreement is being awarded to the lowest responsive responsible bidders by line. Information related to this solicitation is available upon request.

\*Denotes successful bidders

| <u>Bidders</u>                                    | <u>Address</u>   | Amount of Bid  |
|---|--|----------------|
| *Simba Industries                                 | 753 Port America PI.<br>Suite 210<br>Grapevine, TX 76051 | Multiple Lines |
| *Desert Diamond Industries                        | 2799 E. Tropicana Ave.<br>Suite G<br>Las Vegas, NV 89121 | Multiple Lines |
| *Dunard Government<br>Services, LLC               | 4118 Bolton Overlook<br>Woodbridge, VA 22192             | Multiple Lines |
| *HD Supply Construction &<br>Industrial White Cap | 2037 E. Lancaster Ave.<br>Fort Worth, TX 76103           | Multiple Lines |
| *Root Brothers Manufacturing<br>& Supply          | 11910 Shiloh Rd.<br>Suite 100<br>Dallas, TX 75228        | Multiple Lines |
| MK Diamond Products, Inc.                         | 1315 Storm Pkwy.<br>Torrance, CA 90509                   | Multiple Lines |
| *Simba Industries<br>(Alternate)                  | 753 Port America PI.<br>Suite 210<br>Grapevine, TX 76051 | Multiple Lines |

#### **OWNERS**

#### **Simba Industries**

Vickie L. Kasten, President

#### **Desert Diamond Industries**

Nicholas Mione, President

#### **Dunard Government Services, LLC**

Monte E. Dunard, President

#### HD Supply Construction & Industrial White Cap

John Stegeman, President Evan Levitt, Chief Financial Officer Dan McDevitt, Secretary Joe Deangelo, Chief Executive Officer

#### **Root Brothers Manufacturing & Supply**

David Root, President Gary Root, Vice President Aaron Root, Secretary

### **BUSINESS INCLUSION AND DEVELOPMENT PLAN SUMMARY**

**PROJECT:** Authorize a three-year master agreement for saw blades - Simba Industries in the amount of \$209,437, Desert Diamond Industries in the amount of \$194,796, Dunard Government Services, LLC in the amount of \$11,468, HD Supply Construction & Industrial White Cap in the amount of \$12,658 or \$11,896 (Tie Bid – Line 8), Simba Industries (Alternate) in the amount of \$3,984 or \$3,222 (Tie Bid – Line 8) and Root Brothers Manufacturing & Supply in the amount of \$2,773, lowest responsible bidders of seven - Total not to exceed \$434,354 - Financing: Current Funds (\$368,957), Aviation Current Funds (\$29,943), Water Utilities Current Funds (\$29,786) and Stormwater Drainage Management Current Funds (\$5,668)

Simba Industries is a local, minority firm, has signed the "Business Inclusion & Development" documentation, and proposes to use their own workforce. Root Brothers Manufacturing & Supply and HD Supply Construction & Industrial White Cap are local, non-minority firms, have signed the "Business Inclusion & Development" documentation, and propose to use their own workforces. Desert Diamond Industries and Dunard Government Services, LLC are non-local, non-minority firms, have signed the "Business Inclusion & Development" documentation, and propose to use their own workforces.

PROJECT CATEGORY: Goods

#### LOCAL/NON-LOCAL CONTRACT SUMMARY

|                           | Amount       | Percent |
|---------------------------|--------------|---------|
| Total local contracts     | \$228,089.56 | 52.51%  |
| Total non-local contracts | \$206,264.00 | 47.49%  |
| TOTAL CONTRACT            | \$434,353.56 | 100.00% |

#### LOCAL/NON-LOCAL M/WBE PARTICIPATION

Local Contractors / Sub-Contractors

| Local                  | <b>Certification</b> | <u>Amount</u> | Percent |
|------------------------|----------------------|---------------|---------|
| Simba Industries       | WFWB62220N0616       | \$213,420.74  | 93.57%  |
| Total Minority - Local |                      | \$213,420.74  | 93.57%  |

Non-Local Contractors / Sub-Contractors

None

#### TOTAL M/WBE CONTRACT PARTICIPATION

|                   | <u>Local</u> | <b>Percent</b> | Local & Non-Local | Percent |
|-------------------|--------------|----------------|-------------------|---------|
| African American  | \$0.00       | 0.00%          | \$0.00            | 0.00%   |
| Hispanic American | \$0.00       | 0.00%          | \$0.00            | 0.00%   |
| Asian American    | \$0.00       | 0.00%          | \$0.00            | 0.00%   |
| Native American   | \$0.00       | 0.00%          | \$0.00            | 0.00%   |
| WBE               | \$213,420.74 | 93.57%         | \$213,420.74      | 49.14%  |
| Total             | \$213,420.74 | 93.57%         | \$213,420.74      | 49.14%  |

### **BUSINESS INCLUSION AND DEVELOPMENT PLAN SUMMARY**

**PROJECT:** Authorize a three-year master agreement for saw blades - Simba Industries in the amount of \$209,437, Desert Diamond Industries in the amount of \$194,796, Dunard Government Services, LLC in the amount of \$11,468, HD Supply Construction & Industrial White Cap in the amount of \$12,658 or \$11,896 (Tie Bid – Line 8), Simba Industries (Alternate) in the amount of \$3,984 or \$3,222 (Tie Bid – Line 8) and Root Brothers Manufacturing & Supply in the amount of \$2,773, lowest responsible bidders of seven - Total not to exceed \$434,354 - Financing: Current Funds (\$368,957), Aviation Current Funds (\$29,943), Water Utilities Current Funds (\$29,786) and Stormwater Drainage Management Current Funds (\$5,668)

Simba Industries is a local, minority firm, has signed the "Business Inclusion & Development" documentation, and proposes to use their own workforce. Root Brothers Manufacturing & Supply and HD Supply Construction & Industrial White Cap are local, non-minority firms, have signed the "Business Inclusion & Development" documentation, and propose to use their own workforces. Desert Diamond Industries and Dunard Government Services, LLC are non-local, non-minority firms, have signed the "Business Inclusion & Development" documentation, and propose to use their own workforces.

PROJECT CATEGORY: Goods

#### LOCAL/NON-LOCAL CONTRACT SUMMARY

|                           | Amount       | Percent |
|---------------------------|--------------|---------|
| Total local contracts     | \$228,089.56 | 52.51%  |
| Total non-local contracts | \$206,264.00 | 47.49%  |
| TOTAL CONTRACT            | \$434,353.56 | 100.00% |

#### LOCAL/NON-LOCAL M/WBE PARTICIPATION

Local Contractors / Sub-Contractors

| Local                  | <b>Certification</b> | <u>Amount</u> | Percent |
|------------------------|----------------------|---------------|---------|
| Simba Industries       | WFWB62220N0616       | \$212,658.44  | 93.23%  |
| Total Minority - Local |                      | \$212,658.44  | 93.23%  |

Non-Local Contractors / Sub-Contractors

None

#### TOTAL M/WBE CONTRACT PARTICIPATION

|                   | <u>Local</u> | <b>Percent</b> | Local & Non-Local | Percent |
|-------------------|--------------|----------------|-------------------|---------|
| African American  | \$0.00       | 0.00%          | \$0.00            | 0.00%   |
| Hispanic American | \$0.00       | 0.00%          | \$0.00            | 0.00%   |
| Asian American    | \$0.00       | 0.00%          | \$0.00            | 0.00%   |
| Native American   | \$0.00       | 0.00%          | \$0.00            | 0.00%   |
| WBE               | \$212,658.44 | 93.23%         | \$212,658.44      | 48.96%  |
| Total             | \$212,658.44 | 93.23%         | \$212,658.44      | 48.96%  |

#### October 28, 2015

**WHEREAS,** on August 8, 2012, City Council authorized a three-year master agreement for saw blades by Resolution No. 12-1894;

#### NOW, THEREFORE,

#### BE IT RESOLVED BY THE CITY COUNCIL OF THE CITY OF DALLAS:

**Section 1.** That a master agreement for the purchase of saw blades is authorized with Simba Industries (519720) in the amount of \$209,436.43, Desert Diamond Industries (VS0000063842) in the amount of \$194,796.00, Dunard Government Services, LLC (VS0000074164) in the amount of \$11,468.00, HD Supply Construction & Industrial White Cap (518381) in the amount of \$12,658.40 or \$11,896.10 (Tie Bid - Line 8), Simba Industries (Alternate) (519720) in the amount of \$3,984.31 or \$3,222.01 (Tie Bid - Line 8) and Root Brothers Manufacturing & Supply (VC14754) in the amount of \$2,772.72, for a term of three years in a total amount not to exceed \$434,353.56.

**Section 2.** That the Purchasing Agent is authorized, upon appropriate request and documented need by a user department, to issue a purchase order for saw blades. If a written contract is required or requested for any or all purchases of saw blades under the master agreement instead of individual purchase orders, the City Manager is authorized to execute the contract upon approval as to form by the City Attorney.

**Section 3.** That the Chief Financial Officer is hereby authorized to disburse funds in an amount not to exceed \$434,353.56.

**Section 4.** That this resolution shall take effect immediately from and after its passage in accordance with the provisions of the Charter of the City of Dallas, and it is accordingly so resolved.