AUGUST 8, 2017 CITY COUNCIL BUDGET BRIEFING AGENDA CERTIFICATION

This certification is given pursuant to Chapter XI, Section 9 of the City Charter for the City Council Budget Briefing Agenda dated August 8, 2017. We hereby certify, as to those contracts, agreements, or other obligations on this Agenda authorized by the City Council for which expenditures of money by the City are required, that all of the money required for those contracts, agreements, and other obligations is in the City treasury to the credit of the fund or funds from which the money is to be drawn, as required and permitted by the City Charter, and that the money is not appropriated for any other purpose.

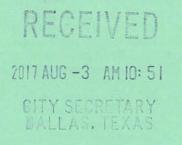
T.C. Broadnax City Manager

2017

M.El

Elizabeth Reich Chief Financial Officer

2017





COUNCIL BUDGET BRIEFING AGENDA

August 8, 2017 Date

(For General Information and Rules of Courtesy, Please See Opposite Side.) (La Información General Y Reglas De Cortesía Que Deben Observarse Durante Las Asambleas Del Consejo Municipal Aparecen En El Lado Opuesto, Favor De Leerlas.)

General Information

The Dallas City Council regularly meets on Wednesdays beginning at 9:00 a.m. in the Council Chambers, 6th floor, City Hall, 1500 Marilla. Council agenda meetings are broadcast live on WRR-FM radio (101.1 FM) and on Time Warner City Cable Channel 16. Briefing meetings are held the first and third Wednesdays of each month. Council agenda (voting) meetings are held on the second and fourth Wednesdays. Anyone wishing to speak at a meeting should sign up with the City Secretary's Office by calling (214) 670-3738 by 5:00 p.m. of the last regular business day preceding the meeting. Citizens can find out the name of their representative and their voting district by calling the City Secretary's Office.

If you need interpretation in Spanish language, please contact the City Secretary's Office at 214-670-3738 with a 48 hour advance notice.

Sign interpreters are available upon request with a 48-hour advance notice by calling (214) 670-3738 V/TDD. The City of Dallas is committed to compliance with the Americans with Disabilities Act. *The Council agenda is available in alternative formats upon request*.

If you have any questions about this agenda or comments or complaints about city services, call 311.

Rules of Courtesy

City Council meetings bring together citizens of many varied interests and ideas. To insure fairness and orderly meetings, the Council has adopted rules of courtesy which apply to all members of the Council, administrative staff, news media, citizens and visitors. These procedures provide:

- That no one shall delay or interrupt the proceedings, or refuse to obey the orders of the presiding officer.
- All persons should refrain from private conversation, eating, drinking and smoking while in the Council Chamber.
- Posters or placards must remain outside the Council Chamber.
- No cellular phones or audible beepers allowed in Council Chamber while City Council is in session.

"Citizens and other visitors attending City Council meetings shall observe the same rules of propriety, decorum and good conduct applicable to members of the City Council. Any person making personal, impertinent, profane or slanderous remarks or who becomes boisterous while addressing the City Council or while attending the City Council meeting shall be removed from the room if the sergeant-at-arms is so directed by the presiding officer, and the person shall be barred from further audience before the City Council during that session of the City Council. If the presiding officer fails to act, any member of the City Council may move to require enforcement of the rules, and the affirmative vote of a majority of the City Council shall require the presiding officer to act." Section 3.3(c) of the City Council Rules of Procedure.

Información General

El Ayuntamiento de la Ciudad de Dallas se reúne regularmente los miércoles en la Cámara del Ayuntamiento en el sexto piso de la Alcaldía, 1500 Marilla, a las 9 de la mañana. Las reuniones informativas se llevan a cabo el primer y tercer miércoles del mes. Estas audiencias se transmiten en vivo por la estación de radio WRR-FM 101.1 y por cablevisión en la estación *Time Warner City Cable* Canal 16. El Ayuntamiento Municipal se reúne el segundo y cuarto miércoles del mes para tratar asuntos presentados de manera oficial en la agenda para su aprobación. Toda persona que desee hablar durante la asamblea del Ayuntamiento, debe inscribirse llamando a la Secretaría Municipal al teléfono (214) 670-3738, antes de las 5:00 pm del último día hábil anterior a la reunión. Para enterarse del nombre de su representante en el Ayuntamiento Municipal y el distrito donde usted puede votar, favor de llamar a la Secretaría Municipal.

Si necesita interpretación en idioma español, por favor comuníquese con la oficina de la Secretaria del Ayuntamiento al 214-670-3738 con notificación de 48 horas antes.

Intérpretes para personas con impedimentos auditivos están disponibles si lo solicita con 48 horas de anticipación llamando al (214) 670-3738 (aparato auditivo V/TDD). La Ciudad de Dallas está comprometida a cumplir con el decreto que protege a las personas con impedimentos, *Americans with Disabilities Act. La agenda del Ayuntamiento está disponible en formatos alternos si lo solicita*.

Si tiene preguntas sobre esta agenda, o si desea hacer comentarios o presentar quejas con respecto a servicios de la Ciudad, llame al 311.

Reglas de Cortesía

Las asambleas del Ayuntamiento Municipal reúnen a ciudadanos de diversos intereses e ideologías. Para asegurar la imparcialidad y el orden durante las asambleas, el Ayuntamiento ha adoptado ciertas reglas de cortesía que aplican a todos los miembros del Ayuntamiento, al personal administrativo, personal de los medios de comunicación, a los ciudadanos, y a visitantes. Estos reglamentos establecen lo siguiente:

- Ninguna persona retrasará o interrumpirá los procedimientos, o se negará a obedecer las órdenes del oficial que preside la asamblea.
- Todas las personas deben de abstenerse de entablar conversaciones, comer, beber y fumar dentro de la cámara del Ayuntamiento.
- Anuncios y pancartas deben permanecer fuera de la cámara del Ayuntamiento.
- No se permite usar teléfonos celulares o enlaces electrónicos (pagers) audibles en la cámara del Ayuntamiento durante audiencias del Ayuntamiento Municipal.

"Los ciudadanos y visitantes presentes durante las asambleas del Ayuntamiento Municipal deben de obedecer las mismas reglas de comportamiento, decoro y buena conducta que se aplican a los miembros del Ayuntamiento Municipal. Cualquier persona que haga comentarios impertinentes, utilice vocabulario obsceno o difamatorio, o que al dirigirse al Ayuntamiento lo haga en forma escandalosa, o si causa disturbio durante la asamblea del Ayuntamiento Municipal, será expulsada de la cámara si el oficial que esté presidiendo la asamblea así lo ordena. Además, se le prohibirá continuar participando en la audiencia ante el Ayuntamiento Municipal. Si el oficial que preside la asamblea no toma acción, cualquier otro miembro del Ayuntamiento Municipal puede tomar medidas para hacer cumplir las reglas establecidas, y el voto afirmativo de la mayoría del Ayuntamiento Municipal precisará al oficial que esté presidiendo la sesión a tomar acción." Según la sección 3.3(c) de las reglas de procedimientos del Ayuntamiento.

Handgun Prohibition Notice for Meetings of Governmental Entities

"Pursuant to Section 30.06, Penal Code (trespass by license holder with a concealed handgun), a person licensed under Subchapter H, Chapter 411, Government Code (handgun licensing law), may not enter this property with a concealed handgun."

"De acuerdo con la sección 30.06 del código penal (ingreso sin autorización de un titular de una licencia con una pistol oculta), una persona con licencia según el subcapítulo h, capítulo 411, código del gobierno (ley sobre licencias para portar pistolas), no puede ingresar a esta propiedad con una pistola oculta."

"Pursuant to Section 30.07, Penal Code (trespass by license holder with an openly carried handgun), a person licensed under Subchapter H, Chapter 411, Government Code (handgun licensing law), may not enter this property with a handgun that is carried openly."

"De acuerdo con la sección 30.07 del código penal (ingreso sin autorización de un titular de una licencia con una pistola a la vista), una persona con licencia según el subcapítulo h, capítulo 411, código del gobierno (ley sobre licencias para portar pistolas), no puede ingresar a esta propiedad con una pistola a la vista."

AGENDA CITY COUNCIL BUDGET BRIEFING TUESDAY, AUGUST 8, 2017 CITY HALL 1500 MARILLA STREET DALLAS, TEXAS 75201 9:00 A.M.

9:00	am	Invocation and Pledge of Allegiance	6ES
<u>BRIE</u>	FINGS		6ES
A.	The F	iscal Year 2017-18 Annual Budget	

Adjournment

The above schedule represents an estimate of the order for the indicated briefings and is subject to change at any time. Current agenda information may be obtained by calling (214) 670-3100 during working hours.

Note: An expression of preference or a preliminary vote may be taken by the Council on any of the briefing items.

EXECUTIVE SESSION NOTICE

A closed executive session may be held if the discussion of any of the above agenda items concerns one of the following:

- 1. seeking the advice of its attorney about pending or contemplated litigation, settlement offers, or any matter in which the duty of the attorney to the City Council under the Texas Disciplinary Rules of Professional Conduct of the State Bar of Texas clearly conflicts with the Texas Open Meetings Act. [Tex, Govt. Code §551.071]
- 2. deliberating the purchase, exchange, lease, or value of real property if deliberation in an open meeting would have a detrimental effect on the position of the city in negotiations with a third person. [Tex. Govt. Code §551.072]
- 3. deliberating a negotiated contract for a prospective gift or donation to the city if deliberation in an open meeting would have a detrimental effect on the position of the city in negotiations with a third person. [Tex. Govt. Code §551.073]
- 4. deliberating the appointment, employment, evaluation, reassignment, duties, discipline, or dismissal of a public officer or employee; or to hear a complaint or charge against an officer or employee unless the officer or employee who is the subject of the deliberation or hearing requests a public hearing. [Tex. Govt. Code §551.074]
- 5. deliberating the deployment, or specific occasions for implementation, of security personnel or devices. [Tex. Govt. Code §551.076]
- 6. discussing or deliberating commercial or financial information that the city has received from a business prospect that the city seeks to have locate, stay or expand in or near the city and with which the city is conducting economic development negotiations; or deliberating the offer of a financial or other incentive to a business prospect. [Tex Govt. Code §551.086]

Memorandum

DATE August 4, 2017

TO Honorable Mayor and Members of the City Council

SUBJECT The Fiscal Year 2017-18 Annual Budget

On Tuesday, August 8, 2017, T.C. Broadnax, Jack Ireland, and I will brief the Council on the Fiscal Year 2017-18 Annual Budget. Presentation materials have been attached for your review.

Please let me know if you have any questions.

M. Elizabeth Reich

M. Elizabeth Reich Chief Financial Officer

c: T.C. Broadnax, City Manager Larry Casto, City Attorney Craig D. Kinton, City Auditor Rosa A. Rios, City Secretary Daniel F. Solis, Administrative Judge Kimberly Bizor Tolbert, Chief of Staff to the City Manager Majed A. Al-Ghafry, Assistant City Manager Raquel Favela, Chief of Economic Development & Neighborhood Services Jo M. (Jody) Puckett, P.E., Assistant City Manager (Interim) Jon Fortune, Assistant City Manager Joey Zapata, Assistant City Manager Nadia Chandler Hardy, Chief of Community Services Theresa O'Donnell, Chief of Resilience Directors and Assistant Directors



Fiscal Year 2017-18 Annual Budget

August 8, 2017

T.C. Broadnax City Manager

Elizabeth Reich Chief Financial Officer

Jack Ireland, Director Office of Budget




Briefing Outline

- Provide overview of the FY 2017-18 proposed and FY 2018-19 planned budgets
- Review General Fund revenue, expense, capital, and debt service
- Review Enterprise Fund budgets
- Provide list of next steps

Government Performance and Financial Management





Budget reflects commitment to strong City government and provides framework to use resources to put <u>Service First</u>

Government Performance and Financial Management

- FY 2017-18 proposed and FY 2018-19 planned budgets are both balanced and total between \$3.1 and \$3.2 billion each
- Budget addresses six strategic areas to meet citizen needs
 - 1. Public Safety
 - 2. Mobility Solutions, Infrastructure, and Sustainability
 - 3. Economic and Neighborhood Vitality
 - 4. Human and Social Needs
 - 5. Quality of Life
 - 6. Government Performance and Financial Management

4

- Biennial budget is focused on long-term fiscal sustainability
- Budget priorities are based on community input and City Council direction
- Most services will continue over the next two years with no significant reductions in service levels and no increase in City property tax rate
- Several priority areas will be increased or enhanced



- Examples of areas that have been addressed or enhanced through the proposed budget include:
 - Police and Fire uniform pension, pay, and recruitment
 - EMS (ambulance) response capacity
 - Street condition
 - Maintenance of City buildings
 - Substandard structures and illegal land use
 - Animal services
 - Service for those experiencing homelessness
 - Service for aging population
 - Library hours
 - Access to City Hall



6

Expenditure	FY 2016-17 Amended	FY 2017-18 Proposed	FY 2018-19 Planned
General Fund	\$1,239,517,710	\$1,278,846,913	\$1,324,651,700
Aviation	108,040,992	127,028,405	134,895,621
Convention and Event Services	96,403,076	97,787,266	101,388,912
Municipal Radio	2,032,482	2,051,318	2,086,407
Sanitation Services	95,946,054	102,279,097	104,082,739
Storm Drainage Management	53,007,769	55,936,837	58,436,837
Sustainable Development and Construction	36,090,295	32,376,190	32,492,994
Water Utilities	657,464,737	667,471,388	687,671,388
Debt Service	261,865,145	267,322,998	287,416,255
Total Operating Budget	2,550,368,260	2,631,100,412	2,733,122,853
General Purpose Capital	177,410,919	148,489,745	123,326,860
Enterprise Capital	347,256,085	343,565,793	338,442,638
Total Capital Budget	524,667,004	492,055,538	461,769,498
Total Budget	\$3,075,035,264	\$3,123,155,950	\$3,194,892,351

Note: FY 2016-17 budget has been amended throughout the year by City Council action.

Government Performance and Financial Management

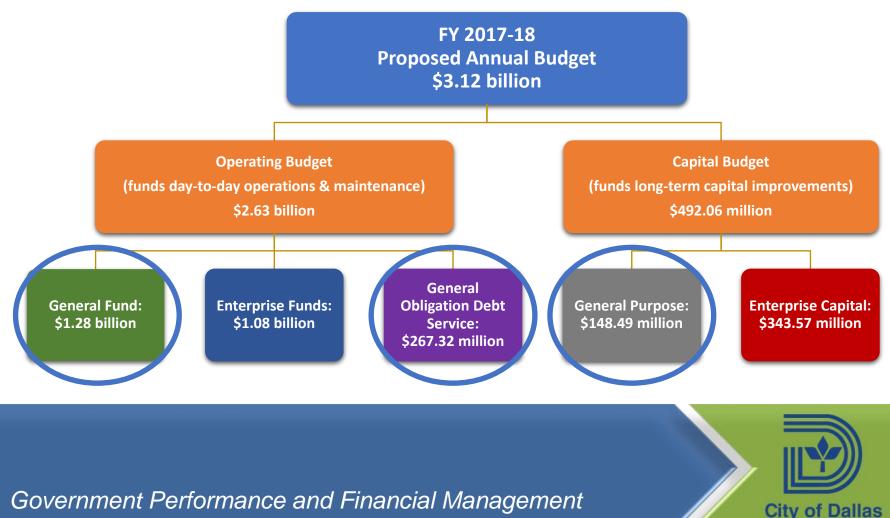
7



- Funds needed to pay for the City's budget come from many different revenue sources
- General Fund revenues come from property tax, sales tax, franchise agreements, charges for service, and other areas
- Enterprise Fund revenues come from customer service charges for business-type operations such as water and sanitation



FY 2017-18 Proposed Budget



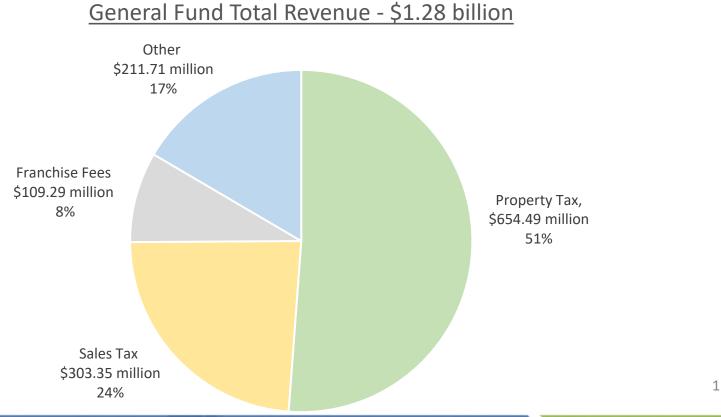
Government Performance and Financial Management

9

General Fund Revenues



General Fund Revenue



Government Performance and Financial Management

11

Property Tax



Government Performance and Financial Management

Property Tax

 Both FY 2017-18 proposed and FY 2018-19 planned budgets are balanced with no increase to City's property tax rate



 Values have increased by 7.18 percent this year and are expected to increase again next year which may impact property owners' tax bills

• An increase in 65 and over or disabled exemption will provide some relief for those homeowners



Property Tax (Typical Property Tax Bill)

- Each property owners' tax bill differs based on the value of property, exemptions, and county & school district in which they reside
- Average value for residential property with homestead exemption is currently \$254,000

Taxing Entity	Tax Rate Per \$100 Value	Tax Bill	Percent of Tax Bill
City of Dallas	\$0.782500	\$1,590.04	28.7%
Dallas County (see note)	\$0.252371	\$512.82	9.3%
Dallas Community College District	\$0.122933	\$249.80	4.5%
Parkland Hospital	\$0.279400	\$567.74	10.3%
Dallas ISD (see note)	\$1.282085	\$2,610.33	47.2%
		Total = \$5,530.72	

Note: City of Dallas overlaps 4 counties and 18 school districts.

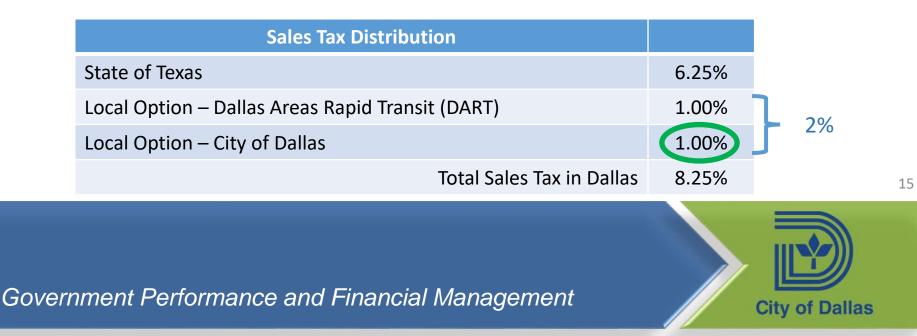


Government Performance and Financial Management

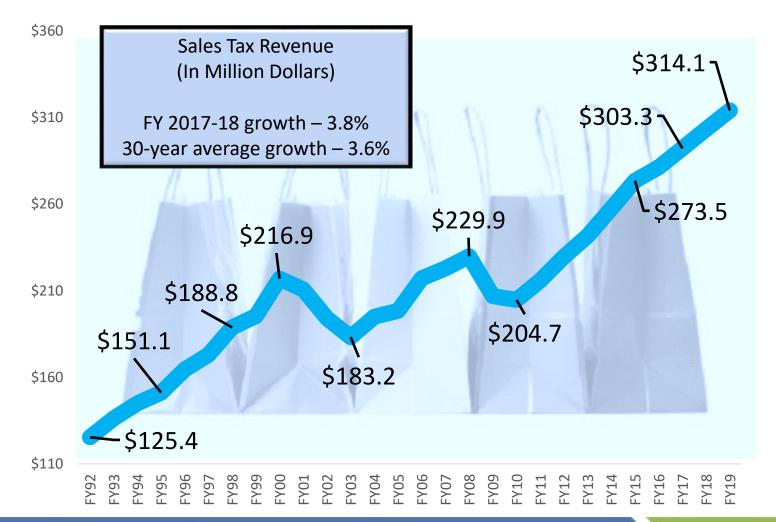
14

Sales Tax

- Sales tax in Dallas is 8.25 percent including the 2 percent local option that is governed and capped by State law
- State law identifies which goods and services are taxable versus non-taxable
- City's FY 2017-18 budget for anticipated sales tax receipts is \$303.3 million



Sales Tax

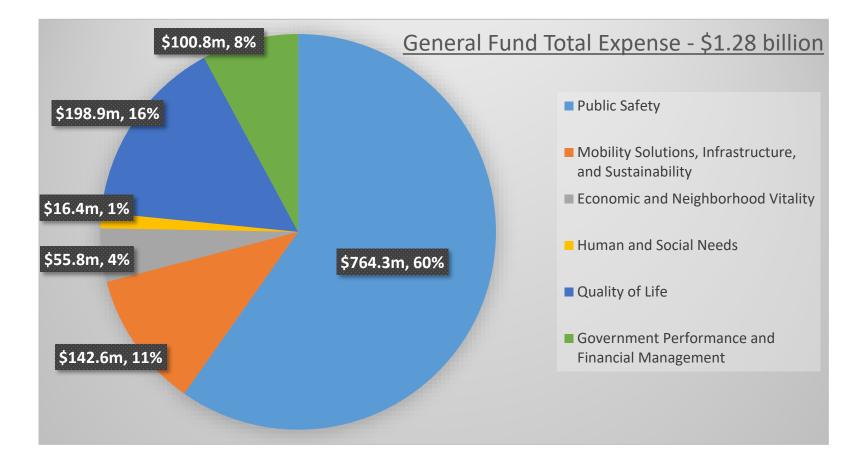




General Fund Expenses



General Fund Expense



Government Performance and Financial Management

18

Public Safety

- Contribute \$151 million to the Police and Fire Pension based on State legislative changes
- Increase pay for police officers and firefighters through the Meet and Confer agreement approved by City Council in 2016
- Enhance technology and bolster staffing for 911 to improve resilience and the ability to respond to crisis quickly





Police

- Recruit 250 police officers bringing the number of sworn employees to 3,094
- Continue squad car replacement program as units reach 110,000 miles
- Return sworn officers to patrol by civilianizing positions that do not require police officers
- Address security issues at police facilities





Fire-Rescue

- Recruit 241 new fire officers bringing the number of sworn employees to 1,936
- Add one full-time rescue unit and add overtime for one peak demand rescue unit (each year of biennium)
- Continue apparatus and equipment replacement including trucks, engines, and ambulances
- Add positions in Fire Dispatch to effectively manage increasing call volume and begin "priority dispatch" implementation





Mobility Solutions, Infrastructure, and Sustainability

- Invest \$6 million more (approximately \$63 million total) in streets and alleys to address deterioration
- Add \$2 million to leverage \$10 million State and Federal grants to replace 30 traffic signals
- Establish Transportation Department to focus efforts (no budget impact)
- Increase funds for major maintenance of City facilities to \$6.5 million





Government Performance and Financial Management

22

Economic and Neighborhood Vitality

- Conduct Market Value Analysis to assess the City's existing real estate conditions and provide the basis for development of housing strategy and economic development plan
- Improve Neighborhood Plus coordination by integrating the AmeriCorps VISTA program (fund through General Fund once grant funding expires)
- Increase total funds available for home repair from \$6.7 million to \$9 million





23

Human and Social Needs

 Commit \$1.6 million funding for homeless encampment clean-up, and hardening or reclamation where appropriate



- Provide \$200,000, an increase of \$100,000, for antipanhandling initiative
- Allocate \$375,000 for Senior Dental Program, an increase of \$75,000
- Establish Office of Welcoming Communities and Immigrant Affairs to improve advocacy and engagement for Dallas' immigrant and refugee population



24

Quality of Life

- Create stand-alone Dallas Animal Services to enhance service delivery and continue implementation of BCG recommendations
- Create an Intensive Case Resolution Team in Code Compliance to focus on more difficult substandard structures and illegal land use cases
- Redeploy eight code inspectors to Neighborhood Plus areas
- Provide \$735,000, an increase of \$250,000, for senior programming at recreation centers





Government Performance and Financial Management

25



Quality of Life

 Extend hours at 14 libraries from 5 to 6 days a week (all 29 locations will be open either 6 or 7 days a week)



- Fund \$287,000 to expand English as a Second Language (ESL) programs in the libraries
- Continue to fund the additional \$6.5 million for maintenance, preservation, and enhanced programming at Fair Park
- Allocate \$285,000 to maintain support for culturally specific arts groups in compliance with the City's Cultural Policy



Government Performance and Financial Management

- Hire four additional 311 customer service agents to work in locations in the community
- Fund up to five Council district office locations as a pilot to facilitate Councilmember constituent service activities
- Add two positions to enhance partnerships with schools, colleges, universities, and other regional entities and stakeholders



- Add two positions to strengthen the Minority and Women-Owned Business Enterprise program to bring more centralized focus on diversity contracting and small business development opportunities
- Launch Dallas 365 to provide citizens information on the efficiency and effectiveness of City operations



27

Government Performance and Financial Management

- Increase all employee wages to a minimum of \$10.94 to reflect living wage adjustment
- Fund merit increases for civilian employees (average 3 percent effective January 2018)
- Improve employee/retiree health plan by adding new programs to help employees manage chronic diseases and lower family premium by \$50/month



Government Performance and Financial Management

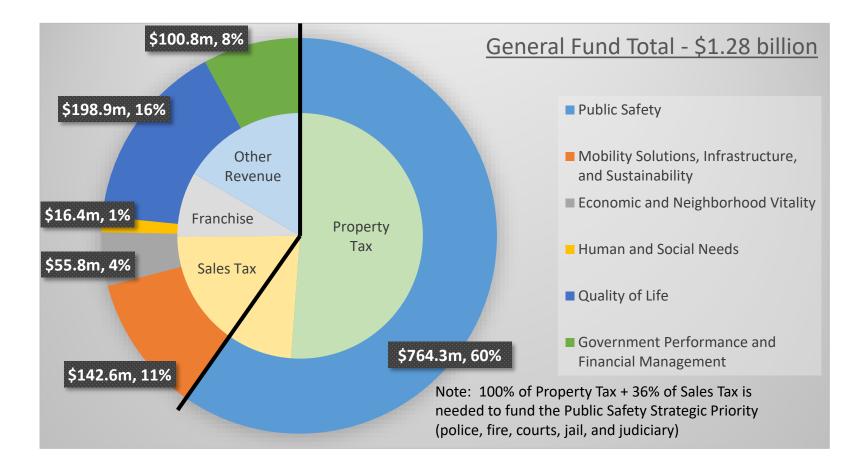


Organizational Changes

- In order to put Service First, organizational changes were necessary to meet the needs of the community:
 - Dallas Animal Services
 - Welcoming Communities and Immigrant Affairs
 - Office of Homeless Solutions
 - Office of Community Care
 - Transportation Department
- Organizational changes are being implemented through redirection of funding, with no additional cost



General Fund Expense and Revenue



Government Performance and Financial Management

30

General Purpose Capital and Debt Service



General Purpose Capital

- Budget includes capital improvement projects that are supported through tax revenues either by pay-as-you-go or by issuing debt that is paid through tax revenues
- Projects typically include street/alley, flood protection, park & recreation, facilities, etc.
- For FY 2017-18, budget is \$148.5 million
 - Equipment replacement
 - Facility maintenance
 - Street/Alley improvements



General Purpose Capital

- Budget will be amended if November 2017 General Obligation bond program is approved
- Projects will be implemented using Commercial Paper and retired through issuance of bonds
 - Additional bond discussion will occur on Wednesday, August 9

Government Performance and Financial Management



Debt Service

- Property tax revenues are used to pay debt service on \$1.6 billion outstanding principal (as of September 30, 2017)
- FY 2017-18 budget includes \$229.5 million for principal and interest payment
- Bond issuance is scheduled for November 2017 (\$300 million) and November 2018 (\$105 million) to complete programs previously approved by voters



Enterprise Funds



FY 2017-18 Proposed Budget



Government Performance and Financial Management

36

Dallas Water Utilities

- Dallas Water Utilities budget for FY 2017-18 is proposed at \$954.3 million
 - \$667.5 million operating + \$286.8 million capital
- DWU will continue to focus on infrastructure maintenance and conserving resources
- 1.6 percent retail revenue increase will be required and typical residential customer will see fee increase of \$1.03 from \$66.09 to \$67.12 per month



Government Performance and Financial Management

Sanitation Services

 Sanitation Services was established as enterprise fund in FY 2015-16



- FY 2017-18 proposed operating budget is \$102.3 million
- 3.5 percent fee increase is required and residential customers will have a monthly increase of 86¢ from \$24.32 to \$25.18
- Labor, technology, and internal service costs account for the needed fee increase



Storm Drainage Management

- Storm Drainage Management is responsible for flood control, floodplain, and surface water quality activities
- FY 2017-18 proposed operating budget is \$55.9 million and capital budget is \$8.3 million
- Monthly fee increase for average residential customers will increase by 63¢ per month from \$6.46 to \$7.09
 - Fees are assessed based on measured impervious data for each parcel of property
- Fee increase will allow this utility to address erosion control and floodway management capital needs

Budget Timeline



Timeline

Date	Activity
Aug 8	Budget Workshop: City Manager's recommended budget
Aug 8 - 30	Budget Town Hall Meetings (43 scheduled meetings)
Aug 16	Budget Workshop: (1) Truth in Taxation; (2) Mobility, Infrastructure, & Sustainability; (3) Human & Social Needs; and (4) Economic Development & Housing
Aug 23	Budget Public Hearing
Aug 30	Budget Workshop: (1) Public Safety & Criminal Justice; (2) Quality of Life; and (3) Government Performance & Financial Management
Sept 6	Budget Workshop: Council amendments
Sept 6	Tax Rate Public Hearing (#1)
Sept 6	Adopt budget on First Reading
Sept 12	Budget Workshop: Amendments (if necessary)
Sept 13	Tax Rate Public Hearing (#2)
Sept 20	Adopt budget on Second Reading and adopt tax rate
Oct 1	Begin FY 2017-18



Fiscal Year 2017-18 Annual Budget

August 8, 2017

T.C. Broadnax City Manager

Elizabeth Reich Chief Financial Officer

Jack Ireland, Director Office of Budget



Appendix



State Law Tax Requirements

- State Law requires public notice of tax rate calculations
- Permits taxpayers to roll back or limit tax increases in certain cases

City of Dallas Ad Valorem Tax Rates

FY 2016-17 current rate = 78.25¢

FY 2017-18 proposed rate = 78.25¢

FY 2017-18 Effective Rate = 74.96¢

-Generates same amount of **revenue** in new fiscal year as previous fiscal year on property taxed in both years -Adopting effective rate would decrease property tax revenue by <u>\$37.98 million</u> from proposed budget FY 2017-18 Rollback Rate = 78.87¢

-Allows general fund <u>revenue</u> portion plus 8 percent -Allows debt service portion necessary to cover debt service expense

-If rate <u>above</u> rollback rate is adopted, voters may petition for an election to reduce rate to rollback rate
-Adopting rollback rate would generate <u>\$7.21 million</u> in additional revenue



State Law Tax Requirements

- Requirements if Council desires to reserve option to adopt a tax rate higher than effective tax rate of 74.96¢ per \$100 valuation
 - Have a record vote to consider a specific tax rate higher than effective rate (8/16/17)
 - Publish date/time for two public hearings (8/25/17)
 - Hold two tax rate public hearings (9/6/17 & 9/13/17)
 - Adopt tax rate (9/20/17)



General Obligation Bond Proposition Allocations (Proposed) Scheduled for discussion on Wednesday, August 9

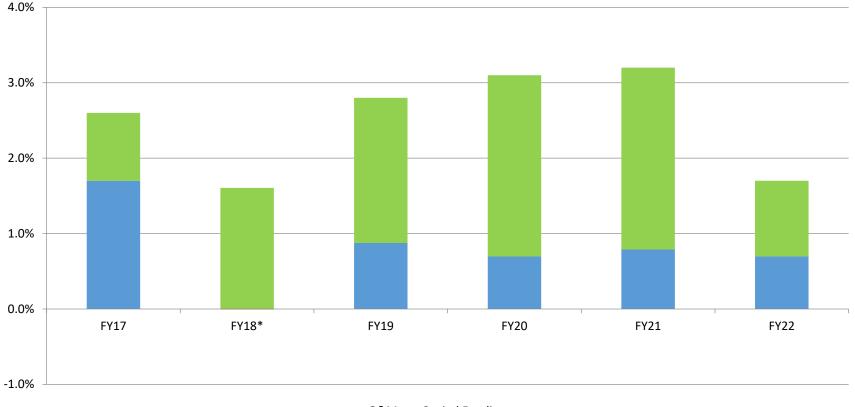
Proposition	Total
Streets and Transportation	\$526.481M
Parks and Recreation	\$241.307M
Flood Control and Storm Drainage	\$48.750M
Library Facilities	\$15.589M
Cultural and Performing Arts Facilities	\$14.235M
Public Safety Facilities	\$32.081M
Repairs and Improvements to City Hall and Various Service and Administrative Facilities	\$18.157M
Economic Development	\$58.400M
Homeless Assistance Facilities	\$20.000M
Fair Park	\$50.000M
Total	\$1.025 Billion



46

Water Utilities

Future Outlook - Retail Revenue Increases



■ O&M ■ Capital Funding

47

City of Dallas

* For FY 2017-18, O&M expenses did not increase while Capital Funding expenses did increase.

<u>Water Utilities</u> Future Outlook – Capital Improvement Program

In Million Dollars

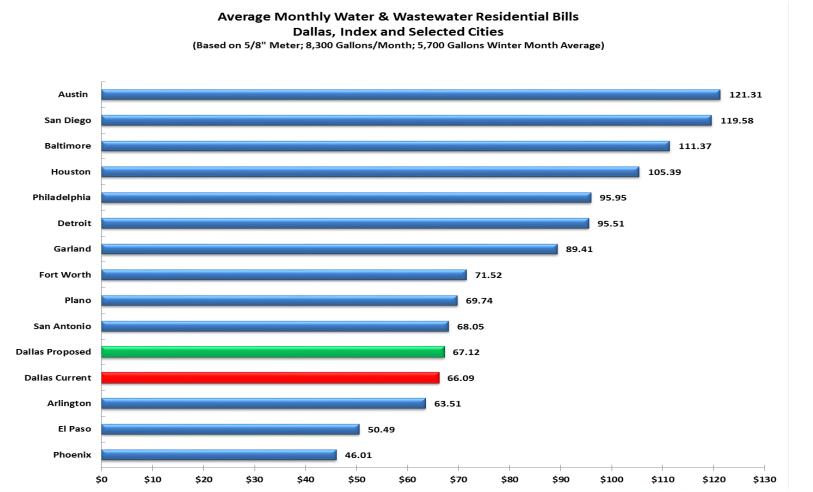


** To meet US EPA and TCEQ requirements for DWU facilities and infrastructure.

48



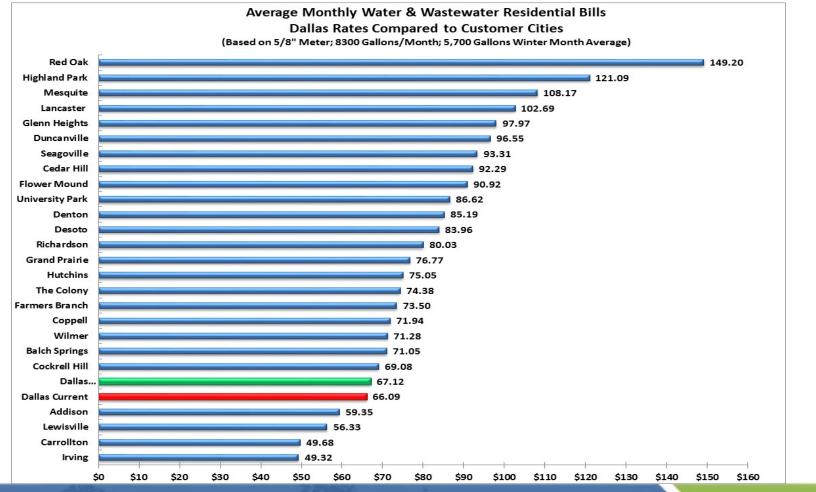
<u>Water Utilities</u>: Index Cities Comparison of Average Monthly Water & Sewer Residential Bills



Government Performance and Financial Management

49

<u>Water Utilities</u>: Customer Cities Comparison of Average Monthly Water & Sewer Residential Bills



Government Performance and Financial Management

50

Water Utilities: Residential Bill Impact Based on Usage

FY18 - Impact of Proposed Rate Adjustment to Residential Water and Sewer Bills

Customer Usage in Range	Average Bill at Current Rates	Proposed Average Rates	Proposed Increase	% Increase	Number of Customers Impacted	% of Customers in Range
0 to 4,000 gallons	\$25.27	\$25.64	\$0.37 ^a	1.4%	88,552	37.0%
4,001 to 10,000 gallons	\$58.30	\$59.16	\$0.86 ^b	1.5%	97,131	40.5%
10,001 to 15,000 gallons	\$86.29	\$87.84	\$1.54 ^c	1.8%	24,720	10.3%
Above 15,000 gallons (Includes conservation tier rate)	\$221.52	\$226.31	\$4.79 ^d	2.2%	29,186	<u>12.2%</u>
Total					239,589	100.0%

Data based on January 2016 through December 2016 usage

^a Average water and sew er use: 2,127 gallons

^b Average w ater use 6,466 gallons and sew er use: 5,700 gallons

 $^{\rm c}$ Average water use 12,152 gallons and sew er use: 5,700 gallons

^d Average water use 28,807 gallons and sew er use: 5,700 gallons

51



Storm Drainage Management

Impervious Area	FY 2016-17 Monthly Rate	FY 2017-18 Proposed Increase	FY 2017-18 Proposed Monthly Rate	FY 2018-19 Proposed Increase	FY 2018-19 Proposed Monthly Rate
Residential Property Area Rates					
Up to 2,000 sq. ft.	\$3.25	\$0.32	\$3.57	\$0.16	\$3.73
* 2,000 - 3,500 sq. ft.	\$5.17	\$0.51	\$5.68	\$0.26	\$5.94
* 3,500 - 5,500 sq. ft.	\$7.75	\$0.76	\$8.51	\$0.38	\$8.89
More than 5,500 sq. ft.	\$12.67	\$1.24	\$13.91	\$0.63	\$14.54
Non-residential Property Area Rates					
1,000 sq. ft. unit of impervious area	\$1.75	\$0.17	\$1.92	\$0.09	\$2.01
Minimum monthly charge	\$5.00	\$0.49	\$5.49	\$0.25	\$5.74

*Note: 2/3 residential customers are within these billing categories.





Department/Fund Summaries

General Fund Departments	FY 2016-17 Budget	FY 2017-18 Proposed	FY 2018-19 Planned
Building Services	\$25,311,983	\$28,590,583	\$26,666,435
City Attorney's Office	\$16,659,590	\$16,538,175	\$17,128,453
City Auditor's Office	\$3,194,434	\$3,360,043	\$3,454,794
City Manager's Office	\$2,468,024	\$2,266,902	\$2,349,736
City Secretary's Office	\$3,759,507	\$2,367,327	\$3,467,599
Civil Service	\$2,887,337	\$3,080,815	\$3,270,910
Code Compliance	\$42,385,536	\$30,438,826	\$31,651,042
Controller's Office	\$6,306,681	\$6,242,969	\$6,417,627
Court and Detention Services	\$19,788,513	\$20,112,037	\$20,538,230
Dallas Animal Services	\$0	\$14,007,159	\$14,665,470
Dallas Fire-Rescue	\$254,602,513	\$267,026,909	\$278,190,998
Dallas Police Department	\$477,003,576	\$465,672,805	\$482,569,093
Housing/Neighborhood	\$14,403,063	\$3,668,283	\$3,794,655
Human Resources	\$5,219,858	\$5,234,618	\$6,405,710
Judiciary	\$3,295,676	\$3,454,079	\$3,600,284
Library	\$29,983,725	\$31,279,877	\$32,382,495
Management Services	\$10,725,458	\$25,342,707	\$26,171,151
Mayor and City Council	\$4,465,390	\$5,145,561	\$5,769,159
Non-Departmental	\$73,842,588	\$90,296,863	\$97,590,614
Office of Budget	\$2,956,619	\$3,406,338	\$3,509,357
Office of Cultural Affairs	\$19,604,511	\$20,268,063	\$20,107,268
Office of Economic Development	\$2,574,535	\$4,840,594	\$4,978,732
Park and Recreation	\$94,673,026	\$100,981,517	\$102,653,819
Planning and Urban Design	\$3,028,557	\$2,911,297	\$3,148,408
Public Works	\$114,633,127	\$73,137,927	\$76,399,926
Procurement Services	\$3,040,515	\$2,389,442	\$2,468,836
Sustainable Development and Const.	\$1,385,651	\$1,656,869	\$1,878,840
Transportation	\$0	\$43,825,574	\$42,097,852
Trinity Watershed Management	\$1,317,717	\$1,302,754	\$1,324,207
General Fund Total	\$1,239,517,710	\$1,278,846,913	\$1,324,651,700

Enterprise Funds	FY 2016-17 Budget	FY 2017-18 Proposed	FY 2018-19 Planned	
Aviation	\$108,040,992	\$127,028,405	\$134,895,621	
Convention and Event Services	\$96,403,076	\$97,787,266	\$101, 388, 912	
Water Utilities	\$657,464,737	\$667,471,388	\$687,671,388	
Municipal Radio	\$2,032,482	\$2,051,318	\$2,086,407	
Sanitation Services	\$95,946,054	\$102,279,097	\$104,082,739	
Sustainable Development and Const.	\$36,090,295	\$32, 376, 190	\$32, 492, 994	
S torm Drainage Management	\$53,007,769	\$55, 936, 837	\$58,436,837	
Enterprise Funds Total	\$1,048,985,405	\$1,084,930,501	\$1,121,054,898	
Internal Service Funds	FY 2016-17 Budget	FY 2017-18 Proposed	FY 2018-19 Planned	
911 System Oper	\$16,388,652	\$15,048,378	\$14,682,220	
Data Services	\$74,838,461	\$75,065,743	\$77,033,805	
Employee Benefits	\$1,347,409	\$1,376,820	\$1,405,139	
Equipment Services	\$50,837,124	\$52,652,059	\$53,259,613	
Express Business Center	\$3,780,050	\$3,740,420	\$3,761,870	
Risk Management	\$2,630,314	\$3,625,525	\$3,869,934	
Internal Service Funds Total	\$149,822,010	\$151, 508, 945	\$154,012,581	



General Fund Expense and Revenue (In Million Dollars)

