Memorandum



DATE May 17, 2018

TO Honorable Mayor and Members of the City Council

SUBJECT City Manager's Proposed FY 2018-19 HUD Consolidated Plan Budget

On May 21, 2018, the Office of Budget will brief the Economic Development & Housing, Human & Social Needs, and Government Performance & Financial Management Committees on the City Manager's Proposed FY 2018-19 HUD Consolidated Plan Budget. I have attached the briefing for your review.

Please let me know if you need additional information.

M. Chabath Reich
M. Elizabeth Reich

Chief Financial Officer

Attachment

c: T.C. Broadnax, City Manager
Larry Casto, City Attorney
Craig D. Kinton, City Auditor
Bilierae Johnson, City Secretary
Daniel F. Solis, Administrative Judge

Kimberly Bizor Tolbert, Chief of Staff to the City Manager

Majed A. Al-Ghafry, Assistant City Manager

Jo M. (Jody) Puckett, Assistant City Manager (Interim)
Jon Fortune, Assistant City Manager
Joey Zapata, Assistant City Manager
Nadia Chandler Hardy, Chief of Community Services
Raquel Favela, Chief of Economic Development & Neighborhood Services
Theresa O'Donnell, Chief of Resilience
Directors and Assistant Directors

City Manager's Proposed FY 2018-19 HUD Consolidated Plan Budget

City Council Committee May 21, 2018

Elizabeth Reich Chief Financial Officer

Chan Williams, Assistant Director Office of Budget



Purpose

- Recap Consolidated Plan services provided during FY 2016-17
- Present City Manager's Proposed FY 2018-19 HUD Consolidated Plan Budget
- Review recommendations from Community Development Commission
- Discuss next steps





Consolidated Plan

- Comprehensive analysis and strategic plan that identifies community needs, prioritizes those needs, and details how they will be addressed
- City's needs include:
 - Housing
 - Homelessness
 - Economic Development
 - Human and Social Services
 - Public Improvements/Infrastructure





Consolidated Plan

- Covers 5-year planning period
 - Current 5-year plan covers FY 2013-14 through FY 2017-18 (September 30, 2018)
- HUD granted one-year extension to current 5-year plan to allow additional time for new fair housing requirements to be incorporated into next 5-year plan
 - Current plan extended through FY 2018-19 (September 30, 2019)





Background

- Consolidated Plan program consists of 4 grants received annually from U.S. Department of Housing and Urban Development (HUD)
 - Community Development Block Grant (CDBG)
 - HOME Investment Partnerships Program (HOME)
 - Emergency Solutions Grant (ESG)
 - Housing Opportunities for Persons with AIDS (HOPWA)



FY 2016-17 Consolidated Plan Programs

- Community Development Block Grant (CDBG)
 - Develops viable urban communities by providing decent housing and a suitable living environment, and by expansion of economic opportunities
 - 3,042 youth served through Afterschool and Child Care Programs
 - 4,680 seniors served through City's Office of Senior Affairs and Senior Services Program
 - 874 residents received services, including case management and rehabilitation services through Community Courts
 - 390+ households assisted with repairs and new homeownership





FY 2016-17 Consolidated Plan Programs

- HOME Investment Partnerships (HOME)
 - Provides, develops, supports, produces, and expands supply of decent and affordable housing
 - Ensures fair housing opportunities to citizens of Dallas regardless of race, color, religion, national origin, disability, familial status, or sexual orientation
 - 275+ housing units created and/or rehabilitated
 - 120 new first-time homebuyers





FY 2016-17 Consolidated Plan Programs

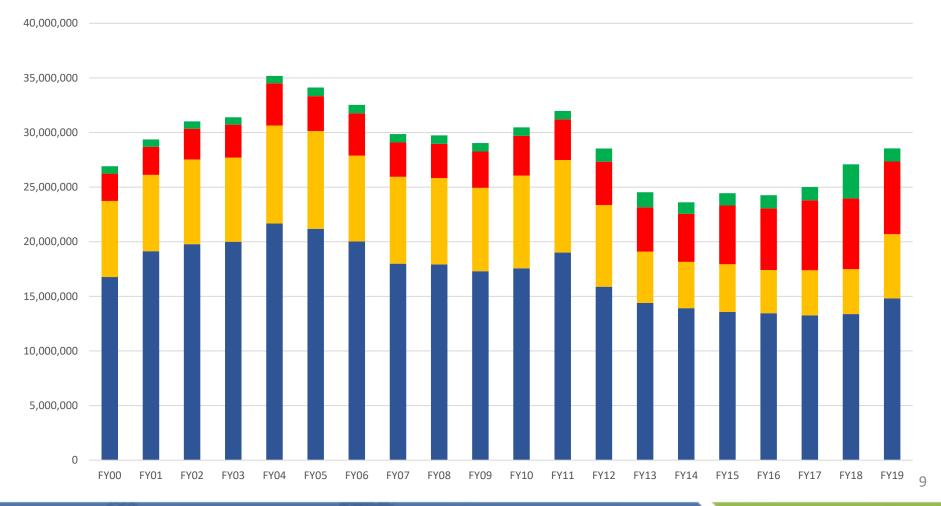
- Emergency Solutions Grant (ESG)
 - Prevents homelessness and assists those already homeless
 - 4,680 individuals and families served
- Housing Opportunities for Persons with AIDS (HOPWA)
 - Provides housing and/or supportive services to individuals with AIDS, persons who are HIV positive, and their families
 - 1,036 individuals and families served





Funding History

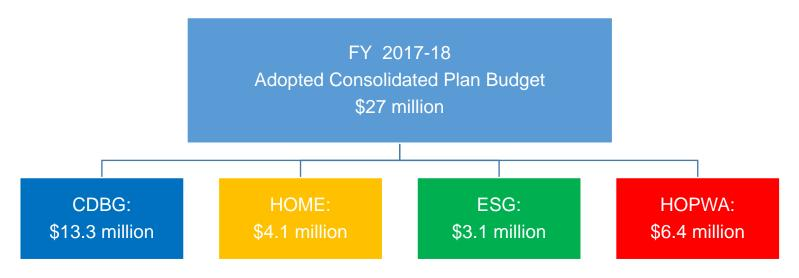






FY 2017-18 Consolidated Plan Funds

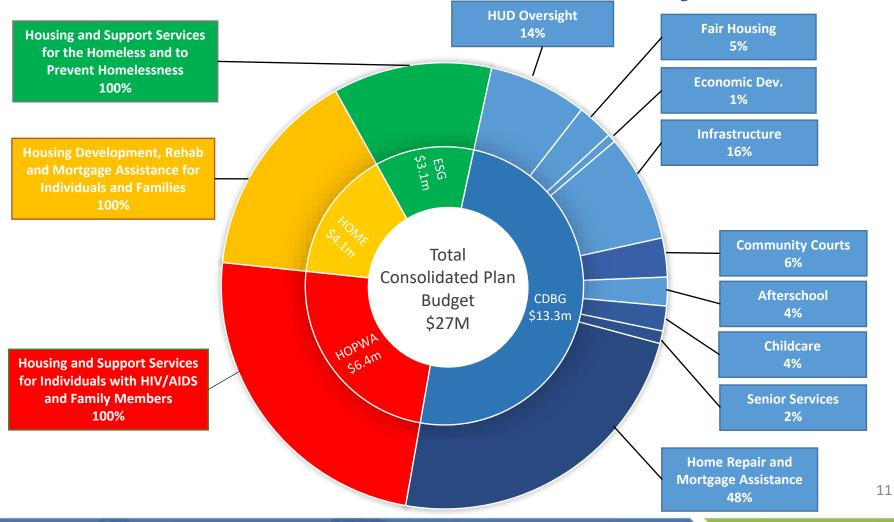
 Approximately \$27m received from HUD for FY 2017-18 Consolidated Plan Budget



10



FY 2017-18 Consolidated Plan by Service





FY 2018-19 Consolidated Plan

- HUD provided final grant allocation amounts for FY 2018-19 on May 1, 2018
 - Approximately \$28.5m
- FY 2018-19 allocations from HUD are about \$1.5m more than FY 2017-18
 - CDBG \$14,810,163
 - HOME \$5,886,901
 - ESG \$1,203,874
 - HOPWA \$6,645,116





Budget Considerations

- Consistent with 5-year Consolidated Plan
- Consider increased service level needs
- Comply with HUD guidelines in CDBG capped categories
 - CDBG Public Services 15%
 - CDBG Program Oversight 20%
- Adhere to HUD and City's timely expenditure policies





Budget Considerations

- Continue to meet HUD monitoring and reporting requirements
- Ensure housing programs affirmatively further fair housing
- Be consistent with Poverty Task Force recommendations to address drivers of poverty
- Be consistent with City's new Housing Policy
- Consider input from community stakeholders
 - Continuum of Care, Ryan White Planning Council of Dallas, etc.



FY 2018-19 Proposed Budget

Source of Funds (Entitlement)	FY 2017-18 Budget	FY 2018-19 Proposed	Variance
CDBG (grant)	\$13,373,031	\$14,810,163	\$1,437,132
HOME (grant)	4,123,371	5,886,901	1,763,530
ESG (grant)	3,117,540	1,203,874	(1,913,666)
HOPWA (grant)	6,470,345	6,645,116	174,771
Sub-Total HUD Grant Funds	\$27,084,287	\$28,546,054	\$1,461,767

City of Dallas

FY 2018-19 Additional Funds

Source of Funds (Non-Entitlement)	FY 2017-18 Budget	FY 2018-19	Variance
(ittell Elitabetheria)	Daaget	Proposed	Variance
CDBG Program Income – Housing Activities (includes one-time funds)	\$ 500,000	\$ 1,250,000	\$750,000
CDBG Program Income – Retained by Sub-Recipient (PeopleFund)	165,000	225,000	60,000
		,	,
CDBG Reprogramming*	0	3,323,870	3,323,870
HOME Program Income (Housing & Neighborhood Revitalization)	1,500,000	1,000,000	(500,000)
Sub-Total Non-Entitlement			
Funds	\$2,165,000	\$5,798,870	\$3,633,870
Grand Total All Sources	\$29,249,287	\$34,344,924	\$5,095,637

16

*Note: \$1.4m CDBG Reprogramming Funds approved on April 12, 2017 and added in FY 2016-17 to expedite services rather than waiting until FY 2017-18.



FY 2018-19 Use of Funds

Use of Funds	FY 2017-18 Budget	FY 2018-19 Proposed	Variance
Public Services (CDBG)	\$ 2,065,115	\$ 2,258,979	\$193,864
Housing Activities (CDBG)	7,058,748	10,867,677	3,808,929
Economic Development (CDBG Revolving Loan Program)	165,000	225,000	60,000
Facilities and Improvements (CDBG)	2,097,504	3,419,373	1,321,869
Fair Housing and Program Oversight (CDBG)	2,651,664	2,838,005	186,341
HOME Activities	5,623,371	6,886,901	1,263,530
ESG Activities	3,117,540	1,203,874	(1,913,666)
HOPWA Activities	6,470,345	6,645,116	174,771
Total	\$29,249,287	\$34,344,924	\$5,095,637

City of Dallas

CDBG - Public Services Highlights & Changes

- HUD regulations limit funding for Public Services to 15% of entitlement and program income
 - Increase funding to cover full year operating costs for After-School/Summer Program and Senior Programs
 - Level funding for Child Care Services
 - Proposed reduction in Community Courts related to cost sharing for manager salary
 - New line added for funding opportunities with community partners to address poverty due to increase in grant funding





CDBG - Housing Highlights & Changes

- Increased funding for programs due to increase in grant funds and reprogramming funds
- Program allocations consistent with priorities identified in the new Housing Policy
- Funding increased for Dallas Homebuyer Assistance Program





CDBG - Housing Highlights & Changes - continued

- Home repair and rehabilitation program expanded to now include single family rental properties consisting of up to four units
- Level funding recommended for operating costs which may include reallocation of staff and resources as new policies are implemented



CDBG - Economic Development Highlights & Changes

- Continue use of revolving loan funds for Business Loan Program
 - Additional funds available for FY 2018-19 due to slight increase expected in accounts receivable as a result of new loans added to portfolio

CDBG - Public Improvements Highlights & Changes

- Increased funding recommended for public facilities and improvements
 - Funds may be used for all eligible projects throughout the city



City of Dallas

CDBG - Fair Housing and Program Oversight Highlights & Changes

- HUD regulations limit funding for Fair Housing, Planning, and Program Oversight activities to 20% of entitlement
- Increased funding to cover full year operating costs
 - Fair Housing
 - Program oversight, citizen participation, community engagement, and reporting
 - Administration and management of housing and human and social needs programs





HOME Highlights & Changes

- CHDO Development Assistance funding requirements above 15% minimum and CHDO; Operating Assistance below 5% maximum of entitlement (HOME regulations)
- Funded programs provide for quality affordable housing and homeownership opportunities
- Program allocations based on new Housing Policy





HOME Highlights & Changes

- Increased funding for programs due to increase in grant funds CHDO Development Loans
 - No new funding recommended for Operating Assistance budget due to prior year funds available
- Housing Development Loan Program
 - Single family units separated from multi-family units for tracking and reporting purposes



ESG Highlights & Changes

- Continue funding for existing emergency shelter and homelessness prevention activities, rapid re-housing, to help people quickly regain stability in permanent housing, and program administration
- Funding allocations made in consultation with CoC and established priorities as recommended at January 23, 2018 monthly CoC meeting
- Reduced funding in shelter operations and rapidrehousing programs due to elimination of FY 2017-18 one-time funding





ESG Highlights & Changes

Eligible Activities	Eligible Clients			
	Those who are Homeless	Those who are at-risk of Homelessness		
1. Street Outreach*	X			
2. Emergency Shelter*	X			
3. Homelessness Prevention		X		
4. Rapid Re-Housing	X			
5. Homeless Management Information System (HMIS)	X	X		
6. Administration (7.5% of grant)	N/A	N/A		

^{*} Note: Combined total of Activities 1 and 2 can not exceed 60% of total grant allocation



27

HOPWA Highlights & Changes

- Funding allocations made consistent with priorities established by Ryan White Planning Council of the Dallas Area (RWPC) and with needs identified in the RWPC 2016 Comprehensive HIV Needs Assessment
- Program services consolidated and reorganized to maximize resources and streamline HUD reporting
 - Facility Based Housing was formerly Housing Facilities
 Operations and merged with Supportive Services
- No new funding for Housing Facilities Rehab/Repair/Acquisition due to prior year funding available

28



Community Development Commission (CDC) Deliberations

- On April 5, City Manager's recommended budget for FY 2018-19 was presented to CDC
 - Proposal included estimated amounts for grants since HUD was not scheduled to release final allocations until May
 - Proposal did not include program specific recommendations for housing programs pending approval of Housing Policy by City Council
- CDC held committee meetings in April
 - Four committees met with staff from various departments to review each recommendation and to address program questions





CDC Deliberations

- On May 3, CDC received final grant allocation amounts that had been received from HUD on May 1
- On May 3, CDC approved their FY 2018-19 budget which concurred with City Manager's proposal
 - All components of the budget were approved except CDBG housing activities and HOME grant since those categories were still awaiting City Council approval of the Housing Policy





CDC Deliberations

- Members of CDC's Economic Development, Housing and HOME Committee actively participated throughout development process of new comprehensive Housing Policy
 - Housing Policy was approved by City Council on May 9
- On May 14, CDC held a special called meeting to review and discuss City Manager's proposal for housing programs
 - Committee concurred with City Manager's proposal with no changes



CDC Recommendation

- On May 15 at special called CDC meeting, commission concurred with committee's recommendation
- While no changes were recommended to City Manager's proposed FY 2018-19 budget, the CDC encouraged:
 - New allocation of \$193,357 in CDBG public services category be used to address identified drivers of poverty by supporting the provision of services to address human and social needs
 - Community partners be engaged in this new funding opportunity

32



Next Steps

- May 23 Preliminary adoption of FY 2018-19 HUD Consolidated Plan Budget and call a public hearing
- May 24 Begin 30 day public review
- May 30 Council amendments due
- June 6 Discuss proposed Council amendments and conduct straw votes
- June 13 Hold public hearing before City Council
- June 27 Final adoption of FY 2018-19 HUD Consolidated Plan Budget
- August 15 Submit FY 2018-19 Action Plan to HUD
- October 1 Implement plan



City Manager's Proposed FY 2018-19 HUD Consolidated Plan Budget

City Council Committee Briefing May 21, 2018

Elizabeth Reich Chief Financial Officer

Chan Williams, Assistant Director Office of Budget



Attachment A

- City Manager's Proposed FY 2018-19 HUD Consolidated Plan Budget
 - Line-by-line budget detail





ATTACHMENT A

A	В	С	D
Project Name	FY 2017-18 Amended Budget	FY 2018-19 CM/CDC Recommended Budget	Additional Resources
SOURCE OF FUNDS			
Community Development Block Grant			
Entitlement (grant)	13,373,031	14,810,163	
Program Income - Housing Activities (inlcudes one-time funds)	500,000	1,250,000	
Program Income - Sub-Recipient Retained	165,000	225,000	
Reprogramming *	0	3,323,870	
	14,038,031	19,609,033	0
Home Investment Partnership			
Entitlement (grant)	4,123,371	5,886,901	
Program Income - Housing Activities	1,500,000	1,000,000	
_	5,623,371	6,886,901	0
Emergency Solutions Grant			
Entitlement (grant) **	3,117,540	1,203,874	0
Housing Opportunities for Persons with AIDS			
Entitlement (grant)	6,470,345	6,645,116	
TOTAL SOURCE OF FUNDS	29,249,287	34,344,924	0
*\$1.4m CDBG Reprogramming Funds approved on April 12, 2017, and added i **FY 2018-19 amount does not include 1.9m one-time FY 2017-18 funding.	in FY17 to expedite service	es rather than waiting until FY18	3.
USE OF FUNDS			
USE OF FUNDS Community Development Block Grant Public Services (15% of CDBG maximum amount allowed)	2,065,115	2,258,979	7,944,322
Community Development Block Grant	2,065,115 7,058,748	2,258,979 10,867,677	
Community Development Block Grant Public Services (15% of CDBG maximum amount allowed)	, ,		7,944,322
Community Development Block Grant Public Services (15% of CDBG maximum amount allowed) Housing Activities Economic Development Activities Public Improvements	7,058,748	10,867,677	7,944,322 2,350,901
Community Development Block Grant Public Services (15% of CDBG maximum amount allowed) Housing Activities Economic Development Activities	7,058,748 165,000	10,867,677 225,000	7,944,322 2,350,901 0
Community Development Block Grant Public Services (15% of CDBG maximum amount allowed) Housing Activities Economic Development Activities Public Improvements	7,058,748 165,000 2,097,504	10,867,677 225,000 3,419,373	7,944,322 2,350,901 0 0
Community Development Block Grant Public Services (15% of CDBG maximum amount allowed) Housing Activities Economic Development Activities Public Improvements	7,058,748 165,000 2,097,504 2,651,664	10,867,677 225,000 3,419,373 2,838,005	7,944,322 2,350,901 0 0 0

TOTAL USE OF FUNDS

3,117,540

6,470,345

29,249,287

1,203,874

6,645,116

34,344,924

15,590,920

25,886,143

0

Emergency Solutions Grant ESG Programs

HOPWA Programs

Housing Opportunities for Persons with AIDS

ATTACHMENT A

A	В	C	D
	= 1,001= 10	TV 2010 10	A -1 -11411
	FY 2017-18	FY 2018-19	Additional

Project Name	FY 2017-18 Amended Budget	ended CM/CDC Recommended	
COMMUNITY DEVELOPMENT BLOCK GRANT (CDBG)			
CDBG - Public Services			
CD01 After-School/Summer Program - Provide after school and summer programs for low income youth Monday thru Friday through structured recreational, cultural, social and life skills activities. 24 CDBG funded sites. FY 2018-19: estimated 2,800 children to be served. Additional resources: General Fund Youth Programs in PKR, DPD and Library.	563,515	589,708	5,710,730
CD02 Child Care Services Program - Provide various programs for children and youth, including after school programs; daycare for special needs children, children who are homeless, and children with disabilities via contracts with non-profit agencies. Funds are also used to provide child care subsidies for low and moderate income working parents and teenage parents who are attending school and do not qualify for any other form of public assistance. FY 2018-19: estimated 350 children to be served. Additional resources: One-time prior year funds from Private Grant	488,826	488,826	150,000
Youth Programs Sub-Total	1,052,341	1,078,534	5,860,730
CD03 Senior Services Program - Enhance the quality of life for older adults by disseminating support services information and providing direct and emergency support services. FY 2018-19: estimated 4,733 individuals to be served. Additional resources: General Fund	247,349	273,962	733.867
Senior Services Sub-Total	247,349	273,962	733,867
CD04 Community Court Program - Through the community court, offenses to persons and code violations of property are swiftly adjudicated and restitution made by defendants who plead guilty or no contest. FY 2018-19: estimated 2,300 clients to be served. Additional resources: General Fund and Federal Grants • South Dallas / Fair Park Community Court	765,425 318,738	713,126 247,413	1,349,725
 South Oak Cliff Community Court 	228,370	243,857	0
West Dallas Community Court	218,317	221,856	0
Other Public Services (Non-Youth) Sub-Total	765,425	713,126	1,349,725
CD05 Contract(s) with nonprofit agencies - Services to address human and social needs. (Request for competitive sealed proposals)	0	193,357	0
Total CDBG - Public Services	2,065,115	2,258,979	7,944,322
CDBG - Public Services 15% Cap Under/(Over) Cap CDBG - Public Services Cap Percentage	2,065,115 0 15.0%	2,258,979 0 15.0%	

Α

ATTACHMENT A

D

В С

Project Name	FY 2017-18 Amended Budget	FY 2018-19 CM/CDC Recommended Budget	Additional Resources
CDBG - Housing Activities			
CD06 Dallas Homebuyer Assistance Program - Provide no interest, deferred payment loans for down-payment, principal reduction and closing cost assistance. FY 2018-19: estimated 47 households to be served at an avg cost of \$75K.	859,663	2,500,000	0
Homeownership Opportunities Sub-Total	859,663	2,500,000	0
CD07 Home Improvement and Preservation/SF Program (HIPP) - Provide an all-inclusive repair and rehabiliation for single-family, owner-occupied housing units. FY 2018-19: estimated 109 households to be served at an avg cost of \$75k. Additional resources: General Fund and Code Compliance	4,427,741	4,617,433	2,350,901
CD08 Home Improvement and Preservation/MF Program (HIPP) - Provide an all-inclusive repair and rehabiliation for Landlord/rental single-family housing units (1-4 units). Landlord must have income eligible tenants. FY 2018-19: estimated 47 households to be served at an avg cost of \$75k.	0	1,978,900	_,,,
CD09 Support for Home Improvement and Preservation Program (HIPP) - Provide direct service delivery staff to implement the Home Repair Program. Homeowner Repair Sub-Total	1,771,344 6,199,08 5	1,771,344 8,367,677	0 2,350,901
Total CDBG - Housing Activities	7,058,748	10,867,677	2,350,901
CDBG - Economic Development CD10 Business Loan Program (Program Income) - Subrecipient retains program income generated from revolving business loan program to provide additional loans.	165,000	225,000	0
Total CDBG - Economic Development	165,000	225,000	0
CDBG - Public Improvements CD11 Public Facilities and Improvements - Provide improvements to public facilities and infrastructure within eligible areas.	2,097,504	3,419,373	0
Public Improvement Sub-Total	2,097,504	3,419,373	
Total CDBG - Public Improvement	2,097,504	3,419,373	0

В

С

ATTACHMENT A

D

Α

Project Name	FY 2017-18 Amended Budget	FY 2018-19 CM/CDC Recommended Budget	Additional Resources
CDBG - Fair Housing and Planning & Program Oversight			
CD12 Fair Housing Enforcement - Provide housing discrimination investigations, fair housing education and outreach, and citizen referrals.	721,345	743,830	0
CD13 Citizen Participation/CDC Support/HUD Oversight - Office of Budget Services/Community Development Division. Provide coordination of ConPlan budget development, citizen participation, and reporting to HUD			
as primary City liaison.	751,819	801,626	0
CD14 Community Care Management Support - Provides funding for Office of Community Care (OCC) management staff support for OCC programs.	186,237	270,518	0
CD15 Housing Management Support - Provide funding for Housing			
management staff support for housing programs.	992,263	1,022,031	0
Total CDBG - Fair Housing and Planning & Program Oversight	2,651,664	2,838,005	0
CDBG - FH/PLN/Program Oversight 20% Cap Under/(Over) Cap	2,674,606 22,942	2,962,033 124,028	
CDBG - FH/PLN/Program Oversight Cap Percentage	20%	19%	
TOTAL COMMUNITY DEVELOPMENT BLOCK GRANT HOME INVESTMENT PARTNERSHIPS PROGRAM (HOME)	14,038,031	19,609,033	10,295,223
HM01 CHDO Development Loan Program - Provide development and pre-development loans to City-certified CHDOs developing affordable housing for low income households. (15% minimum)	700,000	885,000	0
HM02 CHDO Operating Assistance - Provide operational support to assist with the development and management of CHDO projects. (5% maximum)	125,000	0	0
HM03 HOME Program Administration - Provide partial Housing department	123,000	0	
staff HOME funded program administrative costs. (10% maximum)	550,672	688,600	0
HM04 Dallas Homebuyer Assistance Program - Provide no interest, deferred payment loans for down-payment, principal reduction and closing cost assistance. FY 2018-19: estimated 18 households to be served at an avg	040.400	707.400	
of \$75k.	642,129	767,129	0
HM05 Housing Development Loan/For Sale Program - Provide organizations with loans for the development of single-family homes.	3,605,570	2,454,933	0
HM06 Housing Development Loan/Rental Program - Provide landlords with loans for the rehabilitation or construction of multifamily units. (> 4 units)	-	0.004.000	
Home Ownership Opportunities Sub-Total	5,623,371	2,091,239	0
nome Ownership Opportunities Sub-Total	5,023,371	6,886,901	<u> </u>
TOTAL HOME INVESTMENT PARTNERSHIP PROGRAM	5,623,371	6,886,901	0

ATTACHMENT A

D

В С

Project Name	FY 2017-18 Amended Budget	FY 2018-19 CM/CDC Recommended Budget	Additional Resources
EMERGENCY SOLUTIONS GRANT (ESG)			
ES01 Emergency Shelter - Provide temporary shelter for homeless persons by paying for operating costs and providing essential services (such as case management, child care, legal services, employment assistance, and medical/behavioral health services) for those in emergency shelter. FY 2018-19: City program estimated 90 clients to be served; contracts = 12,650. Additional resources: General Fund, State and County	1,587,807	570,854	9,211,130
ES02 Street Outreach - Provide case management and referral services to unsheltered homeless in using the local coordinated assessment system and assisting clients in obtaining Federal, State, and local assistance. FY 2018-19: estimated 125 clients to be served. Additional resources: General Fund	69,072	71,585	1,000,000
Essential Services/Operations Sub-Total	1,656,879	642,439	10,211,130
ES03 Homeless Prevention - Provide assistance to persons at-risk of homelessness who meet income limits below 30% of the area median income. Provide short-term (3 months) and medium-term (4 - 24 months) of rental assistance; payment of rental arrears up to 6 months. FY 2018-19: estimated 68 clients to be served. Additional resources: Private Grants	170,000	80,261	534,185
Homeless Prevention Sub-Total	170,000	80,261	534,185
ES04 Rapid Re-Housing - Provide rental assistance, financial assistance and housing relocation and stabilization services to move homeless people quickly to permanent housing. FY 2018-19: estimated 235 clients to be served. Additional resources: Continuum of Care and General Fund	1,065,784	366,654	4,845,605
Rapid Re-Housing Sub-Total	1,065,784	366,654	4,845,605
ES05 HMIS Data Collection - Provide client-level data collection for persons served by the grant, as well as training, generating reports, monitoring and	CO 000	25.000	
reviewing data quality. HMIS Data Collection Sub-Total	69,000 69,000	25,000 25,000	0
	09,000	20,000	<u> </u>
ES06 ESG Administration - Provide monitoring, data collection and evaluation of contracts and other program activities.	155,877	89,520	0
Program Administration Sub-Total	155,877	89,520	0
TOTAL EMERGENCY SOLUTIONS GRANT	3,117,540	1,203,874	15,590,920

ATTACHMENT A

Α

Project Name

HW01 Emergency/Tenant Based Rental Assistance - Provide emergency assistance and long-term rental assistance, with support services, to persons with HIV/AIDS and their families who live in the Dallas eligible metropolitan area. FY 2018-19: estimated 680 clients to be served. (Merged with E/TBRA Financial Assist and E/TBRA Housing Services)

HW02 **Facility Based Housing** - Provide housing operation costs, including lease, maintenance, utilities, insurance and furnishings, for facilities, with support services, that provide assistance to persons with HIV/AIDS and their families who live in the Dallas eligible metropolitan area. FY 2018-19: estimated 222 clients to be served. (Formerly Housing Facilities

HW03 Housing Placement & Other Support Services - Provide supportive services and housing placement assistance to persons with HIV/AIDS and their families who live in Dallas eligible metropolitan area. FY 2018-19: estimated 205 clients to be served. (Supportive Services category

rehabilitation/repair or acquisition funds for facilities that provide housing to persons with HIV/AIDS and their families who live in the metropolitan

HW05 Housing Information Services/Resource Identification - Provide housing navigation services consisting of a housing resource center with direct one-on-one housing referral assistance and online searchable housing database and web resources, as well as HMIS client level data collection for persons with HIV/AIDS and their families who live in the Dallas eligible metropolitan area. FY 2018-19: estimated 175 clients to be

HW06 **Program Administration/City of Dallas -** Provide administrative oversight, evaluation, technical assistance, and HMIS client-level data

costs for project sponsors in oversight and evaluation of program activities

TOTAL HOUSING OPPORTUNITIES FOR PERSONS W/ AIDS

GRAND TOTAL CONSOLIDATED PLAN BUDGET

HW07 Program Administration/Project Sponsors - Provide administrative

and HMIS client-level data collection for program activities.

HOUSING OPPORTUNITIES FOR PERSONS WITH AIDS (HOPWA)

Operations and merged with Supportive Services)

redesigned and now split into Facility Based Housing.)

HW04 Housing Facilities Rehab/Repair/Acquisition - Provide

served.

Other Public Services Sub-Total

Program Administration Sub-Total

collection for grant funds and program activities.

В

FY 2017-18

Amended Budget

3,177,000

753,615

1,238,313

704.345

151.212

172,980

272,880

445,860

6,470,345

29,249,287

6.024.485

С D FY 2018-19 Additional CM/CDC Recommended Resources **Budget** 3.766.134 0 2,040,000 228,625 0 0 0 151.212 0 6.185.971 0 186,265 0 272.880 0 459,145 0 6,645,116 0

34,344,924

25,886,143

41