#### HUMAN AND SOCIAL NEEDS DALLAS CITY COUNCIL COMMITTEE AGENDA

RECEIVED

2018 HAY -2 PM 1: 42

CITY SECRETARY DALLAS, TEXAS MONDAY, MAY 7, 2018
CITY HALL
COUNCIL BRIEFING ROOM, 6ES
1500 MARILLA STREET
DALLAS, TEXAS 75201
11:00 A.M. – 12:30 P.M.

Chair, Council Member Casey Thomas, II

Vice Chair, LGBT Task Force Chair, Deputy Mayor Pro Tem Adam Medrano
Youth Commission Chair, Mayor Pro Tem Dwaine R. Caraway
Senior Citizen Task Force Chair, Council Member Omar Narvaez
Education Task Force, Poverty Task Force, Homeless LGC Co Chair, Council Member Mark Clayton
Council Member B. Adam McGough

#### Call to Order

Approval of April 16, 2018 Minutes

#### **BRIEFINGS**

2. Mayor's Task Force on Poverty Update

Regina Montoya, Chair

Mayor's Task Force on Poverty

Mark Clayton

City Council Member, District 9
Co-Chair and City Council Liaison
Mayor's Task Force on Poverty

3. Equity Indicators Project Update

Theresa O'Donnell Chief of Resilience

Dr. Tim Bray

Institute for Urban Policy Research, Director

University of Texas at Dallas

4. Immediate Solutions Implementation Plan

Monica Hardman, Managing Director

Office of Homeless Solutions

5. Upcoming Agenda Item(s)

#### May 9, 2018

- A. Agenda Item #23: Authorize an Interlocal Agreement with the University of Texas Southwestern Medical Center on behalf of St. Paul University Hospital to provide guidance and assistance to routine postpartum women who are breastfeeding for the period March 1, 2018 through February 28, 2019 – Financing: No cost consideration to the City (city-wide)
- 6. Committee Forecast

**Adjourn** 

Casey Thomas, II, Chair

**Human and Social Needs Committee** 

#### **EXECUTIVE SESSION NOTICE**

A closed executive session may be held if the discussion of any of the above agenda items concerns one of the following:

- 1. seeking the advice of its attorney about pending or contemplated litigation, settlement offers, or any matter in which the duty of the attorney to the City Council under the Texas Disciplinary Rules of Professional Conduct of the State Bar of Texas clearly conflicts with the Texas Open Meetings Act. [Tex. Govt. Code §551.071]
- deliberating the purchase, exchange, lease, or value of real property if deliberation in an open meeting would have a detrimental effect on the position of the city in negotiations with a third person. [Tex. Govt. Code §551.072]
- deliberating a negotiated contract for a prospective gift or donation to the city if deliberation in an open meeting would have a detrimental effect on the position of the city in negotiations with a third person. [Tex. Govt. Code §551.073]
- 4. deliberating the appointment, employment, evaluation, reassignment, duties, discipline, or dismissal of a public officer or employee; or to hear a complaint or charge against an officer or employee unless the officer or employee who is the subject of the deliberation or hearing requests a public hearing. [Tex. Govt. Code §551.074]
- 5. deliberating the deployment, or specific occasions for implementation, of security personnel or devices. [Tex. Govt. Code §551.076]
- 6. discussing or deliberating commercial or financial information that the city has received from a business prospect that the city seeks to have locate, stay or expand in or near the city and with which the city is conducting economic development negotiations; or deliberating the offer of a financial or other incentive to a business prospect. [Tex Govt. Code §551.087]
- deliberating security assessments or deployments relating to information resources technology, network security information, or the deployment or specific occasions for implementations of security personnel, critical infrastructure, or security devices. [Tex. Govt. Code §551.089]

#### HANDGUN PROHIBITION NOTICE FOR MEETING OF GOVERNMENTAL ENTITIES

"Pursuant to Section 30.06, Penal Code (trespass by license holder with a concealed handgun), a person licensed under Subchapter H, Chapter 411, Government Code (handgun licensing law), may not enter this property with a concealed handgun."

"De acuerdo con la sección 30.06 del código penal (ingreso sin autorización de un titular de una licencia con una pistola oculta), una persona con licencia según el subcapítulo h, capítulo 411, código del gobierno (ley sobre licencias para portar pistolas), no puede ingresar a esta propiedad con una pistola oculta."

"Pursuant to Section 30.07, Penal Code (trespass by license holder with an openly carried handgun), a person licensed under Subchapter H, Chapter 411, Government Code (handgun licensing law), may not enter this property with a handgun that is carried openly."

"De acuerdo con la sección 30.07 del código penal (ingreso sin autorización de un titular de una licencia con una pistola a la vista), una persona con licencia según el subcapítulo h, capítulo 411, código del gobierno (ley sobre licencias para portar pistolas), no puede ingresar a esta propiedad con una pistola a la vista."

#### Human and Social Needs Committee Meeting Record

<u>Meeting Date:</u> Monday, April 16, 2018	Convened: 11:02 A.W. Adjourned: 12:30 P.W.			
Committee Members Present: Council Member Casey Thomas, II, Chair Deputy Mayor Pro Tem Adam Medrano, Vice Chair Mayor Pro Tem Dwaine R. Caraway	Committee Members Absent:  Other Council Members Present:			
Council Member Omar Narvaez Council Member Mark Clayton Council Member B. Adam McGough				
Staff Present: Nadia Chandler Hardy Zenae Palmer Cobbie Ransom Valencia Hooper Barbara Martinez Deborah Delay Mariah Cross McLaughlin Latrisce Johnson	Monica Hardman Lori Davidson Daniel Genz Dianne Gibson Taryn Brown Holly Hart Cal Estee			
AGENDA:				
Call to Order				
1. Approval of Minutes from the April 2, 2018 Hu Presenter(s): Council Member Casey Thomas, Information Only:				
Action Taken/Committee Recommendation(s) A motion was made to approve the April 2, 2018				
Motion made by: CM McGough Item passed unanimously: ⊠ Item failed unanimously: □	Motion Seconded by: CM Narvaez Item passed on a divided vote:  Item failed on a divided vote:			
2. Homeless Response System Update Presenter(s): Monica Hardman, Office of Hom President/CEO (Interim), Bridge Steps Information Only:	neless Solutions, Managing Director/Dr. David Woody,			
	): and boarding homes for the homeless that can handle ggests a joint committee meeting with EDH and HSN to			

CM Clayton suggests he will sign a letter from a leadership standpoint if it will help to enhance programming. MPT Caraway would like the suburbs to contribute financially to the City of Dallas to help eliminate the problem and better serve the homeless.

Human and Social Needs Committee Page 2 of 3 Meeting Record – May 7, 2018

	Motion made by: Item passed unanimously:  Item failed unanimously:	Motion Seconded by: Item passed on a divided vote:  Item failed on a divided vote:
3.	MayFair 2018 Presenter(s): Cobbie Ransom, III, Office of Commun Information Only:	ity Care, Manager III
	Action Taken/Committee Recommendation(s): CM Narvaez requests a senior affairs liaison from e Month.	very department to participate in Older Americans
	Motion made by: Item passed unanimously:  Item failed unanimously:	Motion Seconded by: Item passed on a divided vote:  ☐ Item failed on a divided vote: ☐
1.	Upcoming Agenda Item(s) Presenter(s): CM Casey Thomas, II Information Only:	
	Action Taken/Committee Recommendation(s):	
	Motion made by: CM Clayton Item passed unanimously:  Item failed unanimously:	Motion Seconded by: CM McGough Item passed on a divided vote:  Item failed on a divided vote:
C۱	Approved  M Thomas  M Clayton  M McGough	Opposed  MPT Medrano CM Narvaez
5.	Committee Forecast Presenter(s): Information Only:	
	Action Taken/Committee Recommendation(s):	
	Motion made by: Item passed unanimously: Item failed unanimously:	Motion Seconded by: Item passed on a divided vote: Item failed on a divided vote:
	APPROVED BY:	ATTEST:
	Casey Thomas, II, Chair Human and Social Needs Committee	Zenae Palmer, Coordinator Human and Social Needs Committee

#### Memorandum



DATE May 2, 2018

Honorable Members of the Human and Social Needs Committee:
Councilmember Casey Thomas, II (Chair), Deputy Mayor Pro Tem Adam Medrano (Vice Chair), Mayor Pro Tem Dwaine R. Caraway, Councilmember Omar Narvaez, Councilmember Mark Clayton, Councilmember B. Adam McGough

SUBJECT Mayor's Task Force on Poverty Update

#### **Summary**

On May 7, 2018, Regina Montoya, Chair of the Mayor's Task Force on Poverty (MTFP), will brief the Human and Social Needs Committee on drivers of poverty in Dallas and solutions proposed by the MTFP.

#### **Background**

On August 10, 2017, the Human and Social Needs Committee was briefed on poverty in Dallas, the MTFP's short-term successes, and its next steps. The Committee provided feedback on actions planned and in progress, and work continued.

#### Purpose of the Briefing

The purpose of this briefing is to provide an update on the work being done by the MTFP and its proposed solutions.

Please contact me if you have questions or require any additional information.

Theresa O'Donnell Chief of Resilience

C: Honorable Mayor and Members of the City Council
T.C. Broadnax, City Manager
Larry Casto, City Attorney
Craig D. Kinton, City Auditor
Bilierae Johnson, City Secretary
Daniel F. Solis, Administrative Judge
Kimberly Bizor Tolbert, Chief of Staff to the City Manager
Majed A. Al-Ghafry, Assistant City Manager

Jo M. (Jody) Puckett, Assistant City Manager (Interim)
Jon Fortune, Assistant City Manager
Joey Zapata, Assistant City Manager
M. Elizabeth Reich, Chief Financial Officer
Nadia Chandler Hardy, Chief of Community Services
Raquel Favela, Chief of Economic Development & Neighborhood Services
Directors and Assistant Directors

# Mayor's Task Force on Poverty Update

Human and Social Needs Committee May 7, 2018

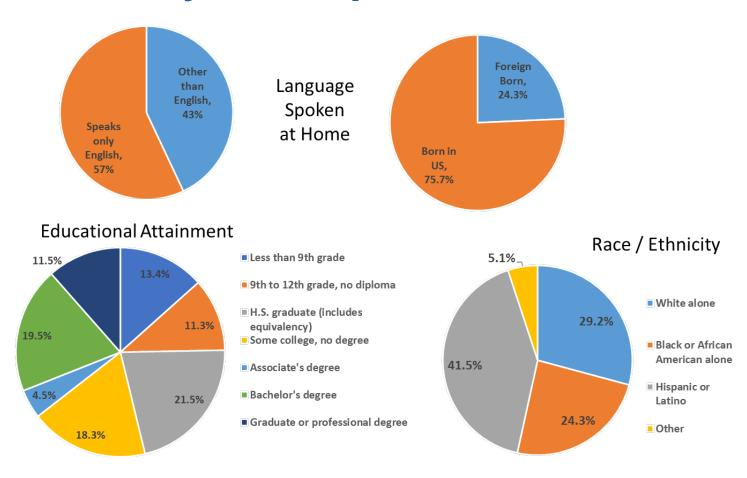
Regina Montoya Chair, Mayor's Task Force on Poverty

Mark Clayton,
City Councilmember, District 9
Co-Chair and City Council Liaison,
Mayor's Task Force on Poverty



MAYOR'S TASK FORCE ON POVERTY

# **Dallas Today: A Snapshot**





# **Dallas Poverty Facts**

- Since 2000, the number of people in poverty in the City of Dallas has increased approximately 39.1%, while the City's total population increased by only about 7.6%.
- 27.7% of Hispanics and 30.9% of African Americans in Dallas live below the poverty line.
- 145,600 Latinos and 95,270 African Americans live in poverty in Dallas.

2016 Source: U.S. Census Bureau, 2016 American Community Survey 5-Year Estimates 2000 Source: U.S. Census Bureau Census 2000





# Dallas County

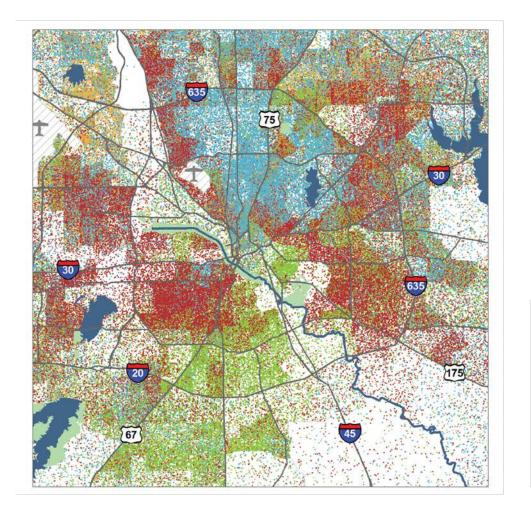
ECONOMIC OPPORTUNITY
ASSESSMENT



CENTER for PUBLIC POLICY PRIORITIES







# Dallas County is Geographically Segregated by Race and Ethnicity



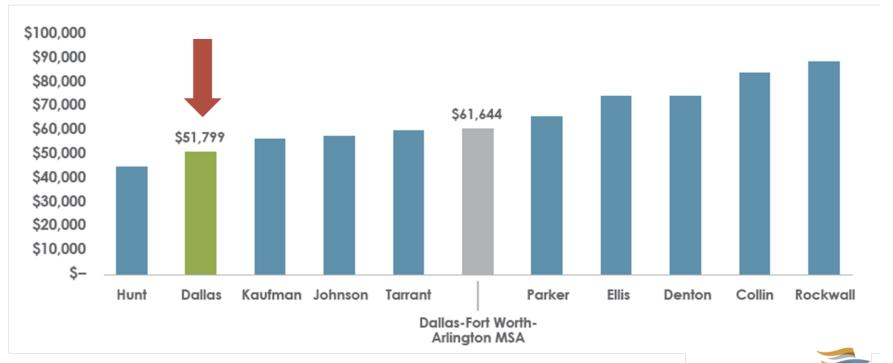
US Census Bureau, 2010 Census







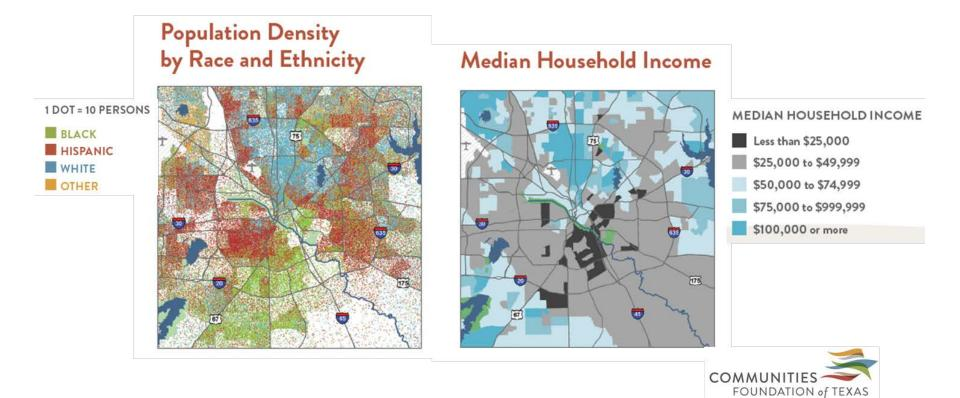
# Dallas County's households have lower median income than most surrounding counties





2015 American Community Survey, U.S. Census Bureau

# Clear connections between income and racial segregation in Dallas County

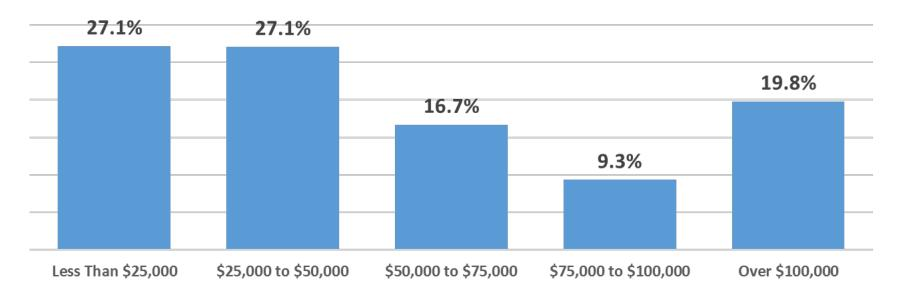




- Sharp decline in median income
- Declining share of middle-income households/increasing numbers of "Have" and "Have-Not" neighborhoods

#### **Dallas Household Incomes**

Total	Less Than	\$25,000 to	\$50,000 to	\$75,000 to	Over
Households	\$25,000	\$50,000	\$75,000	\$100,000	\$100,000
514,588	132,443	132,018	81,389	45,485	

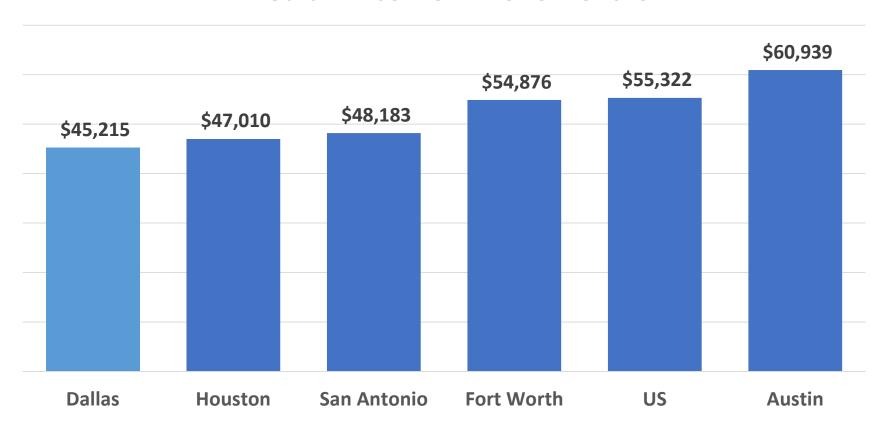


More than half of Dallas households make less than \$50,000 per year



# **Average Median Income**

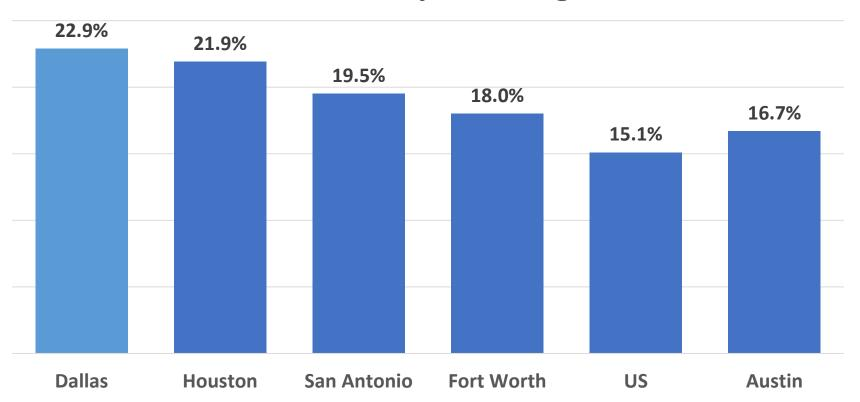
#### **Median Income in 2016 Dollars**





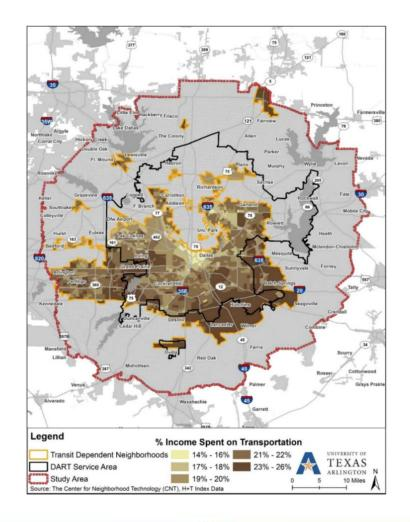
# **Percent of Population in Poverty**

#### **2016 Poverty Percentages**





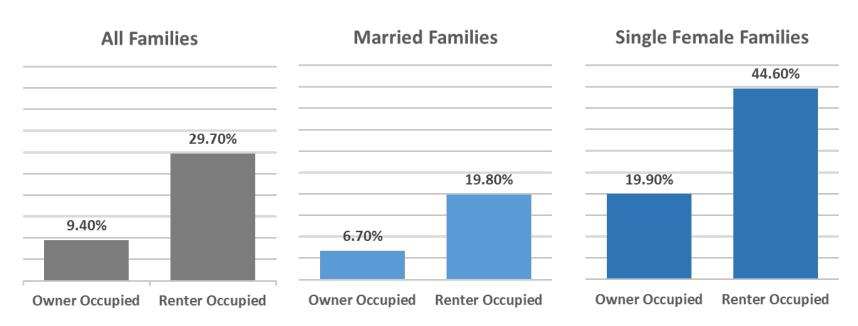
- Lack of affordable transportation
  - Average transportation cost in the U.S. is 15% of household income.
  - Dallas transportation costs range from 14% to 26%.
  - More than 73% of Section 8 Multifamily Affordable Housing properties in Dallas are unaffordable with regard to transportation costs.





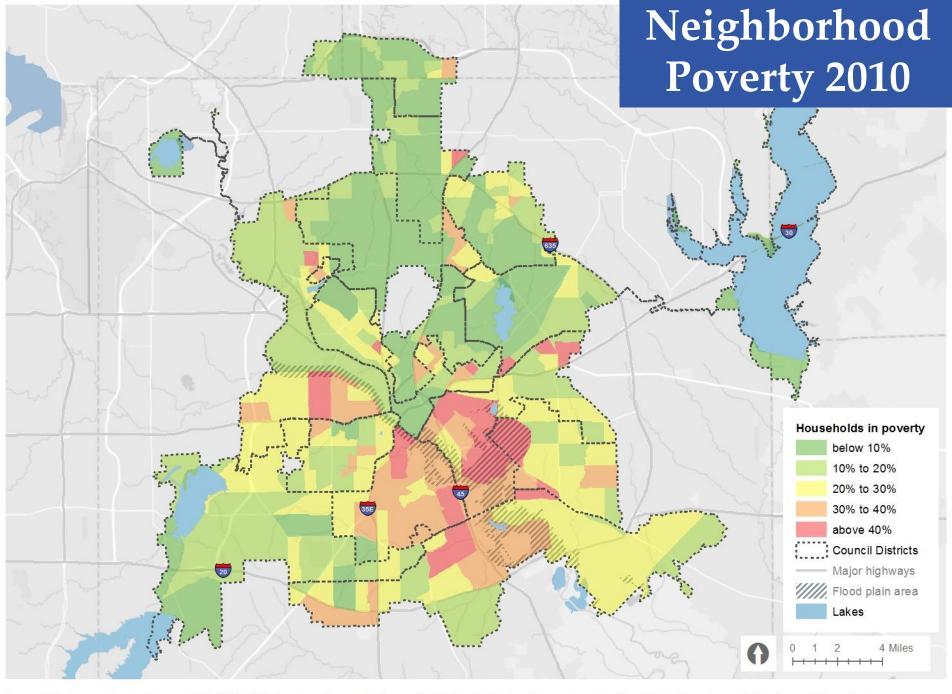
 Lack of home ownership/high rental percentage/single-family rentals

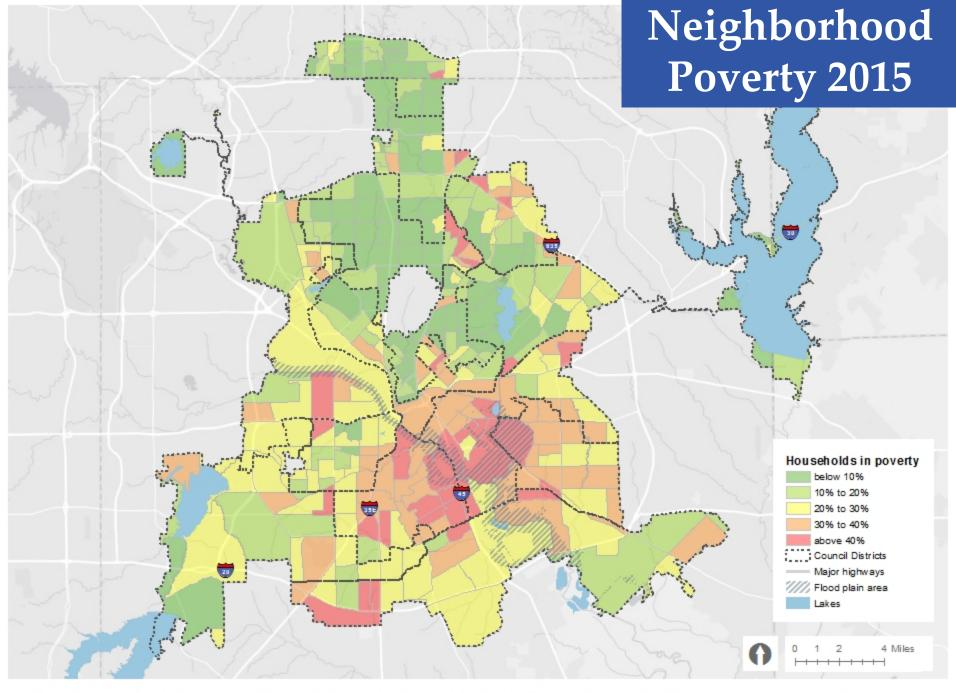
#### **Poverty Rate by Housing Tenure and Family Type**





Neighborhoods of concentrated poverty, which are increasing



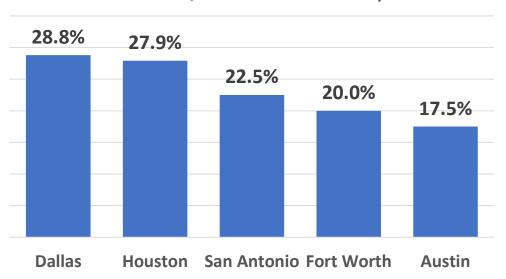


High number of households with children living in poverty

# Children are the Face of Poverty

#### Too many families with children live in poverty.

% of Families w/ Children Below Poverty Level



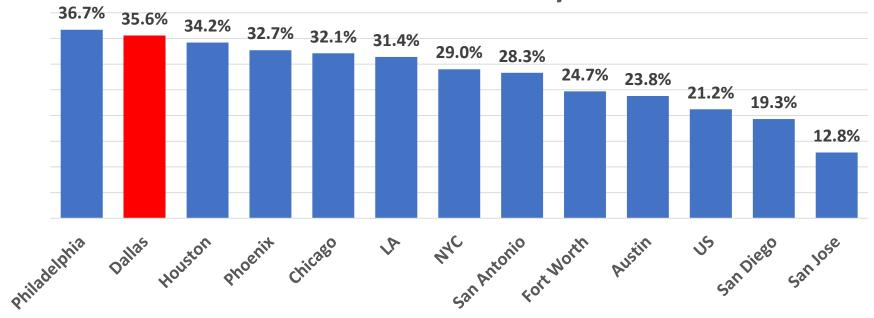




# Impacts of Poverty on Children

Dallas has the second-highest child poverty rate among large U.S. cities.

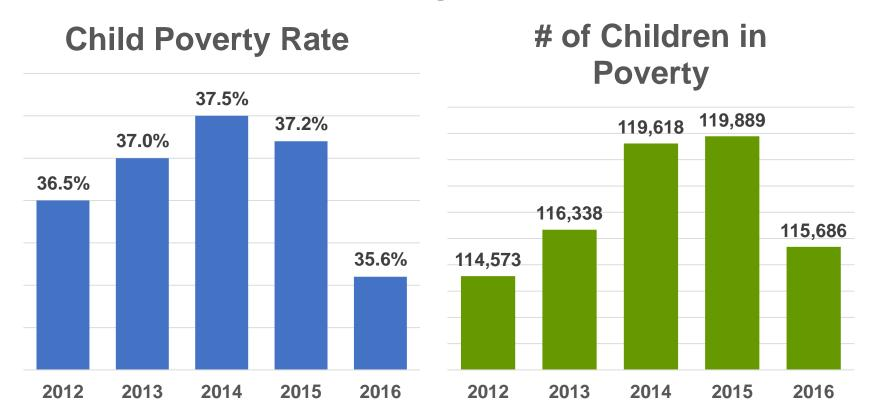
#### **Children in Poverty**





# Impacts of Poverty on Children

#### However, we are improving...





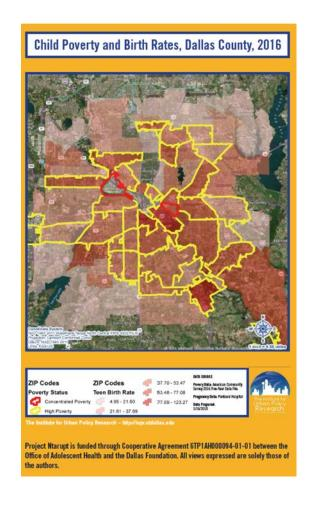
- Lack of educational attainment
  - 46.2% of Dallas residents have a high school degree or less
    - 13.4% less than 9th grade
    - 11.3% 9th to 12th grade, no diploma
    - 21.5% high school graduate (includes equivalency)



- High percentage of limited English proficiency
  - 43% of Dallas residents speak a language other than English



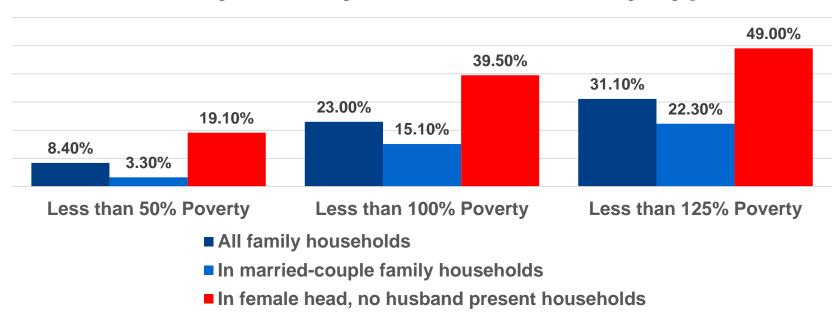
- High teen birth rates
  - U.S. rate: 22/1,000
  - Texas rate: 35/1,000 (5th highest in the nation)
  - Dallas County rate: 39/1,000
  - Selected Dallas zip codes: 53-123/1,000





 High poverty rates for single women heads of households with children

#### Poverty Rate by Household Family Type



# **Solutions Update**

- Operationalize a systemic approach to poverty alleviation through grant from Community Council of Greater Dallas
- Support funding for grants to Dallas Public Library and other providers for English-language acquisition and explore public/private/nonprofit partnerships to increase opportunities for English-language acquisition and literacy
- Support City of Dallas housing goals to guide a comprehensive housing policy:
  - Create and maintain available and affordable housing throughout Dallas
  - Promote greater fair housing choices
  - Overcome patterns of segregation and concentrations of poverty through incentives and requirements



# **Solutions Update**

- Support CPPP solutions for transportation: "Establish goal for DART to reduce home-to-work travel time to under one hour for significant percentage of rider and transit mobility goals for DART to ensure access in currently underserved communities"
- Support and implement new City of Dallas initiatives regarding equity and inclusion for all neighborhoods
- Support initiatives focusing on amelioration of child poverty
- Support a qualitative approach to solutions for reducing the number of single women heads of household living in poverty



# **Solutions Update**

- Support policy recommendation from CPPP: "A public-private partnership to establish Financial Opportunity Centers in targeted neighborhoods to provide access to Volunteer Income Tax Assistance sites, financial coaching, home ownership opportunities, workforce development, benefits access, GED testing and English language learning"
- Increased focus on teen pregnancy reduction, including support for media campaign
- Greater coordination with nonprofit community for enhanced delivery of services
- Development of metrics and analysis of national best practices for implementation in Dallas



# Mayor's Task Force on Poverty Update

Human and Social Needs Committee May 7, 2018

Regina Montoya Chair, Mayor's Task Force on Poverty

Mark Clayton,
City Councilmember, District 9
Co-Chair and City Council Liaison,
Mayor's Task Force on Poverty



MAYOR'S TASK FORCE ON POVERTY

#### Memorandum



DATE May 4, 2018

Honorable Members of the Human and Social Needs Committee:
Councilmember Casey Thomas, II (Chair), Deputy Mayor Pro Tem Adam Medrano (Vice Chair), Mayor Pro Tem Dwaine R. Caraway, Councilmember Omar Narvaez, Councilmember Mark Clayton, Councilmember B, Adam McGough

**SUBJECT Equity Indicators Project Update** 

#### Summary

On May 7, 2018, I will be briefing the Human and Social Needs Committee on the status of the Equity Indicators project, along with Dr. Tim Bray, Director of the Institute for Urban Policy Research at the University of Texas at Dallas.

#### **Background**

The Human and Social Needs Committee received preliminary information on the Equity Indicators project during its October 16, 2017, meeting as part of the "100 Resilient Cities Update" briefing. The Committee provided direction to staff and work continued. On December 4, 2017, staff provided an update to the Committee on their progress, and Committee members provided specific recommendations for further development of the project.

#### Purpose of the Briefing

The purpose of this briefing is to provide an overview of the Equity Indicators project, present the preliminary findings on equity indicators collected to date, and discuss the project's next steps.

Please contact me if you have questions or require any additional information.

Theresa O'Donnell Chief of Resilience

Honorable Mayor and Members of the City Council
T.C. Broadnax, City Manager
Larry Casto, City Attorney
Craig D. Kinton, City Auditor
Billierae Johnson, City Secretary
Daniel F. Solis, Administrative Judge
Kimberly Bizor Tolbert, Chief of Staff to the City Manager
Majed A. Al-Ghafry, Assistant City Manager

Jo M. (Jody) Puckett, Assistant City Manager (Interim)
Jon Fortune, Assistant City Manager
Joey Zapata, Assistant City Manager
M. Elizabeth Reich, Chief Financial Officer
Nadia Chandler Hardy, Chief of Community Services
Raquel Favela, Chief of Economic Development & Neighborhood Services
Directors and Assistant Directors

# **Equity Indicators Project Update**

Human and Social Needs Committee May 7, 2018

Theresa O'Donnell Chief Resilience Officer City of Dallas

Dr. Tim Bray, Director Institute for Urban Policy Research University of Texas at Dallas



#### **Overview**

- Provide an overview of the Equity Indicators project
- Present the equity indicators and preliminary findings
- Next steps



## **Background**

- On October 16, 2017, the Human and Social Needs Committee received an update on the Resilient Dallas Phase II scope of work that included an introduction to the Equity Indicators project.
- On December 4, 2017, the Equity Indicators project team sought direction from the Human and Social Needs Committee on proposed domains and indicators.

## **Equality vs. Equity**



www.rwjf.org

### **Incorporating Equity Indicators into the Resilient Dallas Strategy**

A Resilient Dallas is an equitable Dallas

Goal 1: Advance equity in City government.

Dallas is welcoming when we embrace our diversity

**Goal 2:** Ensure Dallas is a Welcoming City to immigrants and all residents.

Dallas works when our people work

**Goal 3:** Expand economic opportunity for Dallas' vulnerable and marginalized residents.

Dallas moves when our people can move

**Goal 4:** Ensure Dallas provides residents with reasonable, reliable, and equitable transportation access.

Dallas is healthy when our people are healthy

Goal 5: Leverage partnerships to promote healthy communities.

Dallas thrives when our neighborhoods thrive

**Goal 6:** Invest in neighborhood infrastructure to revitalize historically underserved neighborhoods.

**Goal 7:** Promote environmental sustainability to improve public health and alleviate adverse environmental conditions.

## **Equity Initiatives**

A Resilient Dallas is an equitable Dallas

Goal 1: Advance equity in City government.

### **Initiatives**

- 1.1 Build an equitable City administration and workplace culture.
- 1.2 Support and partner with anchor institutions and community-based efforts to advance equity initiatives across Dallas by recognizing and reconciling a history of inequity and fostering communication of social differences between diverse communities and individuals.
- 1.3 Incorporate an Equity Lens into the citywide visioning process for Goals for Dallas 2030, creation of the City's Strategic Plan, and development of the biennial budget.
- 1.4 Commit to identifying and measuring inequity to drive collaborative action across sectors.



### **Initiative**

1.1 Build an equitable City administration and workplace culture.

Action	Lead	Partners	Launch Timeframe
1.1.1 Conduct an internal audit of City policies to develop a common understanding of equity within the organization as an employer and as a service provider to our residents.	City Manager's Office	Equity consultant	Fall 2018
1.1.2 Examine administrative policies and programs through a shared learning process that includes trainings, data collection, and monitoring.	City Manager's Office	City of Dallas departments	Spring 2019

### **Initiative**

1.2 Support and partner with anchor institutions and community-based efforts to advance equity initiatives across Dallas by recognizing and reconciling a history of inequity and fostering communication of social differences between diverse communities and individuals.

Action	Lead	Partners	Launch Timeframe
1.2.1 Engage in external community conversation with Dallas Truth, Racial Healing and Transformation through intentional listening, examination of institutional racism in policies, and commitment to timely change.	Dallas Truth, Racial Healing and Transformation	City of Dallas	Fall 2018
1.2.2 Support the efforts of Dallas ISD's Racial Equity Office by acknowledging race and place matter in educational achievement and collaborating on strategies and actions to drive timely change in neighborhoods where disparate conditions impact a child's ability to learn.	Dallas ISD Racial Equity Office	City of Dallas	Summer 2017 (City collaboration to begin Summer 2018)

### **Initiative**

1.3 Incorporate an Equity Lens into the citywide visioning process for Goals for Dallas 2030, creation of the City's Strategic Plan, and development of the biennial budget.

Action	Lead	Partners	Launch Timeframe
1.3.1 Review City policies and programs to assess opportunities for progress in achieving equity in service delivery.	City Manager's Office	City of Dallas departments, philanthropic organizations	Fall 2018
1.3.2 Integrate Equity Indicators into Dallas 365 to demonstrate effectiveness in achieving equity in service delivery over time.	Office of Resilience, Office of Budget	City of Dallas departments	Summer 2018

### **Initiative**

1.4 Commit to identifying and measuring inequity to drive collaborative action across sectors.

Action	Lead	Partners	Launch Timeframe
1.4.1 Work with the City University of New York's (CUNY) Institute for State and Local Governance and the University of Texas at Dallas' (UTD) Institute for Urban Policy Research to design and publish Equity Indicators that measure and assess progress toward achieving greater equity in Dallas over time.	Office of Resilience	CUNY Institute for State and Local Governance, UTD Institute for Urban Policy Research	Spring 2018
1.4.2 Work with the Community Council of Greater Dallas, universities, philanthropic foundations, nonprofits, and service providers to develop and maintain an open-access platform for curated, community-wide data to foster collaboration, align resources, drive actions, and measure outcomes in pursuit of shared community goals.	Department of Communication and Information Services, Community Council of Greater Dallas	University and nonprofit data curators	Fall 2018

## **Dallas Equity Indicators**

- Developed by the City University of New York Institute for State and Local Governance (ISLG)
- Funding has been provided by the Rockefeller Foundation for ISLG to work with five cities
  - Dallas, Tulsa, St. Louis, Oakland and Pittsburgh
- University of Texas at Dallas Institute for Urban Policy Research (IUPR) has been our data partner on this project







## **Dallas Equity Indicators**

- Goal: To design a framework of indicators to measure progress toward achieving greater equity in Dallas over time
  - Policy tool that can be used by communities, government agencies, researchers, and policy groups
  - Use same methodology as NYC, but working to create a tailored tool for Dallas

### • Focus:

- People who experience inequities
- The areas in which they experience inequity
- The current state of equity in these areas
- How the state of equity changes over time



## **Process of Developing Tool**

### 1. Identify goals/objectives and priority areas

 Based on City Council priorities, Resilience Strategy, other planning efforts underway, prior community engagement, etc.

### 2. Identify relevant inequities and groups

Experienced locally

### 3. Develop initial draft of framework

- Themes, topics, and sample indicators
- Disadvantaged groups

### 4. Test indicators

 To determine availability of data and whether indicators make sense in light of data



## **Process of Developing Tool (cont.)**

- 5. Finalize first year tool and release 2018 static scores
- 6. Potentially revise indicators based on feedback
- 7. Conduct second round of data collection
- 8. Release 2019 static scores and 2018-2019 change scores

### **Scores Over Time**

### Four Levels

- City score
- Theme score
- Topic score
- Indicator score

### **Static Scores**

- From 1 to 100 (highest <u>in</u>equity to highest equity)
- Aggregate lower level scores to produce higher level scores

### Change Scores

- Increase (+), decrease (-), no change (0)
- Change score = Current year's score baseline



## **Equity Indicators Listening Sessions**

UTD convened seven listening sessions and attended two town hall meetings to gather input and hear from Dallas residents, advocates, and service providers about their perceptions of Dallas' current state of equity in the topical areas identified by researchers:

- Justice
- Economic Opportunity
- Housing
- Public Health
- Education
- Transportation
- Arts and Culture



## **Resulting Equity Indicators**

- The six themes remained the same:
  - Economic Opportunity
  - Education
  - Housing and Neighborhood Quality
  - Justice and Government
  - Public Health
  - Transportation and Infrastructure
- 24 topics minor variations
- 72 indicators total



## **Equity Themes and Topics**



## **Equity Themes and Topics**



Fairness & Legitimacy Incarceration **Law Enforcement** Victimization



**Behavioral Risk Factors Health Care Population Health Maternal and Child Health** 



TRANSPORTA-TION& INFRA-

**Access to Services Access to Transportation Quality of Transportation** STRUCTURE Built and Natural Environment

## **Preliminary Scores**

UTD has provided preliminary indicator and theme scores for four of the six themes. Education and Transportation theme scores are not finalized and are not included here.

Please note, all scores are preliminary and subject to change prior to publication of the final report.



## **Economic Opportunity Theme Score: 28/100**

- The sample indicator Job Opportunities is one of the three least equitable indicators with a score of 1
- Racially diverse neighborhoods have access to 17 times the number of jobs (40,000+) within a 30-minute public transit commute as majority-Black neighborhoods (~2,500)

Topic	Score
Business Development	29
Employment	29
Income	37
Poverty	19

## Housing and Neighborhood Quality Theme Score: 49/100

- The sample indicator Internet Coverage earned a score of 16
- Fewer than 10% of White households lack internet access, compared to more than 30% of African American households

Topic	Score
Affordability of Housing	49
Community Resources	63
Quality of Housing	25
Services	61

## **Justice and Government Theme Score: 46/100**

- Whites are five times more likely than Hispanics to serve on a board or commission (Representation in Government)
- Traffic stops involving African Americans are
   1.5 times more likely to result in a vehicle search than those involving Whites (Traffic Stops)

Topic	Score
Government	57
Incarceration	43
Law Enforcement	42
Victimization	40

## Public Health Theme Score: 38/100

- The rate of asthma for Black children is almost eight times the rate for Asians and just more than four times the rate for Whites and Hispanics (Child Asthma)
- The pregnancy rate for Hispanic mothers under the age of 16 is nearly five times higher than the rate for White mothers (Teen Pregnancy)

Topic	Score
Behavioral Risk Factors	36
Health Care	50
Population Health	35
Maternal and Child Health	32

## **Next Steps**

- Complete indicator scoring and release first report
- Collaborate in an extensive community engagement effort with Truth, Racial Healing and Transformation, as well as other local community groups
- Re-evaluate indicators after receiving feedback and input from the community
- Second round of data collection will begin Summer 2018
- Second report with an analysis of change (or no change) by the first quarter of 2019



# **Equity Indicators Project Update**

Human and Social Needs Committee May 7, 2018

Theresa O'Donnell Chief Resilience Officer City of Dallas

Dr. Tim Bray, Director Institute for Urban Policy Research University of Texas at Dallas



## **Appendix**

## **Listening Session: Justice**

- Policing practices
- Presence of law enforcement in neighborhoods
- Response times
- Warnings/tickets issued vs. arrests
- Tenant vs. landlord legal disputes
- Criminalization of homelessness



## **Listening Session: Economic Opportunity**

- Develop a racial equity toolkit for economic development initiatives
- Establish local hiring policies for marginalized persons and groups
- Barriers to employment for people of color that remain regardless of available training programs
- Jobs and training programs that are inaccessible due to location or language barriers
- Child poverty/child homelessness



## **Listening Session: Housing**

- City commitment to affordable housing opportunities
- Incompatible land uses within close proximity to neighborhoods of color
- Inadequate infrastructure in low-income neighborhoods: sidewalks, lighting, internet

## **Listening Session: Public Health**

- Barriers to health insurance and the rate of uninsured/under-insured people
- Food deserts
- Reproductive health/maternal health
- Environmental health effects of industrial/heavy commercial land uses within close proximity to low-income neighborhoods

## **Listening Session: Education**

- The impacts of gentrification on student displacement and academic achievement
- Educational opportunities that address the gap of college readiness
- Disciplinary measures that disproportionately impact students of color

## **Listening Session: Transportation**

- Accessibility of public transportation
- Holistic approach to housing, transportation, economic development, and public health
- Safety of public transportation and pedestrianism is impacted by driving culture, inadequate sidewalks, and facilities
- Transportation should be viewed as a tool for public access
- Priority should be given to transportation infrastructure



#### **Memorandum**



DATE May 4, 2018

Honorable Mayor and Members of the City Council: Councilmember Casey Thomas, II (Chair), Deputy Mayor I

Councilmember Casey Thomas, II (Chair), Deputy Mayor Pro Tem Adam Medrano (Vice Chair), Mayor Pro Tem Dwaine R. Caraway, Councilmember Omar Narvaez, Councilmember Mark Clayton, Councilmember B. Adam McGough

**SUBJECT Immediate Solutions Implementation Plan** 

#### **Summary**

On May 7, 2018, the Human and Social Needs Committee will be briefed on the Office of Homeless Solutions (OHS) Immediate Solutions Implementation Plan by Monica Hardman, Managing Director of Office of Homeless Solutions.

#### **Background**

Overall homelessness and unsheltered homelessness has increased 9% and 23% respectively since 2017. This plan will detail the four-phase process to address expanding shelter capacity, transitional, and permanent supportive housing. OHS has collaborated with the Citizen Homelessness Commission (CHC) in the development of the recommended immediate solutions and will coordinate with the Dallas Area Partnership as it relates to the development of the \$20 million Bond Program for homelessness. The briefing materials are attached for your review.

Please contact me if you have any questions or require any additional information.

Nadia Chandler Hardy
Chief of Community Services

c:

T.C. Broadnax, City Manager
Larry Casto, City Attorney
Craig D. Kinton, City Auditor
Bilierae Johnson, City Secretary
Daniel F. Solis, Administrative Judge
Kimberly Bizor Tolbert, Chief of Staff to the City Manager
Majed A. Al-Ghafry, Assistant City Manager

Jo M. (Jody) Puckett, Assistant City Manager (Interim)
Jon Fortune, Assistant City Manager
Joey Zapata, Assistant City Manager
M. Elizabeth Reich, Chief Financial Officer
Raquel Favela, Chief of Economic Development & Neighborhood Services
Theresa O'Donnell, Chief of Resilience
Directors and Assistant Directors

# Immediate Solutions Implementation Plan

**Human and Social Needs Committee** 

May 7, 2018

Monica Hardman, Managing Director Office of Homeless Solutions



City of Dallas

### **Overview**

- Purpose
- Background
- Implementation Plan
- Best Practice Case Study Highlights
- Role of CHC and Dallas Area Partnership
- Next Steps



## **Purpose**

 Overview of the Office of Homeless Solution's Immediate Solution's Plan

- 2017 Bond Program Framework
- Examine Best Practice Case Studies

 Define role of CHC and Dallas Area Partnership and discuss next steps

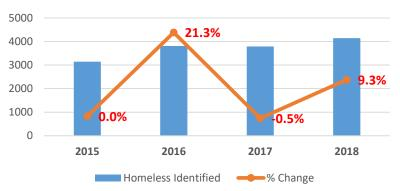
## **Background**

2018 Point In Time (PIT) Count Results for Dallas and Collin Counties:

- 4,140 homeless identified (9% increase from 2017)
- 1,341 unsheltered homeless (23% increase from 2017)

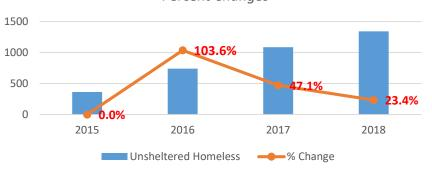
### **Total Homeless Identified**

Percent Changes



#### **Unsheltered Homeless**

Percent Changes



## Implementation Plan

- Phase I: Increase Shelter Capacity
- Phase II: Temporary Pop-Ups
- Phase III: Master Lease/Landlord Incentive Program
- Phase IV: \$20 million Bond Development of Transitional and Permanent Supportive Housing

## Phase I: Increase Shelter Capacity





- Pay-to-Stay Shelter Bed concept
- City to pay \$12 per bed per night
- Up to 90 day stay
- Direct referrals from OHS Street Outreach
- Low Barrier
- Case management
- Implementation May 2018



## **Phase II: Temporary Pop-Ups**

- Utilizing city-owned facilities and land
- Faith-based partnerships
- Quarterly city council district rotation
- Up to 50 persons per site
- Up to 90 day stay
- Contracted shelter operators
- Pilot implementation July 2018

### **Target populations:**





**Families** 

**TAY** 







**Veterans** 

### Phase II: A Day in the Life at a Pop-Up

- MLK and West Dallas Multipurpose Centers are pilot sites.
- Procured vendor to manage shelter operations:
  - Referral and intake process
  - Security
  - Meals and snacks
  - Hygiene and toiletry services
  - Storage and pest control
  - > Case management and transportation services
  - Workforce development
  - Recreational and pro-social activities



### Phase III: Master Lease & Landlord Incentive





- Address bottleneck
- City can pay rental subsidy, security and/or utility deposit
- Risk mitigation plan
- Low concentration and dispersed throughout City
- Potential site criteria
- Implementation July 2018



## **Phase IV: Housing Development**

- \$20 million Bond approved November 7, 2017
- Permanent, supportive, and transitional housing facilities for the homeless
- Seed funding and gap financing
- Release first NOFA Summer 2018
- Total need estimated at \$200 million
- 1,000 new PSH units over the next 5 years



### 2017 Bond Implementation Framework

- NOFA Criteria
- Competitive procurement process
- Highly leveraged
- Innovation and creativity
- Emphasis on fundraising from philanthropic community



## **Best Practice Case Study: TAY**

Sheakley Center for Youth in Cincinnati, OH. Developer Lighthouse Youth Services



- First floor shelter, resource center, street outreach
- 39 PSH units floors 2-4
- Adaptive re-use of blighted commercial warehouse (64,000 sq. ft.)
- LIHTC project
- Total Project Cost \$7.5 million
- City provided \$600,000 in gap financing

## **Best Practice Case Study: Chronically Homeless**



New Hope Housing in Houston, TX

- 160 SRO Units with supportive services
- Total Project Cost \$8.9 million
- Public and Private Partnerships
- Financing from individuals, corporations, and foundations



## Best Practice Case Study: Chronically Homeless Brea

### The Brook – Bronx, NY

- \$43 million total project cost
- 190 units
- Mixed use property community and retail space on the ground floor

### Breaking Ground Properties in New York and Connecticut provide supportive housing paired with wraparound services for the chronically homeless, including those with

mental illness.





## **Best Practice Case Study: Disabled**

### Community First! Village Austin, TX

- \$12 million total project cost
- Private fund financing
- 27-acres of manufactured container homes including ADA compliant units
- Supportive community for disabled and chronically homeless in Central Texas















# **Best Practice Case Study: Supportive Services**

## **SEARCH Homeless Services in Houston, TX** provides the following to homeless veteran participants:

- Employment and Training
- Housing
- Legal Services
- Case management
- Food vouchers
- Bus passes
- Work clothing and supplies



## Role of Major Stakeholder Groups

## Citizens Homelessness Commission

- Advise on policy objectives and goals
- Provide advisory support for OHS staff recommendations
- Coordinate with other local and regional bodies addressing homelessness

## Dallas Area Partnership to Prevent and End Homelessness

- Adoption of CSH 3-Yr Strategic Plan
- Spearhead implementation of strategic plan
- Financial support & fundraising for increased supportive housing

### **Next Steps**

- Citizens Homelessness Commission May 10th
- Dallas Area Partnership meeting May 17th
- Second HSN presentation May 23rd
- City Council briefing June 6th
- Continued working group meetings for partners/stakeholders
- Community Outreach & Marketing Plan
- Implementation: Tentatively May-August 2018



# Immediate Solutions Implementation Plan

**Human and Social Needs Committee** 

May 7, 2018

Monica Hardman, Managing Director Office of Homeless Solutions



City of Dallas

#### **AGENDA ITEM #23**

STRATEGIC Human and Social Needs

PRIORITY:

AGENDA DATE: May 9, 2018

COUNCIL DISTRICT(S): All

**DEPARTMENT:** Office of Community Care

CMO: Nadia Chandler Hardy, 671-9195

MAPSCO: N/A

#### **SUBJECT**

Authorize an Interlocal Agreement with the University of Texas Southwestern Medical Center on behalf of St. Paul University Hospital to provide guidance and assistance to routine postpartum women who are breastfeeding for the period March 1, 2018 through February 28, 2019 - Financing: No cost consideration to the City

### **BACKGROUND**

The City of Dallas Office of Community Care, Women, Infants and Children (WIC) Program currently provides guidance and assistance to routine postpartum women who are breastfeeding and who have infants in the St. Paul University Hospital Newborn Nursery. This Interlocal Agreement will authorize the WIC Program breastfeeding peer counselors and lactation consultants to provide opportunities for women eligible for or enrolled in WIC to receive breastfeeding support in St. Paul University Hospital.

The WIC Program breastfeeding peer counselors and lactation consultants have provided breastfeeding information and support to postpartum patients in St. Paul University Hospital since 2013. As a result of community collaborations such as this, the breastfeeding initiation rate of mothers enrolled in WIC is 95%. This is above the Healthy People 2020 Health Objectives to increase at 82% the proportion of mothers who breastfeed their babies in the early postpartum period.

The health benefits of breastfeeding infants during hospital stays are well documented. The colostrum in mothers' breastmilk stimulates infants' gastrointestinal maturation and facilitates digestion. Colostrum also provides the babies' "first immunizations" by immediately protecting the infants from disease and boosting their immune systems.

Research clearly indicates that hospital practices such as separation of mother and infant and delay in getting the baby to the breast following birth have negative effects on successful breastfeeding.

### **BACKGROUND** (continued)

The WIC Program breastfeeding peer counselors and lactation consultants in St. Paul University Hospital help to create environments that facilitate breastfeeding. They offer new mothers information to get breastfeeding off to a good start, tips on increasing milk supply, and address breastfeeding concerns.

### PRIOR ACTION/REVIEW (COUNCIL, BOARDS, COMMISSIONS)

Information about this item will be provided to the Human and Social Needs Committee on May 7, 2018.

### **FISCAL INFORMATION**

No cost consideration to the City.

WHEREAS, the City of Dallas is a Texas municipal corporation of the State of Texas; and

**WHEREAS**, the University of Texas Southwestern Medical Center is a political subdivision of the State of Texas, which furnishes medical aid and hospital care to indigent and needy persons residing in the hospital district; and

WHEREAS, Chapter 791 of the Texas Government Code permits two governmental agencies to contract with each other to perform governmental functions and services; and

**WHEREAS**, the City and the University of Texas Southwestern Medical Center on behalf of St. Paul University Hospital desire to enter into an Interlocal Agreement to provide guidance and assistance to routine postpartum women who are breastfeeding for the period March 1, 2018 through February 28, 2019.

Now, Therefore,

#### BE IT RESOLVED BY THE CITY COUNCIL OF THE CITY OF DALLAS:

**SECTION 1.** That the City Manager is hereby authorized to sign an Interlocal Agreement (ILA) with the University of Texas Southwestern Medical Center on behalf of St. Paul University Hospital, approved as to form by the City Attorney, to provide guidance and assistance to routine postpartum women who are breastfeeding for the period March 1, 2018 through February 28, 2019; and execute any and all documents required by the ILA.

**SECTION 2.** That this contract is designated as Contract No. MGT-2018-00004805.

**SECTION 3.** That this resolution shall take effect immediately from and after its passage in accordance with the provisions of the Charter of the City of Dallas, and it is accordingly so resolved.

Human & Social Needs Committee - FY2018 Agenda Forecast		
Date	Briefing(s)	Presenter
May 21, 2018	Community Centers: Opportunity Builder	Jessica Galleshaw, Managing Director Office of Community Care
	Teen Pregnancy Initiative	Jessica Galleshaw, Managing Director Office of Community Care
Future Agendas: 2018	LGBTQ Taskforce Briefing	
	Education Taskforce Briefing	
	Homeless Response System: Immediate Solutions	
	Office of Homeless Solutions Strategic Plan	
	MLK 2019	
	WIC Briefing	
	Welcoming Communities & Immigrant Affairs Update	
	Census 2020	
	Youth Commission	
	Dallas Area Partnership to End and Prevent Homelessness	