PUBLIC SAFETY COMMITTEE

DALLAS CITY COUNCIL COMMITTEE AGENDA

RECEIVED

2016 MAR 25 AM 8: 58

CITY SECRETARY DALLAS, TEXAS MONDAY, MARCH 28, 2016 CITY HALL COUNCIL BRIEFING ROOM, 6ES 1500 MARILLA DALLAS, TEXAS 75201 11:00 A.M. – 12:30 P.M.

Chair, Council Member Adam Medrano
Vice Chair, Council Member B. Adam McGough
Council Member Sandy Greyson
Council Member Tiffinni A. Young
Council Member Jennifer S. Gates
Council Member Philip T. Kingston

Call to Order

1. Approval of Minutes from the February 22, 2016 Public Safety Committee Meeting

BRIEFINGS

2. Dallas Police Department Crime Report Police Chief David O. Brown Dallas Police Department

3. Community Policing 2.0 Assistant Chief Santos Cadena (CP 2.0) Dallas Police Department

4. Communications Operations Center Major Elaine Page
(Handling Calls for Service) Dallas Police Department

5. Administrative (Police) Reports

Deputy Chief Gilberto Garza
Dallas Police Department

A. Control #2014-044 B. Control #2014-045

C. Control #2014-107 D. Control #2014-138

E. Control #2014-209 F. Control #2014-229
G. Control #2014-230 H. Control #2014-255

I. Control #2014-281 J. Control #2014-282

K. Control #2014-283 L. Control #2014-284

6. Upcoming Agenda Item(s)

April 13, 2016

A. Draft Agenda Item: Authorize an Interlocal Agreement with the Comal County District Attorney, Balcones Heights Police Department, Boerne Police Department, Kendall County Sheriff's Office, San Antonio Police Department, Comal County Sheriff's Office, Gonzales Police Department, Inspector General, Guadalupe County Sheriff's Office, New Braunfels Police Department and the Comal County Gang Offender Narcotics Enforcement Unit and the Dallas Police Department to share the proceeds received by the Comal County District Attorney for asset seizures and forfeitures under Chapter 59 of the Texas Code of Criminal Procedure for the period beginning upon completion of signatures to the Interlocal Agreement, and will terminate upon final distribution of all proceeds and property forfeited pursuant to the investigation.

 Jack Evans Security Enhancements (Executive Session – Pursuant to Section 551.076 of the Texas Open Meetings Act) Assistant City Attorney Pavala Armstrong
Dallas Police Department

Adjourn

Adam Medrano, Chair Public Safety Committee

A closed executive session may be held if the discussion of any of the above agenda items concerns one of the following:

- Contemplated or pending litigation, or matters where legal advice is requested of the City Attorney. Section 551.071 of the Texas Open Meetings Act.
- The purchase, exchange, lease or value of real property, if the deliberation in an open meeting would have a detrimental effect on the position of the City in negotiations with a third person. Section 551.072 of the Texas Open Meetings Act.
- 3. A contract for a prospective gift or donation to the City, if the deliberation in an open meeting would have a detrimental effect on the position of the City in negotiations with a third person. Section 551.073 of the Texas Open Meetings Act.
- Personnel matters involving the appointment, employment, evaluation, reassignment, duties, discipline or dismissal of a public officer or employee or to hear a complaint against an officer or employee. Section 551.074 of the Texas Open Meetings Act.
- 5. The deployment, or specific occasions for implementation of security personnel or devices. Section 551.076 of the Texas Open Meetings Act.
- Deliberations regarding economic development negotiations. Section 551.087 of the Texas Open Meetings Act.

NOTICE:

"Pursuant to Section 30.06, Penal Code (trespass by license holder with a concealed handgun), a person licensed under Subchapter H, Chapter 411, Government Code (handgun licensing law), may not enter this property with a concealed handgun."

"De acuerdo con la sección 30.06 del código penal (ingreso sin autorización de un titular de una licencia con una pistola oculta), una persona con licencia según el subcapítulo h, capítulo 411, código del gobierno (ley sobre licencias para portar pistolas), no puede ingresar a esta propiedad con una pistola oculta."

"Pursuant to Section 30.07, Penal Code (trespass by license holder with an openly carried handgun), a person licensed under Subchapter H, Chapter 411, Government Code (handgun licensing law), may not enter this property with a handgun that is carried openly."

"De acuerdo con la sección 30.07 del código penal (ingreso sin autorización de un titular de una licencia con una pistola a la vista), una persona con licencia según el subcapítulo h, capítulo 411, código del gobierno (ley sobre licencias para portar pistolas), no puede ingresar a esta propiedad con una pistola a la vista."

Public Safety Committee Meeting Record

The Public Safety Committee meetings are recorded. Agenda materials are available online at www.dallascityhall.com. Recordings may be reviewed/copied by contacting the Public Safety Committee Coordinator at 214-670-3316.

<u>Meeting Date:</u> Monday, February 22, 2016 <u>Convened:</u> 11	08 A.M. <u>Adjourned:</u> 12:39 P.M.
Committee Members Present: Council Member Adam Medrano, Chair Council Member B. Adam McCounty Vice Chair	Committee Members Absent:
Council Member B. Adam McGough, Vice Chair Council Member Sandy Greyson Council Member Tiffinni A. Young Council Member Jennifer S. Gates	Other Council Members Present:
Council Member Philip T. Kingston	
Staff Present: Assistant City Manager Eric D. Campbell, CMO Police Chief David O. Brown, DPD Fire Chief Louie Bright, III, DFR Director Molly Carroll, HR Deputy Chief Vernon Hale, DPD Assistant Chief Norman Seals, DFR Dr. Marshal Isaacs, UTSW Sr. Assistant City Attorney Bert Vandenberg, CAO Executive Assistant City Attorney Tammy Palomino, CAO	Director Kris Sweckard, CCS 2nd Driver David Lindsey, DFR Assistant Chief Daniel Salazar, DFR Deputy Chief George Gamez, DFR Deputy Chief Tameji Berry, DFR Assistant Director/City Marshal Ron Everett, CTS Assistant Director Cornell Perry, CIS Assistant Director Donzell Gipson, DPD Executive Assistant Chief Pughes, DPD
AGENDA:	
Call to Order	
 Approval of Minutes from the February 8, 2016 Public Sa Presenter(s): Council Member Medrano, Chair Information Only: Action Taken/Committee Recommendation(s): A motion was made to approve the February 8, 2016 minutes 	
Motion made by: Council Member Greyson Item passed unanimously: ⊠ Item failed unanimously: □	Motion Seconded by: Council Member Young Item passed on a divided vote: Item failed on a divided vote:
2. <u>DFR Fire Chief Recruitment Update</u> Presenter(s): ACM Eric D. Campbell, CMO Information Only: ⊠	
Action Taken/Committee Recommendation(s): This briefing provided the committee with an update on the D	Pallas Fire-Rescue Department's Fire Chief recruitment.
Motion made by: Item passed unanimously: Item failed unanimously:	Motion Seconded by: Item passed on a divided vote: Item failed on a divided vote:

Me	olic Safety Committee eting Record – February 22, 2016 ge 2 of 3	
3.	K2 & Drug Paraphernalia Shops Presenter(s): Deputy Chief Vernon Hale, DPD Information Only: ⊠	
	cannabinoid. Council Member Gates would like a district m using K2 from the North Texas Poison Center. She would smoke shops. Council Member Young would like staff to ordinance and would like a briefing on the findings. She wou	K2 and the public safety issues that surrounds this synthetic ap of where K2 arrests have been and the number of patients also like more information on the zoning issues related to the work with the CAO and see what is possible in terms of an Ild also like to know the area of East Dallas that is mentioned in the Council Member Young on this location. Council Member cifically with the head shops.
	Motion made by: Item passed unanimously: Item failed unanimously:	Motion Seconded by: Item passed on a divided vote: Item failed on a divided vote:
4.	Dallas Fire-Rescue Department Critical Stress Manageme Presenter(s): 2 nd Driver David Lindsey, DFR Information Only: ⊠	nt Team
	• •	he DFR Critical Stress Management Team. Council Member tment, how many employees are being reached through this
	Motion made by: Item passed unanimously: Item failed unanimously:	Motion Seconded by: Item passed on a divided vote: Item failed on a divided vote:
5.	Quality Management Program Presenter(s): Deputy Chief George Gamez, DFR	

Information Only:

Action Taken/Committee Recommendation(s):

This briefing provide the committee with an update on the Quality Management Program. Council Member Kingston would like to see the department at some point in the future benchmark the results that we get against other in-house ambulance services and against private sector.

Motion made by:	Motion Seconded by:
Item passed unanimously:	Item passed on a divided vote:
Item failed unanimously:	Item failed on a divided vote:

Public Safety Committee Meeting Record – February 22, 2016 Page 3 of 3

6.	Administrative (Fire) Reports Presenter(s): Deputy Chief Tameji Berry, DFR Information Only:	
	Action Taken/Committee Recommendation(s): This informational memo provided the committee with an unusury 19, 2016.	update on fire incidents during the period of January 8, 2016 thru
	Motion made by: Item passed unanimously: Item failed unanimously:	Motion Seconded by: Item passed on a divided vote: Item failed on a divided vote:
7.	Parking Services – Request for Competitively Sealed Presenter(s): Assistant Director Donzell Gipson, DPD Information Only: ⊠	roposals (RFCSP)
	Action Taken/Committee Recommendation(s): This briefing memo provided an update to the committee or	parking services.
	Motion made by: Item passed unanimously: Item failed unanimously:	Motion Seconded by: Item passed on a divided vote: Item failed on a divided vote:
8.	Upcoming Agenda Item(s) Presenter(s): Council Member Medrano, Chair Information Only:	
	Agenda and will be placed on a future agenda. Council M	he City of Irving was deleted from the February 24, 2016 Council lember Gates and Council Member Greyson would like to see the to full council for approval with the following action item from staff: s voting agenda.
	Motion made by: Council Member Gates Item passed unanimously: ☑ Item failed unanimously: ☐	Motion Seconded by: Council Member McGough, Vice Chair Item passed on a divided vote: Item failed on a divided vote:
	APPROVED BY:	ATTEST:
	Adam Medrano, Chair Public Safety Committee	Crystal Lee, Coordinator Public Safety Committee

Memorandum



DATE: March 25, 2016

Honorable Members of the Public Safety Committee:
Adam Medrano (Chair), B. Adam McGough (Vice Chair), Sandy Greyson, Tiffinni A. Young,
Jennifer S. Gates, Philip T. Kingston

SUBJECT: Dallas Police Department Crime Report

On Monday, March 28, 2016, you will be briefed on the Dallas Police Department Crime Report by Police Chief David O. Brown of the Dallas Police Department.

The briefing materials are attached for your review.

Please contact me if you have any questions or need additional information.

Eric D. Campbell Assistant City Manager

[Attachment]

cc: Honorable Mayor and Members of the City Council A.C. Gonzalez, City Manager Warren M.S. Ernst, City Attorney Craig D. Kinton, City Auditor Rosa A. Rios, City Secretary Daniel F. Solis, Administrative Judge Ryan S. Evans, First Assistant City Manager

Em Dampbell

Jill A. Jordan, P.E., Assistant City Manager Mark McDaniel, Assistant City Manager Joey Zapata, Assistant City Manager Jeanne Chipperfield, Chief Financial Officer Sana Syed, Public Information Officer Elsa Cantu, Assistant to the City Manager – Mayor & Council



Dallas Police Department Crime Report

Public Safety Committee March 28, 2016





Year to Date Crime Report

January 1 – February 29, 2016

PUBLIC SAFETY COMMITTEE BRIEFING JAN 1 2016 - FEB 29 2016					Crime	Crime Rate	
	ACTUAL	ACTUAL	% CHG	6 yr %	12 yr %		Previous
CRIME TYPE	YTD	LYTD	YTD	Change	Change	EOY2015	Low Year
Violent Crimes							
Murder	25	19	31.58%	-18.07%	-39.82%	0.12	1957
*Sexual Assault	118	114	3.51%	*	*	0.45	2007
Robbery	755	620	21.77%	-24.07%	-47.54%	3.55	1976
Business	140	100	40.00%	-41.79%	-51.67%	0.70	n.c.
Individual	615	520	18.27%	-19.28%	-46.66%	2.85	n.c.
Aggravated Assault	698	473	47.57%	-3.10%	-51.17%	3.37	1968
Total Violent Crime	1,596	1,226	30.18%	-11.57%	-46.41%	7.49	1968
Non-Violent Crimes							
Burglary	1,759	1,591	10.56%	-42.76%	-49.28%	8.04	1964
Business	527	533	-1.13%	-30.54%	-51.74%	2.37	n.c.
Residence	1,232	1,058	16.45%	-46.68%	-48.18%	5.67	n.c.
Theft	4,271	4,018	6.30%	-37.14%	-55.47%	19.61	1961
Auto Theft	1,188	1,252	-5.11%	-27.36%	-56.40%	5.34	1967
Total Non-Violent	7,218	6,861	5.20%	-37.24%	-54.25%	32.99	1963
Total Index Crimes	8,814	8,087	8.99%	-34.02%	-53 10%	40.47	1964

^{*}Sexual Assault reflects 2014 UCR new definition

^{**} Previous Year Low prior to 2007



Month to Date Crime Report

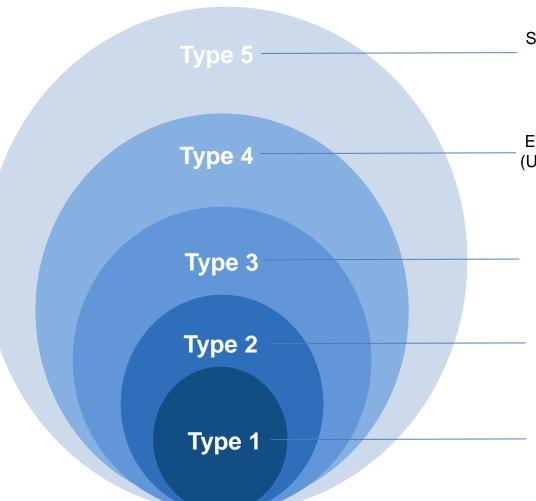
March 2016 vs. March 2015

THIS MONT	TH VS SAM	IE MONTH L'	Y(DATE OCCU	RRED)
Offense Type	THIS_MO	LASTYRMTD	DIFFERENCE	PCT.CHG.
Murder	17	5	12	>100%
Sex Assault	29	35	-6	-17.1%
Agg. Assault	247	219	28	12.8%
Non-Fam Viol	143	144	-1	-0.7%
Fam Viol	104	7 5	29	38.7%
Robbery	205	222	-17	-7.7%
Business	38	41	-3	-7.3%
Individual	167	181	-14	-7.7%
Total Violent	498	481	17	3.5%
Burglary	594	548	46	8.4%
Business	161	176	-15	-8.5%
Residential	433	372	61	16.4%
Theft	1508	1481	27	1.8%
Shop Lift	147	185	-38	-20.5%
BMV/Auto Acc	905	925	-20	-2.2%
Other Theft	456	371	85	22.9%
Auto Theft	387	421	-34	-8.1%
Total Non-Violent	2489	2450	39	1.6%
Grand Total	2987	2931	56	1.9%

^{*}Note: Report generated from preliminary data



Call Types and Priority



Telephone Service Calls*

Ex. Lost Property, Theft from Person or Service, Criminal Mischief, Want to Locate or Non-Critical Missing Person

Non-Critical Calls

Goal – 60 Minutes or Less

Ex. Disturbance (Loud Music), Theft, Burglary (Unknown when occurred), Animal Complaints, Criminal Mischief, Panhandling

General Services Calls

Goal – 30 Minutes or Less
Missing Person, Intoxicated Person,
Drug House, Burglary (recent)

Prompt Calls

Goal – 12 Minutes or Less Ex. Robbery, Fire, Criminal Assault

Emergency Calls

Goal – 8 Minutes or Less

Ex. Shooting, Cutting, Disturbance Active Shooter Foot, Kidnapping in Progress



Response Time Summary

2016 Response Time Report

Year	Report Type	Priority 1 Response Time	Priority 2 Response Time	Priority 3 Response Time	Priority 4 Response Time	Sworn Strength (Actual)	Officers Per 1,000 Population
2016	Year to Date Jan. 1- March 24	7.52	16.34	45.39	59.39	3,490	2.67
2016	Month to Date March 1- 24	7.44	14.94	34.43	49.99	3,490	2.67
2016	Daily March 24	6.72	13.43	27.33	31.29	3,490	2.67

2001 – 2015 Response Time Report

Response time Report							
Year	Priority 1 Response Time	Priority 2 Response Time	Priority 3 Response Time	Priority 4 Response Time	Sworn Strength (Actual)	Officers Per 1,000 Population	
2001	8.07	15.57	-		2,880	2.37	
2002	8.24	16.27	28.22	55.22	2,900	2.34	
2003	8.24	18.10	30.97	63.35	2,981	2.42	
2004	8.40	19.11	32.48	67.97	2,964	2.41	
2005	8.30	18.57	32.99	63.94	2,932	2.38	
2006	8.32	18.53	30.74	52.82	2,972	2.38	
2007	8.50	17.57	33.31	59.07	3,018	2.44	
2008	7.25	13.91	27.90	43.46	3,186	2.50	
2009	7.07	12.10	25.69	45.15	3,389	2.63	
2010	6.32	10.54	21.75	34.62	3,597	3.00	
2011	6.32	11.45	25.58	40.61	3,690	3.02	
2012	6.80	12.44	31.32	48.35	3,511	2.83	
2013	7.34	14.32	38.88	61.13	3,519	2.80	
2014	7.63	16.55	52.42	78.21	3,496	2.75	
2015	8.09	19.59	65.18	89.27	3,523	2.73	

Questions?

Appendix

Appendix A Homicide Trends in Dallas

Lowest Homicide Rates on Record				
Year	Homicide Rate			
1930	.077			
2014	.091			
1957	.104			
2015	.106			
2011	.109			
2013	.114			
1931	.114			
1952	.117			
1958	.121			
1951	.123			
1955	.123			

Number of Homicides 2004 - 2015			
Year	Number of Homicides		
2004	248		
2005	202		
2006	187		
2007	200		
2008	170		
2009	166		
2010	148		
2011	133		
2012	154		
2013	143		
2014	116		
2015	136		

Appendix B Major Cities Crime Statistics

2014 Total Crime Uniform Crime Report

Rank	City	Overall Crime Per 1,000 Population
1	New York	21.99
2	San Diego	23.40
3	Los Angeles	26.19
4	Chicago	40.10
5	Dallas	42.54
6	Phoenix	42.96
7	Philadelphia	44.09
8	8 Houston 56.85	
9	San Antonio	59.57
10	Detroit	68.06

Source: 2014 Uniform Crime Reports Comparison of total part 1 offenses for each year. According to the FBI, caution is advised comparing statistical data specific to each jurisdiction.

Appendix C

Major Cities Crime Statistics

Dallas has the most significant decline in crime among major Texas cities and cities across the nation.

Nationwide						
Rank	City	Total Crime % Change	Years Consecutive Reduction			
1	DALLAS	-52.84%	11			
2	LOS ANGELES	-44.58%	11			
3	DETROIT	-44.22%	7			
4	SAN DIEGO	-40.41%	6			
5	CHICAGO	-40.07%	4*			
6	PHOENIX	-38.89%	5			
7	NEW YORK	-21.13%	7			
8	PHILADELPHIA	-17.25%	2			
9	HOUSTON	-12.35%	2			
10	SAN ANTONIO	- 5.71%	3			

	Texas	
Rank	City	Total Crime % Change
1	DALLAS	-52.84%
2	PLANO	-41.50%
3	EL PASO	-31.81%
4	ARLINGTON	-29.69%
5	LAREDO	-28.39%
6	CORPUS CHRISTI	-28.18%
7	HOUSTON	-12.35%
8	FT WORTH	-12.17%
9	AUSTIN	- 9.68%
10	SAN ANTONIO	- 5.71%

Appendix D

Criminal Trespassing/Panhandling Activity

January 1, 2015 – February 29, 2016

Crir	ninal Trespass	ing Activi	ty
Council District	Councilmember	2016 YTD	2015
1	Griggs	17	116
2	Medrano	98	591
3	Thomas	12	110
4	King	35	229
5	Callahan	6	57
6	Alonzo	47	218
7	Young	48	198
8	Wilson	36	234
9	Clayton	22	121
10	McGough	22	127
11	Kleinman	29	66
12	Greyson	36	31
13	Gates	25	98
14	Kingston	82	277
	Total	515	2,473

F	Panhandling Cit	tations	
Council District	Councilmember	2016 YTD	2015
1	Griggs	10	33
2	Medrano	134	308
3	Thomas	4	36
4	King	8	73
5	Callahan	6	43
6	Alonzo	130	521
7	Young	49	275
8	Wilson	15	226
9	Clayton	66	143
10	McGough	87	184
11	Kleinman	12	57
12	Greyson	19	36
13	Gates	36	163
14	Kingston	82	198
	Total	664	2,296

Note: Criminal Trespassing Activity – Offenses where a criminal trespass warning has been issued and/or an offense has occurred.

Note: Panhandling Initiative began February 1, 2016

Appendix E

Crisis Intervention Activity

January 1, 2015 – February 29, 2016

H	Homeless Initi	atives	
Council District	Councilmember	2016 YTD	2015
1	Griggs	1	3
2	Medrano	11	222
3	Thomas	0	8
4	King	2	13
5	Callahan	12	7
6	Alonzo	3	34
7	Young	0	100
8	Wilson	6	20
9	Clayton	2	1
10	McGough	3	16
11	Kleinman	1	14
12	Greyson	0	0
13	Gates	0	1
14	Kingston	0	1
	Total	41	440

Crisis Intervention Homeless Initiative - An interdepartmental initiative between DPD, Crisis Intervention caseworkers & Streets Department personnel to remove homeless encampments and provide homeless individuals access to mental health treatment & shelter services.

3	311/ CRMS Re	quests	
Council District	Councilmember	2016 YTD	2015
1	Griggs	5	18
2	Medrano	55	144
3	Thomas	0	3
4	King	3	12
5	Callahan	1	8
6	Alonzo	6	34
7	Young	6	57
8	Wilson	0	30
9	Clayton	7	12
10	McGough	5	15
11	Kleinman	1	6
12	Greyson	0	3
13	Gates	1	11
14	Kingston	0	59
	Total	90	412

311/Customer Request Management System – Non-emergency service requests pertaining to Homeless Encampments.

Appendix F

Criminal Nuisance Abatement (S.A.F.E) Activity

January 1, 2015 – February 29, 2016

	2016		
Council District	Councilmember	Open Cases	Closed Cases
1	Griggs	1	0
2	Medrano	2	0
3	Thomas	0	0
4	King	5	0
5	Callahan	0	0
6	Alonzo	3	0
7	Young	6	0
8	Wilson	4	0
9	Clayton	1	0
10	McGough	1	0
11	Kleinman	1	0
12	Greyson	0	0
13	Gates	0	0
14	Kingston	1	0
	Total	25	0

	2015	5	
Council District	Councilmember	Open Cases	Closed Cases
1	Griggs	1	1
2	Medrano	11	9
3	Thomas	2	1
4	King	5	8
5	Callahan	1	0
6	Alonzo	8	0
7	Young	16	12
8	Wilson	2	5
9	Clayton	4	3
10	McGough	5	4
11	Kleinman	8	1
12	Greyson	4	2
13	Gates	0	4
14	Kingston	5	0
	Total	72	50

^{*}Note - Data only reflects the number of cases worked, does not reflect additional activity such as inspections, citizen contact, etc.

Appendix G

Gang Offenses

January 1, 2013 – February 29, 2016

Council District	Councilmember	2013	2014	2015	2016 YTD
1	Griggs	82	52	50	0
2	Medrano	71	52	65	2
3	Thomas	42	35	46	0
4	King	2	5	64	1
5	Callahan	47	39	99	1
6	Alonzo	28	40	64	7
7	Young	116	80	117	4
8	Wilson	64	67	64	2
9	Clayton	104	86	30	0
10	McGough	140	139	49	19
11	Kleinman	97	92	67	9
12	Greyson	201	175	4	1
13	Gates	Gates 116 117		42	0
14	Kingston	73	43	33	0
	Total	1,183	1,022	794	46

Note: Gang Offenses are defined as involving any persons (complainant or suspect) who are listed in the Texas Gang database as a known Gang member.

Appendix H

Gang Unit Activity

January 1, 2010 – February 29, 2016

Unit Activity	2010	2011	2012	2013	2014	2015	2016 YTD
Arrest Assist	N/A	170	479	209	154	86	33
City Arrest	N/A	179	514	171	80	65	11
Felony Arrest	81	114	302	258	191	192	30
Investigative Arrest	N/A	134	N/A	167	77	92	15
Search Warrant	N/A	7	N/A	23	N/A	19	4
Calls	N/A	302	1,044	1,083	579	889	84
Citations Hazard	N/A	45	85	88	39	45	11
Citations Regular	N/A	147	338	254	132	75	14
GangNet Entries	N/A	N/A	N/A	904	332	209	33
Drugs	N/A	102	102 249 126 67		67	90	37
Guns	99	86	168	168 54 25		101	13
Vehicles Seized	4	16	0	4	2	22	2
Cash Seized	\$75,000	\$59,000	\$153,000	\$58,000	\$680,000	\$604,500	\$21,00
Traffic Stops	N/A	1068	3113	1419	541	419	91
Ped Stops	N/A	754	3713	1806	1714	1385	186
Gang Cards	114	514	1929	976	579	453	86
Offenses Cleared	92	159	152	136	106	54	21
Cases Filed	101	155	83	92	83	68	21
Cases Assigned	272	199	118	211	205	164	45
Gang Offense Tracking System	2,471	1,807	1,464	882	650	430	83
Gang Unit Action Request	147	302	N/A	82	23	24	8
Warrants Filed	N/A	N/A	N/A	0	27	12	5
School Contacts	N/A	20	N/A	N/A	N/A	178	7
Statements Taken	N/A	N/A	N/A	N/A	N/A	49	11

Appendix I

City Council Annual Crime Report

District 1 and 2

		Coun	of Dallas cil District m Medrand								
VIOLENT CRIMES	YTD 2015	YTD 2014	YTD % CHANGE	6 YEAR % CHANGE	12 YEAR % CHANGE	VIOLENT CRIMES	YTD 2015	YTD 2014	YTD % CHANGE	6 YEAR % CHANGE	12 YEAR % CHANGE
MURDER	7	4	75.00%	-30.00%	-56.25%	MURDER	11	8	37.50%	-45.00%	-52.17%
*SEXUAL ASSAULT	38	40	-5.00%	*	*	*SEXUAL ASSAULT	68	68	0.00%	*	*
BUSINESS ROBBERY	71	61	16.39%	-36.04%	-26.04%	BUSINESS ROBBERY	79	49	61.22%	-30.09%	-52.12%
INDIVIDUAL ROBBERY	188	152	23.68%	-35.62%	-59.04%	INDIVIDUAL ROBBERY	342	352	-2.84%	-43.64%	-70.27%
TOTAL ROBBERY	259	213	21.60%	-35.73%	-53.33%	TOTAL ROBBERY	421	401	4.99%	-41.50%	-67.99%
AGG. ASSLT-OTHER	127	151	-15.89%	-39.91%	-69.23%	AGG. ASSLT-OTHER	213	253	-15.81%	-30.62%	-73.57%
AGG. ASSLT-FAM VIOL	73	75	-2.67%	18.03%	-38.46%	AGG. ASSLT-FAM VIOL	113	77	46.75%	29.89%	-20.98%
TOTAL AGG ASSLT	200	226	-11.50%	-27.01%	-62.48%	TOTAL AGG ASSLT	326	330	-1.21%	-17.26%	-65.65%
TOTAL VIOLENT	504	483	4.35%	-28.87%	-54.63%	TOTAL VIOLENT	826	807	2.35%	-30.29%	-64.83%
PROPERTY CRIMES						PROPERTY CRIMES					
BUSINESS BURGLARY	237	216	9.72%	-0.83%	-51.12%	BUSINESS BURGLARY	352	389	-9.51%	-8.46%	-53.46%
RESIDENCE BURGLARY	377	403	-6.45%	-51.48%	-62.99%	RESIDENCE BURGLARY	477	431	10.67%	-26.56%	-54.88%
TOTAL BURGLARY	614	619	-0.81%	-39.47%	-59.14%	TOTAL BURGLARY	829	820	1.10%	-19.81%	-54.28%
SHOPLIFT	118	131	-9.92%	-70.79%	-80.07%	SHOPLIFT	191	255	-25.10%	-58.13%	-78.64%
BMV & AUTO ACC	908	863	5.21%	-35.62%	-44.65%	BMV & AUTO ACC	1,535	1,581	-2.91%	-36.48%	-61.48%
OTHER THEFT	416	470	-11.49%	-31.26%	-65.17%	OTHER THEFT	909	1,024	-11.23%	-19.19%	-55.18%
TOTAL THEFT	1,442	1,464	-1.50%	-40.37%	-57.93%	TOTAL THEFT	2,635	2,860	-7.87%	-33.98%	-61.79%
AUTO THEFT	394	392	0.51%	-31.49%	-73.42%	AUTO THEFT	774	673	15.01%	-29.21%	-61.56%
TOTAL PROPERTY	2,450	2,475	-1.01%	-38.87%	-61.80%	TOTAL PROPERTY	4,238	4,353	-2.64%	-30.72%	-60.47%
TOTAL PART 1 CRIMES	2,954	2,958	-0.14%	-37.35%	-60.73%	TOTAL PART 1 CRIMES	5,064	5,160	-1.86%	-30.65%	-61.26%

Appendix J City Council Annual Crime Report

District 3 and 4

	Counc	of Dallas il Distric Thomas	t 3			Counci	of Dallas I District 4 King Arnold				
VIOLENT CRIMES	YTD 2015	YTD 2014	YTD % CHANGE	6 YEAR % CHANGE	12 YEAR % CHANGE	VIOLENT CRIMES	YTD 2015	YTD 2014	YTD % CHANGE	6 YEAR % CHANGE	12 YEAR % CHANGE
MURDER	10	5	100.00%	-9.09%	25.00%	MURDER	12	12	0.00%	-48.00%	-56.67%
*SEXUAL ASSAULT	47	47	0.00%	*	*	*SEXUAL ASSAULT	61	74	-17.57%	*	*
BUSINESS ROBBERY	48	46	4.35%	-40.74%	-41.46%	BUSINESS ROBBERY	80	71	12.68%	6.67%	-23.81%
INDIVIDUAL ROBBERY	176	147	19.73%	-31.52%	-28.46%	INDIVIDUAL ROBBERY	339	320	5.94%	-5.83%	-29.08%
TOTAL ROBBERY	224	193	16.06%	-33.73%	-31.71%	TOTAL ROBBERY	419	391	7.16%	-3.68%	-28.13%
AGG. ASSLT-OTHER	151	150	0.67%	-6.79%	-49.83%	AGG. ASSLT-OTHER	303	301	0.66%	-14.85%	-54.76%
AGG. ASSLT-FAM VIOL	117	68	72.06%	40.96%	13.59%	AGG. ASSLT-FAM VIOL	195	164	18.90%	18.18%	-20.08%
TOTAL AGG ASSLT	268	218	22.94%	9.39%	-33.66%	TOTAL AGG ASSLT	498	465	7.10%	-4.41%	-45.52%
TOTAL VIOLENT	549	463	18.57%	-10.53%	-27.75%	TOTAL VIOLENT	990	942	5.10%	-2.91%	-37.19%
PROPERTY CRIMES						PROPERTY CRIMES					
BUSINESS BURGLARY	201	223	-9.87%	-23.46%	-43.79%	BUSINESS BURGLARY	202	289	-30.10%	-40.80%	-65.78%
RESIDENCE BURGLARY	503	608	-17.27%	-59.84%	-48.83%	RESIDENCE BURGLARY	658	785	-16.18%	-49.27%	-55.76%
TOTAL BURGLARY	704	831	-15.28%	-53.60%	-47.50%	TOTAL BURGLARY	860	1,074	-19.93%	-47.48%	-58.64%
SHOPLIFT	63	65	-3.08%	-69.90%	-84.58%	SHOPLIFT	196	207	-5.31%	-26.97%	-63.62%
BMV & AUTO ACC	973	902	7.87%	-16.85%	-30.51%	BMV & AUTO ACC	826	720	14.72%	-12.84%	-35.16%
OTHER THEFT	399	435	-8.28%	-27.77%	-51.87%	OTHER THEFT	589	595	-1.01%	-31.70%	-56.27%
TOTAL THEFT	1,435	1,402	2.35%	-25.64%	-45.53%	TOTAL THEFT	1,611	1,522	5.85%	-22.46%	-48.97%
AUTO THEFT	560	576	-2.78%	-35.07%	-52.54%	AUTO THEFT	509	515	-1.17%	-22.81%	-58.29%
TOTAL PROPERTY	2,699	2,809	-3.92%	-37.31%	-47.64%	TOTAL PROPERTY	2,980	3,111	-4.21%	-31.92%	-53.86%
TOTAL PART 1 CRIMES	3,248	3,272	-0.73%	-33.97%	-45.08%	TOTAL PART 1 CRIMES	3,970	4,053	-2.05%	-26.40%	-50.57%

Appendix K

City Council Annual Crime Report

District 5 and 6

	City of	District (5			Counc	of Dallas il District 6 a R. Alonzo				
Rick Callahan							IVIOTIICE	I IV. AIOHZO			
VIOLENT CRIMES	YTD 2015	YTD 2014	YTD % CHANGE	6 YEAR % CHANGE	12 YEAR % CHANGE	VIOLENT CRIMES	YTD 2015	YTD 2014	YTD % CHANGE	6 YEAR % CHANGE	12 YEAR % CHANGE
MURDER	7	12	-41.67%	-56.25%	-36.36%	MURDER	14	14	0.00%	75.00%	-54.84%
*SEXUAL ASSAULT	36	53	-32.08%	*	*	*SEXUAL ASSAULT	59	59	0.00%	*	*
BUSINESS ROBBERY	64	51	25.49%	-29.67%	-30.43%	BUSINESS ROBBERY	71	70	1.43%	-41.80%	-51.37%
INDIVIDUAL ROBBERY	226	180	25.56%	-23.05%	-36.06%	INDIVIDUAL ROBBERY	293	301	-2.66%	-32.72%	-54.63%
TOTAL ROBBERY	290	231	25.54%	-24.61%	-34.90%	TOTAL ROBBERY	364	371	-1.89%	-34.70%	-54.03%
AGG. ASSLT-OTHER	184	135	36.30%	17.31%	-51.84%	AGG. ASSLT-OTHER	210	217	-3.23%	-34.78%	-71.31%
AGG. ASSLT-FAM VIOL	83	85	-2.35%	-7.87%	-26.79%	AGG. ASSLT-FAM VIOL	107	76	40.79%	52.86%	-40.22%
TOTAL AGG ASSLT	267	220	21.36%	8.16%	-46.14%	TOTAL AGG ASSLT	317	293	8.19%	-19.13%	-65.20%
TOTAL VIOLENT	600	516	16.28%	-10.78%	-38.62%	TOTAL VIOLENT	754	737	2.31%	-24.28%	-57.44%
PROPERTY CRIMES						PROPERTY CRIMES					
BUSINESS BURGLARY	215	275	-21.82%	-14.40%	-39.73%	BUSINESS BURGLARY	441	438	0.68%	-36.97%	-62.70%
RESIDENCE BURGLARY	515	611	-15.71%	-54.07%	-51.72%	RESIDENCE BURGLARY	470	453	3.75%	-35.83%	-36.35%
TOTAL BURGLARY	730	886	-17.61%	-46.72%	-48.68%	TOTAL BURGLARY	911	891	2.24%	-36.39%	-52.61%
SHOPLIFT	72	121	-40.50%	-84.71%	-82.71%	SHOPLIFT	253	353	-28.33%	-70.29%	-45.02%
BMV & AUTO ACC	671	783	-14.30%	-38.60%	-39.11%	BMV & AUTO ACC	1,819	1,750	3.94%	-33.63%	-44.03%
OTHER THEFT	407	437	-6.86%	-30.05%	-54.53%	OTHER THEFT	697	889	-21.60%	-30.39%	-61.20%
TOTAL THEFT	1,150	1,341	-14.24%	-46.60%	-52.53%	TOTAL THEFT	2,769	2,992	-7.45%	-39.71%	-49.78%
AUTO THEFT	399	477	-16.35%	-25.60%	-54.54%	AUTO THEFT	1,053	1,028	2.43%	-35.07%	-52.27%
TOTAL PROPERTY	2,279	2,704	-15.72%	-43.87%	-51.74%	TOTAL PROPERTY	4,733	4,911	-3.62%	-38.10%	-50.92%
TOTAL PART 1 CRIMES	2,879	3,220	-10.59%	-39.17%	-49.49%	TOTAL PART 1 CRIMES	5,487	5,648	-2.85%	-36.50%	-51.93%

Appendix L

City Council Annual Crime Report

District 7 and 8

	Coun	of Dallas cil Distric ni A. Your	t 7		City of Dallas Council District 8 Erik Wilson							
VIOLENT CRIMES	YTD 2015	YTD 2014	YTD % CHANGE	6 YEAR % CHANGE	12 YEAR % CHANGE	VIOLENT CRIMES	YTD 2015	YTD 2014	YTD % CHANGE	6 YEAR % CHANGE	12 YEAR % CHANGE	
MURDER	19	21	-9.52%	-29.63%	-55.81%	MURDER	22	14	57.14%	29.41%	57.14%	
*SEXUAL ASSAULT	86	81	6.17%	*	*	*SEXUAL ASSAULT	100	73	36.99%	*	*	
BUSINESS ROBBERY	75	80	-6.25%	-27.88%	-33.63%	BUSINESS ROBBERY	48	55	-12.73%	-36.84%	-41.46%	
INDIVIDUAL ROBBERY	446	461	-3.25%	-8.42%	-47.96%	INDIVIDUAL ROBBERY	318	291	9.28%	1.60%	-5.09%	
TOTAL ROBBERY	521	541	-3.70%	-11.84%	-46.29%	TOTAL ROBBERY	366	346	5.78%	-5.93%	-12.26%	
AGG. ASSLT-OTHER	437	427	2.34%	8.40%	-57.09%	AGG. ASSLT-OTHER	317	290	9.31%	-5.93%	-32.70%	
AGG. ASSLT-FAM VIOL	268	204	31.37%	23.96%	1.13%	AGG. ASSLT-FAM VIOL	196	199	-1.51%	31.54%	13.29%	
TOTAL AGG ASSLT	705	631	11.73%	13.83%	-45.07%	TOTAL AGG ASSLT	513	489	4.91%	5.56%	-20.34%	
TOTAL VIOLENT	1,331	1,274	4.47%	3.46%	-43.06%	TOTAL VIOLENT	1,001	922	8.57%	7.91%	-10.47%	
PROPERTY CRIMES						PROPERTY CRIMES						
BUSINESS BURGLARY	304	342	-11.11%	-31.32%	-53.27%	BUSINESS BURGLARY	230	276	-16.67%	-38.44%	-41.43%	
RESIDENCE BURGLARY	963	889	8.32%	-37.58%	-39.76%	RESIDENCE BURGLARY	1,051	1,122	-6.33%	-43.85%	-14.15%	
TOTAL BURGLARY	1,267	1,231	2.92%	-36.18%	-43.69%	TOTAL BURGLARY	1,281	1,398	-8.37%	-42.95%	-20.76%	
SHOPLIFT	157	237	-33.76%	-81.53%	-88.21%	SHOPLIFT	243	315	-22.86%	-62.80%	-65.19%	
BMV & AUTO ACC	1,077	1,032	4.36%	-27.05%	-44.13%	BMV & AUTO ACC	1,070	1,098	-2.55%	-23.45%	-17.68%	
OTHER THEFT	673	777	-13.38%	-32.13%	-59.86%	OTHER THEFT	665	703	-5.41%	-23.35%	-45.11%	
TOTAL THEFT	1,907	2,046	-6.79%	-42.65%	-61.46%	TOTAL THEFT	1,978	2,116	-6.52%	-32.22%	-38.41%	
AUTO THEFT	620	728	-14.84%	-28.27%	-59.14%	AUTO THEFT	682	814	-16.22%	-12.10%	-40.40%	
TOTAL PROPERTY	3,794	4,005	-5.27%	-38.56%	-56.46%	TOTAL PROPERTY	3,941	4,328	-8.94%	-33.64%	-34.03%	
TOTAL PART 1 CRIMES	5,125	5,279	-2.92%	-31.26%	-53.61%	TOTAL PART 1 CRIMES	4,942	5,250	-5.87%	-27.99%	-30.30%	

Appendix M

City Council Annual Crime Report

District 9 and 10

	City	of Dallas			City of Dallas							
	Counci	I District 9	9		Council District 10							
	B. Adam McGough											
VIOLENT CRIMES	YTD 2015	YTD 2014	YTD % CHANGE	6 YEAR % CHANGE	12 YEAR % CHANGE	VIOLENT CRIMES	YTD 2015	YTD 2014	YTD % CHANGE	6 YEAR % CHANGE	12 YEAR % CHANGE	
MURDER	4	4	0.00%	-42.86%	-33.33%	MURDER	15	11	36.36%	50.00%	66.67%	
*SEXUAL ASSAULT	35	33	6.06%	*	*	*SEXUAL ASSAULT	55	50	10.00%	*	*	
BUSINESS ROBBERY	36	28	28.57%	-59.09%	-59.55%	BUSINESS ROBBERY	46	56	-17.86%	-33.33%	-57.80%	
INDIVIDUAL ROBBERY	186	152	22.37%	-16.96%	-43.29%	INDIVIDUAL ROBBERY	293	327	-10.40%	-15.41%	-40.97%	
TOTAL ROBBERY	222	180	23.33%	-28.85%	-46.76%	TOTAL ROBBERY	339	383	-11.49%	-18.40%	-44.02%	
AGG. ASSLT-OTHER	86	78	10.26%	-18.10%	-58.25%	AGG. ASSLT-OTHER	134	161	-16.77%	-8.22%	-61.60%	
AGG. ASSLT-FAM VIOL	79	75	5.33%	31.15%	3.90%	AGG. ASSLT-FAM VIOL	111	112	-0.89%	15.63%	-29.75%	
TOTAL AGG ASSLT	165	153	7.84%	0.00%	-41.34%	TOTAL AGG ASSLT	245	273	-10.26%	1.24%	-51.68%	
TOTAL VIOLENT	426	370	15.14%	-13.94%	-41.30%	TOTAL VIOLENT	654	717	-8.79%	-4.92%	-43.85%	
PROPERTY CRIMES						PROPERTY CRIMES						
BUSINESS BURGLARY	150	200	-25.00%	-42.26%	-42.26%	BUSINESS BURGLARY	155	149	4.03%	-47.30%	-53.57%	
RESIDENCE BURGLARY	514	551	-6.72%	-46.23%	-54.83%	RESIDENCE BURGLARY	694	656	5.79%	-49.56%	-55.68%	
TOTAL BURGLARY	664	751	-11.58%	-45.37%	-52.46%	TOTAL BURGLARY	849	805	5.47%	-49.16%	-55.31%	
SHOPLIFT	139	121	14.88%	-70.95%	-73.83%	SHOPLIFT	312	420	-25.71%	-45.30%	-5.71%	
BMV & AUTO ACC	835	935	-10.70%	-35.84%	-52.90%	BMV & AUTO ACC	805	806	-0.12%	-41.51%	-59.01%	
OTHER THEFT	355	439	-19.13%	-38.04%	-65.35%	OTHER THEFT	437	517	-15.47%	-35.58%	-63.53%	
TOTAL THEFT	1,329	1,495	-11.10%	-43.53%	-60.11%	TOTAL THEFT	1,554	1,743	-10.84%	-40.77%	-55.55%	
AUTO THEFT	469	374	25.40%	-5.42%	-43.18%	AUTO THEFT	445	388	14.69%	-20.77%	-60.87%	
TOTAL PROPERTY	2,462	2,620	-6.03%	-39.44%	-55.67%	TOTAL PROPERTY	2,848	2,936	-3.00%	-41.32%	-56.41%	
TOTAL PART 1 CRIMES	2,888	2,990	-3.41%	-36.65%	-54.00%	TOTAL PART 1 CRIMES	3,502	3,653	-4.13%	-36.81%	-54.51%	

Appendix N

City Council Annual Crime Report

District 11 and 12

	City of Dallas Council District 12 Sandy Greyson											
VIOLENT CRIMES	YTD 2015	YTD 2014	YTD % CHANGE	6 YEAR % CHANGE	12 YEAR % CHANGE	VIOLENT CRIMES	YTD 2015	YTD 2014	YTD % CHANGE	6 YEAR % CHANGE	12 YEAR % CHANGE	
MURDER	2	6	-66.67%	-66.67%	-66.67%	MURDER	2	1	100.00%	-33.33%	-50.00%	
*SEXUAL ASSAULT	42	25	68.00%	*	*	*SEXUAL ASSAULT	19	25	-24.00%	*	*	
BUSINESS ROBBERY	29	47	-38.30%	-53.23%	-50.85%	BUSINESS ROBBERY	25	12	>100%	-30.56%	-7.41%	
INDIVIDUAL ROBBERY	119	124	-4.03%	-28.74%	-54.23%	INDIVIDUAL ROBBERY	82	53	54.72%	10.81%	9.33%	
TOTAL ROBBERY	148	171	-13.45%	-35.37%	-53.61%	TOTAL ROBBERY	107	65	64.62%	-2.73%	4.90%	
AGG. ASSLT-OTHER	76	58	31.03%	-9.52%	-63.29%	AGG. ASSLT-OTHER	35	54	-35.19%	-37.50%	-67.29%	
AGG. ASSLT-FAM VIOL	39	41	-4.88%	-9.30%	-29.09%	AGG. ASSLT-FAM VIOL	30	34	-11.76%	-6.25%	-42.31%	
TOTAL AGG ASSLT	115	99	16.16%	-9.45%	-56.11%	TOTAL AGG ASSLT	65	88	-26.14%	-26.14%	-59.12%	
TOTAL VIOLENT	307	301	1.99%	-20.92%	-49.59%	TOTAL VIOLENT	193	179	7.82%	-13.39%	-32.87%	
PROPERTY CRIMES						PROPERTY CRIMES						
BUSINESS BURGLARY	173	153	13.07%	-44.55%	-41.75%	BUSINESS BURGLARY	87	101	-13.86%	-49.71%	-24.35%	
RESIDENCE BURGLARY	399	452	-11.73%	-50.19%	-46.75%	RESIDENCE BURGLARY	404	316	27.85%	-46.71%	-20.74%	
TOTAL BURGLARY	572	605	-5.45%	-48.61%	-45.33%	TOTAL BURGLARY	491	417	17.75%	-47.27%	-21.41%	
SHOPLIFT	356	417	-14.63%	-41.94%	-64.36%	SHOPLIFT	105	102	2.94%	-64.43%	-64.31%	
BMV & AUTO ACC	1,099	997	10.23%	-42.47%	-56.95%	BMV & AUTO ACC	485	467	3.85%	-53.36%	-65.65%	
OTHER THEFT	405	443	-8.58%	-25.50%	-61.13%	OTHER THEFT	232	220	5.45%	-46.54%	-64.25%	
TOTAL THEFT	1,860	1,857	0.16%	-39.32%	-59.52%	TOTAL THEFT	822	789	4.18%	-53.55%	-65.10%	
AUTO THEFT	367	290	26.55%	-46.70%	-61.75%	AUTO THEFT	263	207	27.05%	-14.97%	-52.74%	
TOTAL PROPERTY	2,799	2,752	1.71%	-42.47%	-57.59%	TOTAL PROPERTY	1,576	1,413	11.54%	-47.60%	-55.43%	
TOTAL PART 1 CRIMES	3,106	3,053	1.74%	-40.87%	-56.91%	TOTAL PART 1 CRIMES	1,769	1,592	11.12%	-45.24%	-53.74%	

Appendix O

City Council Annual Crime Report

District 13 and 14

	City	of Dalla	ıs		City of Dallas							
	Counc	il Distric	t 13		Council District 14							
	Jennifer S	Staubach	Gates		Philip T. Kingston							
VIOLENT CRIMES	YTD 2015	YTD 2014	YTD % CHANGE	6 YEAR % CHANGE	12 YEAR % CHANGE	VIOLENT CRIMES	YTD 2015	YTD 2014	YTD % CHANGE	6 YEAR % CHANGE	12 YEAR % CHANGE	
MURDER	2	3	-33.33%	n.c.	-84.62%	MURDER	3	6	-50.00%	-25.00%	-72.73%	
*SEXUAL ASSAULT	22	26	-15.38%	*	*	*SEXUAL ASSAULT	51	28	82.14%	*	*	
BUSINESS ROBBERY	43	26	65.38%	-20.37%	-61.95%	BUSINESS ROBBERY	65	46	41.30%	-27.78%	-51.13%	
INDIVIDUAL ROBBERY	193	168	14.88%	-17.52%	-56.92%	INDIVIDUAL ROBBERY	192	152	26.32%	-26.25%	-54.63%	
TOTAL ROBBERY	236	194	21.65%	-18.06%	-57.93%	TOTAL ROBBERY	257	198	29.80%	-26.65%	-53.79%	
AGG. ASSLT-OTHER	81	101	-19.80%	-11.83%	-70.50%	AGG. ASSLT-OTHER	92	84	9.52%	-16.51%	-70.83%	
AGG. ASSLT-FAM VIOL	55	59	-6.78%	37.50%	-36.05%	AGG. ASSLT-FAM VIOL	31	29	6.90%	24.00%	-27.91%	
TOTAL AGG ASSLT	136	160	-15.00%	3.01%	-62.36%	TOTAL AGG ASSLT	123	113	8.85%	-8.96%	-65.63%	
TOTAL VIOLENT	396	383	3.39%	-9.91%	-58.55%	TOTAL VIOLENT	434	345	25.80%	-14.57%	-54.55%	
PROPERTY CRIMES						PROPERTY CRIMES						
BUSINESS BURGLARY	165	135	22.22%	-43.21%	-52.62%	BUSINESS BURGLARY	344	326	5.52%	-4.42%	-43.37%	
RESIDENCE BURGLARY	414	453	-8.61%	-52.33%	-54.21%	RESIDENCE BURGLARY	376	452	-16.81%	-43.96%	-62.44%	
TOTAL BURGLARY	579	588	-1.53%	-50.09%	-53.77%	TOTAL BURGLARY	720	778	-7.46%	-30.11%	-55.21%	
SHOPLIFT	606	703	-13.80%	-26.11%	-43.04%	SHOPLIFT	239	253	-5.53%	-75.98%	-76.45%	
BMV & AUTO ACC	1,188	898	32.29%	-29.98%	-51.41%	BMV & AUTO ACC	1,903	1,903	0.00%	-31.26%	-54.44%	
OTHER THEFT	458	529	-13.42%	-26.86%	-69.11%	OTHER THEFT	1,010	1,087	-7.08%	-11.71%	-51.81%	
TOTAL THEFT	2,252	2,130	5.73%	-28.34%	-54.90%	TOTAL THEFT	3,152	3,243	-2.81%	-35.72%	-56.74%	
AUTO THEFT	290	306	-5.23%	-54.52%	-70.45%	AUTO THEFT	550	527	4.36%	-23.72%	-54.39%	
TOTAL PROPERTY	3,121	3,024	3.21%	-36.82%	-56.81%	TOTAL PROPERTY	4,422	4,548	-2.77%	-33.56%	-56.22%	
TOTAL PART 1 CRIMES	3,517	3,407	3.23%	-34.61%	-57.02%	TOTAL PART 1 CRIMES	4,856	4,893	-0.76%	-32.21%	-56.08%	

Memorandum



DATE: March 25, 2016

Honorable Members of the Public Safety Committee:
Adam Medrano (Chair), B. Adam McGough (Vice Chair), Sandy Greyson, Tiffinni A. Young,
Jennifer S. Gates, Philip T. Kingston

SUBJECT: Community Policing 2.0 (CP 2.0)

On Monday, March 28, 2016, you will be briefed on the Community Policing 2.0 by Assistant Chief Santos Cadena of the Dallas Police Department.

The briefing materials are attached for your review.

Please contact me if you have any questions or need additional information.

Eric D. Campbell

Assistant City Manager

[Attachment]

cc: Honorable Mayor and Members of the City Council A.C. Gonzalez, City Manager Warren M.S. Ernst, City Attorney Craig D. Kinton, City Auditor Rosa A. Rios, City Secretary Daniel F. Solis, Administrative Judge Ryan S. Evans, First Assistant City Manager

Ein D'Lampbell

Jill A. Jordan, P.E., Assistant City Manager Mark McDaniel, Assistant City Manager Joey Zapata, Assistant City Manager Jeanne Chipperfield, Chief Financial Officer Sana Syed, Public Information Officer Elsa Cantu, Assistant to the City Manager – Mayor & Council



Community Policing 2.0 (CP 2.0)

Public Safety Committee March 28, 2016



Outline

- Historical background
- Overview
- Goals of Community Policing 2.0
- Officer Training
- Response Time

What is Community Policing 2.0?

- Implemented Fall 2011 and each year thereafter through 2013.
- DPD's efforts to keep <u>all</u> officers connected to the community through front line fundamental police work in the Patrol Bureau.
- Patrol Bureau receives additional officers and sergeants from non-patrol bureau positions within the department to assist with call answering.
- CP 2.0 officers work for two consecutive weeks at one of the seven Patrol Bureau divisions which they select during the CP 2.0 bid process.
- Recent revision allows up to five officers to work the Communications Division at the Phone Expeditor's desk addressing Priority 3 and 4 calls.

Community Policing 2.0 Goals

- To assist and improve all seven Patrol Bureau divisions' response times to Priority 1, 2, 3, and 4 calls.
- With 911 call loads managed more effectively (calls not pending to be dispatched), current patrol officers have more time for proactive/self-initiated enforcement work.
- Proactive enforcement activities focused on high crime areas (typically TAAGs) is the most effective manner to reduce violent and property crime.

Who Participates in CP 2.0?

All non-patrol bureau officers at the rank of sergeant and below.

Current CP 2.0 bid exemptions:

- Light Duty Personnel
- Restricted Duty Personnel
- Narcotics Division
- Vice Unit (Limited)
- Love Field Unit
- Metro Unit
- Gang Unit
- Traffic Unit Temporarily Exempt

When does CP 2.0 Occur?

- The first half of 2016, the two week CP 2.0 rotations were scheduled to start February 8th, February 22nd, March 7th, March 21st, April 4th, April 18th, and May 2nd.
- CP 2.0 officers are scheduled to work 4:00 p.m. 12:00 a.m.
- 3rd Watch hours are typically highest for 9-1-1 call load and violent crime.
- The second half of 2016, May 16th August 28th are under consideration for rotation start dates.

Officer Training for CP 2.0

Patrol Duty Refresher Training 8 hours at the DPD Academy

- Message from the Chief
- Body Worn Camera & L3 Vehicle Dash Camera Refresher
- Patrol Procedures Field Based Reporting (FBR)
- MDC, Report Writing, Arrest Procedures, Jail Procedures
- Reality Based Training Rapid Rescue
- Family Violence Update PowerPoint
- Reality Based Training De-escalation
- Blue Team (Use of Force Reporting) PowerPoint

CP 2.0 Response Time Comparison

February, 1 through 29

				RESPONSE TIMES			
PRIORITY	THIS MN	GOAL	OVER/UNDER		THIS YTD	GOAL	OVER/UNDER
Emergency	7.35	8.00	-0.65		7.55	8.00	-0.45
Prompt	16.52	12.00	4.52		16.94	12.00	4.94
TOTAL	15.66				16.02		
Service	46.88				50.09		
Non-Critical	60.65						

March, 1 through 24

				RESPONSE TIMES			
PRIORITY	THIS MN	GOAL	OVER/UNDER		THIS YTD	GOAL	OVER/UNDER
Emergency	7.44	8.00	-0.56		7.52	8.00	-0.48
Prompt	14.94	12.00	2.94		16.34	12.00	4.34
TOTAL	14.26				15.49		
Service	34.43				45.39		
Non-Critical	49.99						

Officers' Activity

- Officers assigned to CP 2.0 perform a number of functions during their assigned periods:
 - 911 call response in the field
 - Station security (allowing patrol officers to resume regular patrol duties)
 - Paddy wagon (prisoner transport) duties
 - Communications Division Phone Service Expeditor working on Priority 3 and 4 calls
 - Communications Division Service Desk
- CP 2.0 officers responded to 5,128 calls for police service and made 95 felony arrests through March 18, 2016.

Summary

- Recent analysis showed 54% of violent crime occurred during 3rd watch hours.
- Violent crimes such as shootings, cuttings, family violence assaults, and robberies of businesses and individuals require more officers and time to address than other types of 911 calls.
- Manpower need is compounded by spikes in 911 call loads during 3rd watch hours.
- CP 2.0 officers have provided a much needed boost to Patrol Bureau manpower during critical 3rd watch hours.
- Going forward, the need to incorporate CP 2.0 officers into patrol duties will remain in order to continue DPD's effort to connect to the community, reduce 911 call response times, and reduce crime.

Questions?

Memorandum



DATE: March 25, 2016

Honorable Members of the Public Safety Committee:
Adam Medrano (Chair), B. Adam McGough (Vice Chair), Sandy Greyson, Tiffinni A. Young,
Jennifer S. Gates, Philip T. Kingston

SUBJECT: Communications Operations Center (Handling Calls for Service)

On Monday, March 28, 2016, you will be briefed on the Communications Operations Center by Major Elaine Page of the Dallas Police Department.

The briefing materials are attached for your review.

Please contact me if you have any questions or need additional information.

Eric D. Campbell

Assistant City Manager

[Attachment]

cc: Honorable Mayor and Members of the City Council A.C. Gonzalez, City Manager Warren M.S. Ernst, City Attorney Craig D. Kinton, City Auditor Rosa A. Rios, City Secretary Daniel F. Solis, Administrative Judge Ryan S. Evans, First Assistant City Manager

Qui Dampbell

Jill A. Jordan, P.E., Assistant City Manager Mark McDaniel, Assistant City Manager Joey Zapata, Assistant City Manager Jeanne Chipperfield, Chief Financial Officer Sana Syed, Public Information Officer Elsa Cantu, Assistant to the City Manager – Mayor & Council



Communications Operations Center (Handling Calls for Service)

Public Safety Committee March 28, 2016



Overview


- Police Communications Services Section
- 911 Call for Service Process
- Response Time Facts
- Quality Customer Service
- Summary



Police Communications Services Section

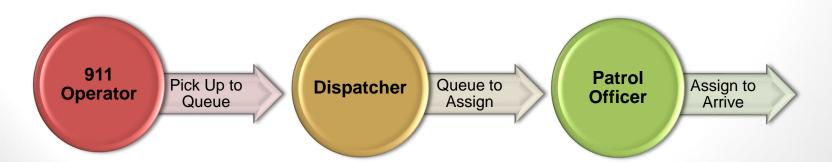
- Consist of 911 Operators, Police Dispatchers and Police Report Representatives
- Act as liaisons between citizens calling for Police/Fire services and patrol officers
- Prioritize 911 calls based on information provided by caller and create calls for service
- Dispatch patrol officers to calls for service
- Provide officers with updated call information and additional resources

Perception

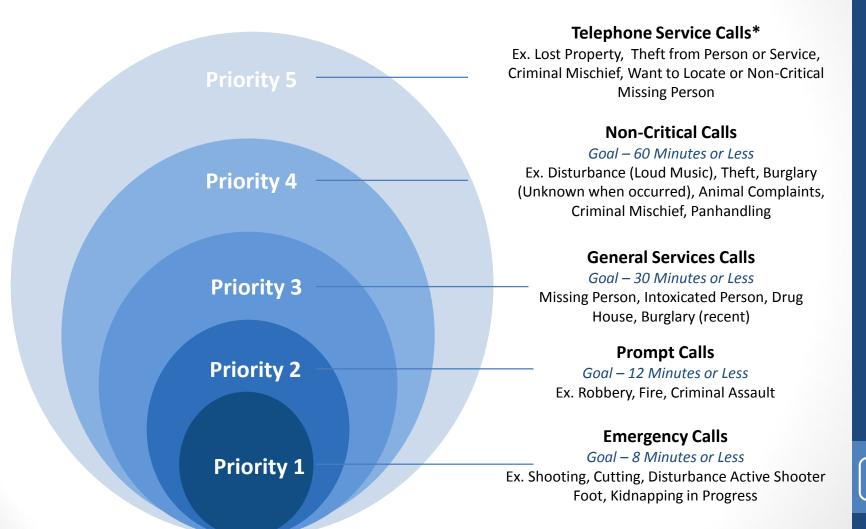


The Process


- The process of a 911 call for service is a concerted effort by the:
 - 911 Operator
 - Police Dispatcher
 - Responding Patrol Officer
- Calls are prioritized based on information provided at the time of the call



Call Priority System




911 Operator



- Receives and triages calls to determine call priority
- Creates call sheet and inputs information into Computer Aided Dispatch System
- Calls electronically routed to dispatch queue
- 911 Operator Constraints:
 - Time spent gathering information
 - Caller unintelligible
 - Location unknown
 - Type of Call priority 1 calls are 2 part
 - 2015 2,108,951 911 calls answered

Police Dispatcher



- Call sheet populated into dispatch queue
- Dispatch time starts
- Dispatcher locates and assigns available patrol officer(s)
- Dispatcher Constraints:
 - Officer(s) availability
 - Number of officers needed based on type of call (mental health calls, major incidents)
 - 2015 606,541 calls dispatched

Patrol Officer



- Acknowledges and responds to call(s)
- Travel time starts
- Travel Time Constraints:
 - Traffic/Road Conditions/Time of day
 - Weather
 - Officer flagged down
 - Officer diverted to higher priority call

Response Time Facts

- Providing estimated time of arrival (ETA) is a challenge due to the consequences faced should the ETA not be met
- No national standard for police response times, each agency is unique based on geography, demographics and strategic goals of the department
- DPD's Response Time Goals were established in 2007
- DPD's emphasis on crime reduction and quality customer service has an unintended effect on response times to 911 calls

Customer Service

- While response times are important, quality of service typically leaves a lasting, positive impression
- Officers are not rushing into critical incident calls (mental health) - waiting on cover and utilizing training to handle such calls
- Officers are spending more time on calls to provide a better customer service experience
- The National Institute of Justice (NIJ) notes investigations, problem solving and careful forensic evidence collection contribute more to arresting suspects than initial response times

Customer Service

- Results in more 911 calls for service (number of 911 calls versus number of offenses)
- Results in fewer calls answered per officer and longer wait times for officer response to 911 calls



Summary

- Quality or quantity?
- Slowing down instead of rushing into critical incident scenarios promotes greater officer and citizen safety
- Critical incident calls require more manpower, which in turn ties up more officers to handle each call
- Officers are called upon to answer more non-police calls than in the past 24/7
- Response times can be improved with the addition of police resources available to respond to calls

Questions?

Memorandum



DATE: March 25, 2016

Honorable Members of the Public Safety Committee:
Adam Medrano (Chair), B. Adam McGough (Vice Chair), Sandy Greyson, Tiffinni A. Young, Jennifer S. Gates, Philip T. Kingston

SUBJECT: Administrative (Police) Reports

On Monday, March 28, 2016, you will be updated on police involved shooting investigations in the Internal Affairs Division by Deputy Chief Gilberto Garza of the Dallas Police Department. Currently there are no new investigations pending.

Below are completed investigations in which the Internal Affairs Division revealed that the officer(s) were justified in their use of deadly force.

		Presented to PSC
A.	Control #2014-044	March 24, 2014
B.	Control #2014-045	March 24, 2014
C.	Control #2014-107	April 28, 2014
D.	Control #2014-138	<u>May 27, 2014</u>
E.	Control #2014-209	August 25, 2014
F.	Control #2014-229	August 25, 2014
G.	Control #2014-230	August 25, 2014
Н.	Control #2014-255	September 22, 2014
I.	Control #2014-281	September 22, 2014
J.	Control #2014-282	September 22, 2014
K.	Control #2014-283	September 22, 2014
L.	Control #2014-284	September 22, 2014

Please contact me if you have any questions or need additional information.

Eric D. Campbell Assistant City Manager

cc: Honorable Mayor and Members of the City Council
A.C. Gonzalez, City Manager
Warren M.S. Ernst, City Attorney
Craig D. Kinton, City Auditor
Rosa A. Rios, City Secretary
Daniel F. Solis, Administrative Judge
Ryan S. Evans, First Assistant City Manager

Lier Campbell.

Jill A. Jordan, P.E., Assistant City Manager Mark McDaniel, Assistant City Manager Joey Zapata, Assistant City Manager Jeanne Chipperfield, Chief Financial Officer Sana Syed, Public Information Officer Elsa Cantu, Assistant to the City Manager – Mayor & Council

Memorandum



DATE:

March 25, 2016

TO:

Honorable Members of the Public Safety Committee: Adam Medrano (Chair), B. Adam McGough (Vice Chair), Sandy Greyson, Tiffinni A. Young, Jennifer S. Gates, Philip T. Kingston

SUBJECT:

Upcoming *Draft* Agenda Item A: Authorize an Interlocal Agreement with the Comal County District Attorney, Balcones Heights Police Department, Boerne Police Department, Kendall County Sheriff's Office, San Antonio Police Department, Comal County Sheriff's Office, Gonzales Police Department, Inspector General, Guadalupe County Sheriff's Office, New Braunfels Police Department and the Comal County Gang Offender Narcotics Enforcement Unit and the Dallas Police Department to share the proceeds received by the Comal County District Attorney for asset seizures and forfeitures under Chapter 59 of the Texas Code of Criminal Procedure for the period beginning upon completion of signatures to the Interlocal Agreement, and will terminate upon final distribution of all proceeds and property forfeited pursuant to the investigation

An Interlocal Agreement is being requested between the:

- Comal County District Attorney
- Balcones Heights Police Department
- Boerne Police Department
- Kendall County Sheriff's Office
- San Antonio Police Department
- Comal County Sheriff's Office

- Gonzales Police Department
- Inspector General
- Guadalupe County Sheriff's Office
- New Braunfels Police Department
- Comal County Gang Offender Narcotics Enforcement Unit
- Dallas Police Department

This Interlocal Agreement is for the equitable distribution of money and other property forfeited pursuant to Chapter 59 of the Texas Code of Criminal Procedure resulting from criminal and civil investigations, related to an investigation that the Dallas Police Department Task Force Officers participated in with the Drug Enforcement Administration.

The Dallas Police Department is seeking the support and recommendation from the Public Safety Committee to authorize the approval of this Interlocal Agreement for Equitable Sharing of Asset Seizures and Forfeitures. The item will be placed on the April 13, 2016, City Council Agenda.

Eric D. Campbell Assistant City Manager

c: Honorable Mayor and Members of the City Council A.C. Gonzalez, City Manager Warren M.S. Ernst, City Attorney Craig D. Kinton, City Auditor Rosa A. Rios, City Secretary Daniel F. Solis, Administrative Judge Ryan S. Evans, First Assistant City Manager

Ein & Campbell

Jill A. Jordan, P.E., Assistant City Manager Mark McDaniel, Assistant City Manager Joey Zapata, Assistant City Manager Jeanne Chipperfield, Chief Financial Officer Sana Syed, Public Information Officer Elsa Cantu, Assistant to the City Manager – Mayor & Council

Executive Session

Jack Evans Security Enhancements

Pursuant to Section 551.076 of the Texas Open Meetings Act