Memorandum



DATE October 5, 2018

Honorable Members of the Quality of Life, Arts & Culture Committee: Sandy Greyson (Chair), Mark Clayton (Vice Chair), Rickey D. Callahan, Jennifer S. Gates, Scott Griggs, B. Adam McGough, Omar Narvaez

SUBJECT DAS Year End Dashboard

On Monday, October 8, 2018, you will be briefed on the Dallas Animals Services (DAS) Year End Dashboard. The briefing materials are attached for your review.

DAS celebrated its one-year birthday since becoming its own stand-alone department on Monday, October 1, 2018. Over the past year, DAS has worked to improve public safety by increasing loose intake by 14% over the previous fiscal year, while simultaneously improving its live release rate for dogs and cats from 75% in FY17 to 81% in FY18.

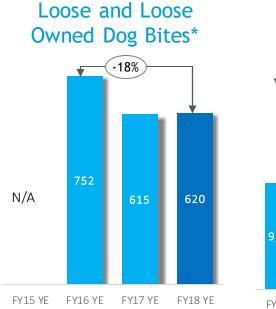
Should you have any questions or concerns, please feel free to contact myself or Ed Jamison, Director of Dallas Animal Services.

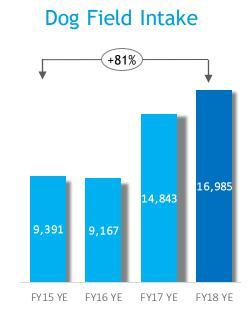


c: T.C. Broadnax, City Manager Chris Caso, City Attorney (I) Carol A. Smith, City Auditor (I) Bilierae Johnson, City Secretary Preston Robinson, Administrative Judge Kimberly Bizor Tolbert, Chief of Staff to the City Manager Majed A. Al-Ghafry, Assistant City Manager Jon Fortune, Assistant City Manager Joey Zapata, Assistant City Manager M. Elizabeth Reich, Chief Financial Officer Directors and Assistant Directors

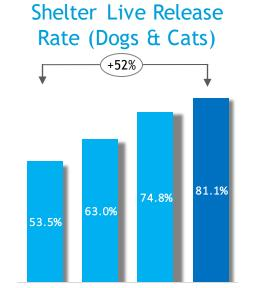
FY18 Year End Dashboard for DAS

As of 10/1/18





DAS' FY18 YE Service % of Total Requests Count: 9,720 Loose (Owned) 17% Vaccination Investigation 9,121 16% 13% Stray Dog 7,226 5,644 Aggressive Activity 10% Confined Stray 8% 4,315 Neglect 3,708 6% Attack in Progress 3,249 6% Critical Medical 2,340 4% Sick/Injured 4% 2,127 1,998 Bite 3% 2% Noisy 1,278 Wildlife/Livestock 1,147 2% 2% Owner Surrender 965 4,287 8% Other 57,125 Total: 100%



FY15 YE FY16 YE FY17 YE

FY18 YF





