## Memorandum

DATE December 9, 2022

<sup>TO</sup> Honorable Mayor and Members of the City Council

## **SUBJECT Sales Tax Receipts**

The October 2022 sales tax receipts from the State Comptroller's Office are \$33.5 million and represents a 9.2 percent increase in total collections compared to the same reporting period last year.

•	October 2022 actual	\$30,717,609
•	October 2023 budget	\$30,857,310
•	October 2023 actual	\$33,546,824

The FY 2022-23 revenue budget for Sales Tax is \$417.2 million. October's receipts represent the first month of FY 2022-23 collections. Over the most recent 12 months, sales tax receipts have increased by 14.1 percent. We will continue to monitor our sales tax forecast closely and keep you informed.

Thank you for your support. Please contact me with any questions.

Jack Ireland Chief Financial Officer

[Attachment]

c:

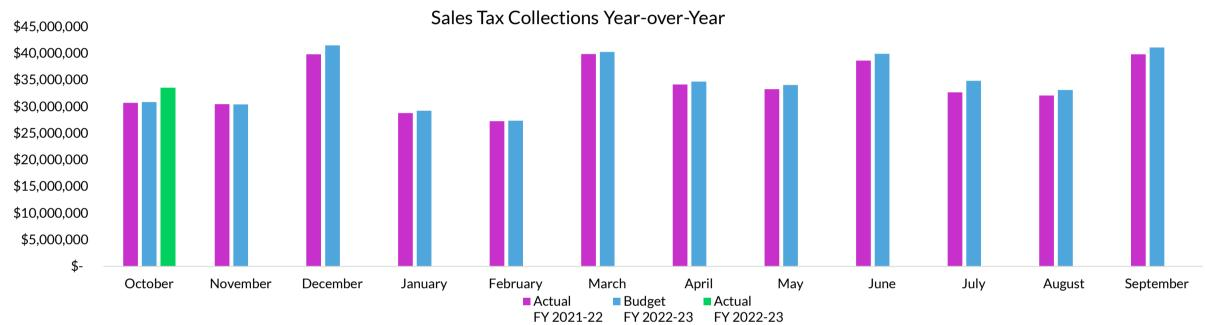
T.C. Broadnax, City Manager Chris Caso, City Attorney Mark Swann, City Auditor Bilierae Johnson, City Secretary Preston Robinson, Administrative Judge Kimberly Bizor Tolbert, Deputy City Manager Jon Fortune, Deputy City Manager Majed A. Al-Ghafry, Assistant City Manager M. Elizabeth (Liz) Cedillo-Pereira, Assistant City Manager Robert Perez, Assistant City Manager Carl Simpson, Assistant City Manager Genesis D. Gavino, Chief of Staff to the City Manager Directors and Assistant Directors

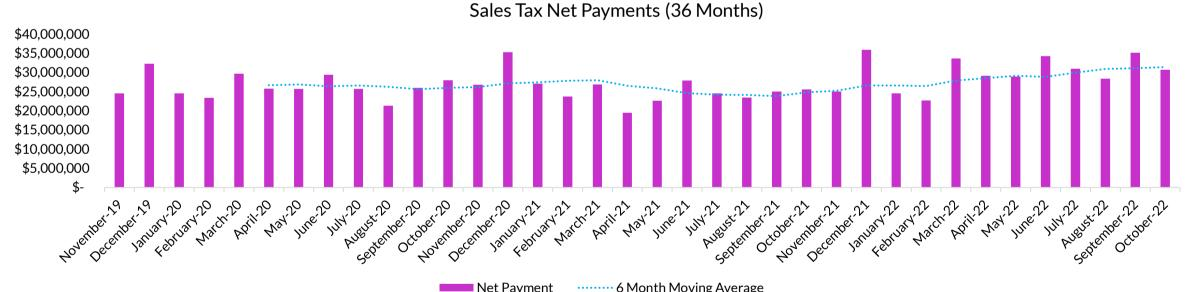


## **Sales Tax**

as of October 2022

Month	Actual FY 2021-22	Budget FY 2022-23	Actual FY 2022-23	YTD Variance FY 2022- 23 Actuals versus FY 2021-22 Actuals (\$)	YTD Variance FY 2022- 23 Actuals versus FY 2021-22 Actuals (%)	FY 2022-23 Actuals versus Budget (\$)	FY 2022-23 Actuals versus Budget (%)
October	\$ 30,717,609	\$ 30,857,310	\$ 33,546,824	\$ 2,829,215	9.2%	\$ 2,689,514	8.7%
November	\$ 30,461,440	\$ 30,389,940					
December	\$ 39,784,802	\$ 41,477,877					
January	\$ 28,760,595	\$ 29,196,263					
February	\$ 27,238,115	\$ 27,350,419					
March	\$ 39,832,144	\$ 40,266,992					
April	\$ 34,139,323	\$ 34,661,953					
May	\$ 33,254,120	\$ 34,060,402					
June	\$ 38,602,297	\$ 39,913,555					
July	\$ 32,646,635	\$ 34,850,176					
August	\$ 32,060,088	\$ 33,125,024					
September	\$ 39,811,956	\$ 41,082,472					
Total	\$ 407,309,124	\$ 417,232,383	\$ 33,546,824	\$ 2,829,215	9.2%	\$ 2,689,514	8.7%

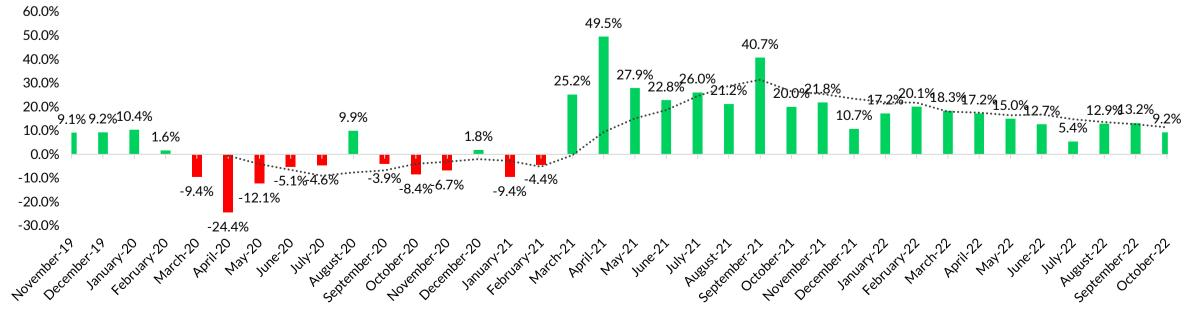




Net Payment 6 Month Moving Average



## Sales Tax Net Payments - Year over Year Change (%)



...... 6 Month Moving Average