

DATE August 11, 2023

TO Honorable Mayor and Members of the City Council

**2017 Bond Program – 3<sup>rd</sup> Quarter Status Update (FY2023)** 

In November 2017, Dallas voters approved a \$1.05 Billion Bond Program which included 10 propositions for the delivery of capital infrastructure projects to improve the quality of life for all residents across the City of Dallas. As of *June 30, 2023*, the City has committed \$842,915,755 or 80% of the bond authorization for the implementation of the 2017 approved bond projects. Please refer to Figure 1 (see page 2), which provides an overview of all bond funds committed in the implementation of the approved 2017 bond projects.

The 2017 Bond Program is comprised of 1,384 projects scheduled for delivery across various infrastructure disciplines. As of *June 30, 2023*, the City has awarded **1,323** or **96%** of the approved projects (refer to Figure 2 on Page 2 for project statuses).

As the 2017 Bond Program continues to move forward and nearing completion, the uncommitted available funds continue to be earmarked for the completion of the bond program approved projects.

Should you have additional questions, please contact Jennifer Nicewander, Interim Director of the Office of Bond and Construction Management, at <a href="mailto:jennifer.nicewander@dallas.gov">jennifer.nicewander@dallas.gov</a> or 214-671-8450.

Robert M. Perez, Ph.D. Assistant City Manager

[Attachment]

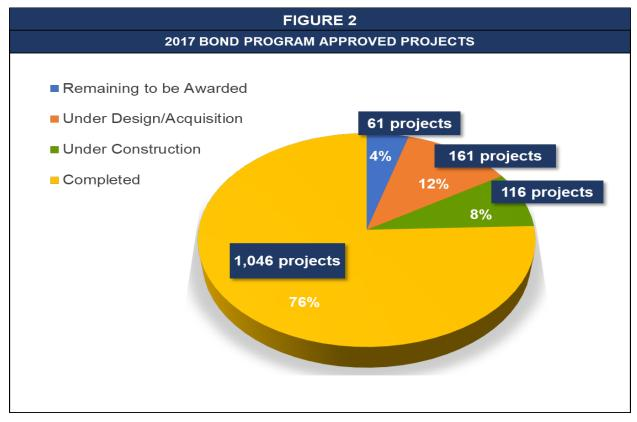
c:

T.C. Broadnax, City Manager
Chris Caso, City Attorney
Mark Swann, City Auditor
Bilierae Johnson, City Secretary
Preston Robinson, Administrative Judge
Kimberly Bizor Tolbert, Deputy City Manager
Jon Fortune, Deputy City Manager

Majed A. Al-Ghafry, Assistant City Manager
M. Elizabeth (Liz) Cedillo-Pereira, Assistant City Manager
Carl Simpson, Assistant City Manager
Jack Ireland, Chief Financial Officer
Genesis D. Gavino, Chief of Staff to the City Manager
Directors and Assistant Directors

FIGURE 1											
2017 BOND PROGRAM PROJECT COMMITMENTS TO DATE											
a b c d e f											
PROPOSITION	,	BOND AUTHORIZATION		EXPENDITURES & ENCUMBERED <sup>1</sup> (JUNE BVA)		EXPENSES DUE TO LEGACY BP <sup>2</sup>		APPROVED PENDING COMMITMENTS 2017 BP <sup>3</sup>		BALANCE	% BOND AUTHORIZATION COMMITTED (b+c+d)/a
Streets and Transportation (A)	\$	533,981,000	\$	427,285,065	\$	15,482,152	\$	16,782,628	\$	74,431,154	86%
Park and Recreation (B)	\$	261,807,000	\$	185,218,940	\$	(62,516)	\$	1,966,815	\$	74,683,760	71%
Fair Park (C)	\$	50,000,000	\$	39,521,082	\$	289,188	\$	3,756,000	\$	6,433,730	87%
Flood Protection and Storm Drainage (D)	\$	48,750,000	\$	28,172,505	\$	-	\$	1,108,526	\$	19,468,970	60%
Library Facilities (E)	\$	15,589,000	\$	15,066,366	\$	103,472	\$	-	\$	419,162	97%
Cultural and Performing Arts Facilities (F)	\$	14,235,000	\$	13,496,890	\$	365,257	\$	-	\$	372,852	97%
Public Safety Facilities (G)	\$	32,081,000	\$	27,042,437	\$	1,827,806	\$	-	\$	3,210,757	90%
City Facilities (H)	\$	18,157,000	\$	2,456,331	\$	7,389,948	\$	-	\$	8,310,721	54%
Economic Development (I)	\$	55,400,000	\$	29,830,683	\$	-	\$	5,975,000	\$	19,594,317	65%
Homeless Assistance Facilities (J)	\$	20,000,000	\$	17,495,906	\$	-	\$	2,345,273	\$	158,821	99%
Total	\$	1,050,000,000	\$	785,586,205	\$	25,395,308	\$	31,934,242	\$	207,084,245	80%
NOTES  June 2023 Budget vs. Actual Report (BVA) ITD Expenditures and Current Encumbered. The column reflects 2017 bond project expenditures and encumbrances that are in prior bond programs.											

<sup>3</sup> Approved 2017 Bond Project commitments that are not recorded in the financial system, such as amounts recently approved by the City Council





DATE August 11, 2023

TO Honorable Mayor and Members of the City Council

August 23, 2023 Upcoming Agenda Item – 23-1998 – Authorize City nomination of subject Frontier Communications Parent, Inc. to receive designation as an Enterprise Zone Project

On Wednesday, August 23, 2023, the City Council will consider the approval of an item authorizing a nomination of Frontier Communications Parent, Inc. ("Frontier") to receive designation as an Enterprise Zone project under the Texas Enterprise Zone Act, as amended (Texas Government Code, Chapter 2303) to the Office of the Governor, Economic Development and Tourism division, through the Texas Economic Development Bank.

#### **Summary**

The City of Dallas has been approached by Frontier Communications Parent, Inc. ("Frontier") to nominate by resolution its application for an Enterprise Zone project designation to the Texas Economic Development Bank, part of the Governor's Office of Economic Development and Tourism division. Frontier currently has 638 Dallas-based employees, many who have been working from home, plus additional employees in Allen, and are currently headquartered in Norwalk, Connecticut. Frontier is now considering relocating its headquarters to either Dallas or Tampa, Florida.

The designation will allow Frontier to apply for a rebate of state sales and use tax refunds on qualified expenditures of up to \$2,500 per job created or retained. In order to be considered a qualified business, Frontier has committed that at least twenty-five percent (25%) of the business' new employees will be residents of an enterprise zone, economically disadvantaged individuals, or veterans. The program requires that each nominated project retain a minimum of 500 jobs and Frontier has committed over 600 jobs will be retained/consolidated at the project site. These jobs were previously remote workers in Dallas that were based out of the 1919 McKinney Avenue office, but will be returning to the physical office on either a full-time or hybrid basis. Frontier will either retain these jobs in Dallas, as well as make Dallas its new headquarters, or relocate jobs and the headquarters function to Tampa. In addition, if Dallas is chosen as the new headquarters, additional staff will be hired or relocated within a five-year period. This project has no cost consideration to the City of Dallas.

#### **Background**

Established in 1935, Frontier Communications, formerly known as Citizens Utilities Company, is a telecommunication company offering internet, phone, television services,

August 23, 2023 Upcoming Agenda Item – 23-1998 – Authorize City nomination of Frontier SUBJECT

Communications Parent, Inc. to receive designation as an Enterprise Zone Project

2 of 3 PAGE

> and more to residential and small/medium enterprise business customers across 25 states in the United States.

> The project is an expansion and renovation of the existing corporate office location at 1919 McKinney Avenue, Dallas Texas in Census Tract 1901, Block Group 3. This project is necessary to upgrade the facility to accommodate a return to office work environment as well as headquarters functions. By investing in this project location, the company is retaining 638 jobs that could be relocated. Jobs from Allen may also report to 1919 McKinney Avenue as a result of this project.

> A total estimated capital expenditure of approximately \$7 million is anticipated to be spent on the renovation of the existing facility, including upgrades to floorplans, workspaces, electrical, technology, and other mechanical components. Other proposed project activities include new furniture and equipment to accommodate the additional employees and its new office layout, as well as architecture, security, and legal services.

Project	Capital Expenditure
Building Expansion/Renovation Costs	\$5,177,684.00
Machinery and Equipment	\$1,836,137.00
Other Professional Services	\$ 395,538.00
Total	\$7,409,358.00

#### **Fiscal Information**

The Texas Enterprise Zone (TEZ) funds are paid solely by the State of Texas - the incentive does not involve any City of Dallas funding.

#### Staff Recommendation

Frontier has requested, and the Office of Economic Development staff recommends, City Council consideration of the City of Dallas nomination of the company's headquarters expansion and retention project as a TEZ project. This nomination would allow Frontier to receive a refund of the state portion of sales and use taxes paid as part of the capital investment. The next application date is September 1, 2023. As the City will have nine (9) enterprise zone/project designations for the new biennium which begins on September 1. 2023, eight (8) would remain after nomination of this project.

More information about the Texas Enterprise Zone program can be found here. Should you have any questions, please contact Robin Bentley, Director, Office of Economic Development, at (214) 671-9942 or Robin.Bentley@dallas.gov.

Majed A. Al-Ghafry, P.E. Assistant City Manager

August 23, 2023 Upcoming Agenda Item – 23-1998 – Authorize City nomination of Frontier

Communications Parent, Inc. to receive designation as an Enterprise Zone Project

PAGE 3 of 3

T.C. Broadnax, City Manager
Tammy Palomino, Interim City Attorney
Mark Swann, City Auditor
Bilierae Johnson, City Secretary
Preston Robinson, Administrative Judge
Kimberly Bizor Tolbert, Deputy City Manager
Jon Fortune, Deputy City Manager

M. Elizabeth (Liz) Cedillo-Pereira, Assistant City Manager Dr. Robert Perez, Assistant City Manager Carl Simpson, Assistant City Manager Jack Ireland, Chief Financial Officer Genesis D. Gavino, Chief of Staff to the City Manager Directors and Assistant Directors



DATE August 11, 2023

TO Honorable Mayor and Members of the City Council

#### **SUBJECT City of Dallas Water Conservation Five-Year Work Plan Community Meetings**

As part of the State of Texas requirements for a Water Conservation Plan, the Office of Environmental Quality & Sustainability – Water Conservation Division and Dallas Water Utilities (DWU) are updating the 2016 Water Conservation Five-Year Work Plan. In efforts to increase public awareness and engagement on the programs and initiatives, the OEQS-Water Conservation Division is distributing a survey requesting input; and will be available to meet with the community.

Water Conservation staff will provide an overview of current programs and initiatives available to DWU customers. Four in-person meetings are set up as follows:

Tuesday	8/29/2023	6 PM	Lake Highlands Rec Center	9940 White Rock Trail
Thursday	8/31/2023	1 PM	Kiest Rec Center	3081 S. Hampton Road
Saturday	9/02/2023	1 PM	MLK Jr Rec Center	2901 Pennsylvania Ave
Tuesday	9/12/2023	6 PM	West Dallas Multi-Purpose Center	2828 Fish Trap Road

The survey and meeting details are available on the Save Dallas Water website and will be announced on social media and water bill insert. Additionally, staff will be available at Budget Townhalls, ForwardDallas Open House, and **any other meetings in your council district, upon request.** Multi-lingual and ASL interpretation requests can be made available by emailing <u>alicia.lee@dallas.gov</u> 48 hours prior to the meeting.

The public may visit <u>www.savedallaswater.com</u> to learn more about the current Water Conservation Five-Year Work Plan and find additional resources to meet their needs.

Please contact Carlos Evans, Director, Office of Environmental Quality & Sustainability at <a href="mailto:carlos.evans@dallas.gov">carlos.evans@dallas.gov</a> for any questions.

M. Elizabeth (Liz) Cedillo-Pereira, J.D.

Assistant City Manager

c:

T.C. Broadnax, City Manager
Tammy Palomino, Interim City Attorney
Mark Swann, City Auditor
Bilierae Johnson, City Secretary
Preston Robinson, Administrative Judge
Kimberly Bizor Tolbert, Deputy City Manager
Jon Fortune, Deputy City Manager

Majed A. Al-Ghafry, Assistant City Manager Dr. Robert Perez, Assistant City Manager Carl Simpson, Assistant City Manager Jack Ireland, Chief Financial Officer Genesis D. Gavino, Chief of Staff to the City Manager Directors and Assistant Directors



DATE August 11, 2023

TO Honorable Mayor and Members of the City Council

#### SUBJECT Communications Plan for Value of Ethics

Chapter 12A of the Dallas City Code (Code of Ethics) establishes the Integrity Officer Program under the supervision of the inspector general for the purpose of providing support to city offices and departments by ensuring that city employees, officials, and persons doing business with the city comply with the Code of Ethics and adhere to all ethical standards and reporting requirements. To further this purpose, the Inspector General Division (IGD) of the City Attorney's Office (CAO) and the City Manager's Office (CMO) are initiating communications and educational information about ethics to city employees, city officials, and residents. This will begin in August 2023.

These communications are being spearheaded by Chief Integrity Officer (CIO) Baron Eliason of the IGD and Ethics Officer (EO) Hai Tran of the CMO. The CIO's role is to communicate, train, and write advisory opinions about ethics. The EO's role is to operationalize ethics across city departments, develop and establish an Ethics Hub at the heart of the CMO, and serve as liaison between employees and the IGD. The CAO and CMO are collaborating closely on this process to provide ethics training and information to further the principles of conduct in the Code of Ethics and build a culture of trust that exemplifies the city's five core values: Empathy, Ethics, Excellence, Engagement, and Equity. While the Inspector General will be responsible for enforcement of the Code of Ethics, the EO in CMO will emphasize collaboration across departments and a supportive culture of understanding, integrity, and inclusion.

This collaboration will address several known issues. Information gathering will reveal and help prioritize current ethics issues in city government. Communication and training related to the Code of Ethics requirements will reduce the current fragmentation of information about ethics and confusion about how the complaint and enforcement process works. Increasing internal awareness will drive compliance and engagement in the practice of ethics, building public trust in city government.

The work will focus on three main components.

- 1. **Communication** The communication plan will focus on providing important information both internally and externally about ethics in the city. This plan will include establishing an Ethics Hub to provide a centralized and collaborative internal resource for all Chapter 12A related topics and developments.
- 2. **Training** Training will be developed in three categories: ongoing, ad hoc, and development. Development training will be centered on going deeper into topics

August 11, 2023

SUBJECT Communications Plan for Value of Ethics

PAGE 2 of 2

DATE

via monthly themes, quarterly events, and special trainings. Delivery channels include in-person, MS-teams-based, written, and KnowBe4 offerings. A central feature of this plan will be monthly themes of ethics highlighted via communication platforms noted.

3. Collaboration – Collaboration and partnership across departments will be spearheaded by the Chief Integrity Officer (CIO) and the Ethics Officer (EO). Voice of employees, qualitative and quantitative feedback from departments will determine monthly topics of communications and specialized training. Proactive education, employee recognition, and collaborative teamwork will drive a culture of trust and understanding, exemplifying transparency, openness, and honesty.

As ethics engagement kicks off, communication will focus on topics such as orienting city officials, employees, and residents to awareness of the enforcement process and a clear process flow for filing complaints.

Tammy L. Palomino

Tammy L. Palomino (Aug 11, 2023 11:44 CDT)

Tammy L. Palomino Interim City Attorney

C: Mark Swann, City Auditor
Bilierae Johnson, City Secretary Preston
Robinson, Administrative Judge
Kimberly Bizor Tolbert, Deputy City Manager
Jon Fortune, Deputy City Manager

Broadnax

City Manager

Majed A. Al-Ghafry, Assistant City Manager
M. Elizabeth (Liz) Cedillo-Pereira, Assistant City Manager
Dr. Robert Perez, Assistant City Manager Carl Simpson,
Assistant City Manager Jack Ireland, Chief Financial Officer
Genesis D. Gavino, Chief of Staff to the City Manager
Directors and Assistant Directors



DATE: August 11, 2023

TO: Honorable Mayor and Members of the City Council

SUBJECT: Public Safety Dashboards - July 2023

Due to no Council Committee meetings schedule for August. Attached you will find a copy of the July Public Safety Dashboards for your awareness and review.

Please contact me if you have any questions or need additional information.

Jon Fortune

**Deputy City Manager** 

[Attachment]

cc:

T.C. Broadnax, City Manager Chris Caso, City Attorney Mark Swann, City Auditor Bilierae Johnson, City Secretary Preston Robinson, Administrative Judge Kimberly Bizor Tolbert, Deputy City Manager Majed A. Al-Ghafry, Assistant City Manager
M. Elizabeth (Liz) Cedillo-Pereira, Assistant City Manager
Dr. Robert Perez, Assistant City Manager
Carl Simpson, Assistant City Manager
Jack Ireland, Chief Financial Officer
Genesis D. Gavino, Chief of Staff to the City Manager
Directors and Assistant Directors



**DATE August 11, 2023** 

TO Honorable Mayor and Members of the City Council

#### SUBJECT Dallas Fire-Rescue's Public Safety Dashboard - July 2023

Dallas Fire-Rescue total dispatch numbers for the month of July was 26,589, up from 26,010 in June. As you are aware, DFR has a stated goal of 90% achievement for the metrics of EMS response within 9 minutes and Structure Fire Response within 5:20. Both the structure fire metric and the EMS metric were below our targets at 86% and 84% respectively. We will continue to analyze the data and adjust resources and strategies as necessary to achieve our target goals.

We had 3 significant fires for the month of July, which was lower than the 6 we had in June. We had a slight decrease in inspections, re-inspections, and smoke detector installations for the month. Our rescue unit hours of utilization (UHU) numbers are at 38.4% overall, which was down 1.5% from the previous reporting period.

We currently have 144 recruits in various stages of Training. All those recruits will be assigned to the field over the next year.

For your quick reference, you can access DFR's Dashboard using the following link: <a href="https://dallascitydata.dallascityhall.com/views/DFRDashboardbanner1/911DALLASFIRE">https://dallascitydata.dallascityhall.com/views/DFRDashboardbanner1/911DALLASFIRE</a>-RESCUEINCIDENTSRESPONSETIMES?:isGuestRedirectFromVizportal=y&:embed=y

We welcome feedback and suggestions for improvement. Please continue to explore the dashboard and let us know if you have any questions or would like to see any changes/additions. Feel free to contact Executive Assistant Chief Justin Ball at <a href="mailto:justin.ball@dallasfire.gov">justin.ball@dallasfire.gov</a>.

Jon Fortune

**Deputy City Manager** 

rlenia

[Attachment]

c: T.C Broadnax, City Manager
Tammy Palomino, Interim City Attorney
Mark Swann, City Auditor
Bilierae Johnson, City Secretary
Preston Robinson, Administrative Judge
Kimberly Bizor Tolbert, Deputy City Manager

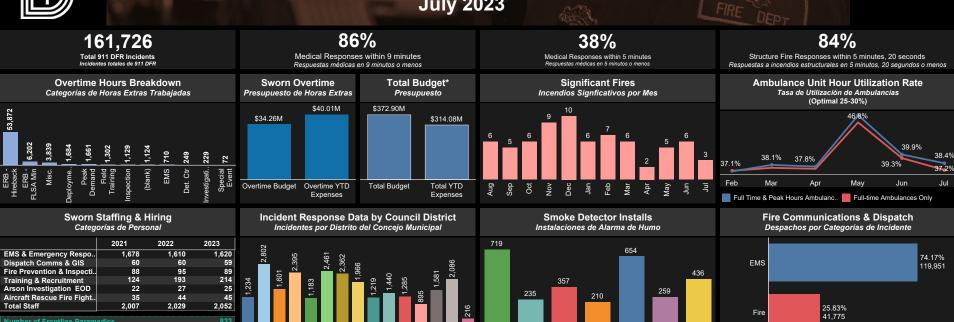
Majed A. Al-Ghafry, Assistant City Manager
M. Elizabeth (Liz) Cedillo-Pereira, Assistant City Manager
Dr. Robert Perez, Assistant City Manager
Carl Simpson, Assistant City Manager
Jack Ireland, Chief Financial Officer
Genesis D. Gavino, Chief of Staff to the City Manager
Directors and Assistant Directors



53,872

**Total Staff** 

#### **DFR Executive Summary for Month Ending: July 2023**



2023

7 8 9 10 11 12 13 14 Out..

2022

2018



Academy Breakdown Información de la Academia										
Class:	371	371 372 373 374 375 376								
# of Trainees	23	18	24	25	27	27				
Start Date	Oct-22	Oct-22	Mar-23	Mar-23	Jul-23	Jul-23				
End Date	Dec-24	Dec-24	Jun-24	Jun-24	Sep-24	Sep-24				
ERB Assigned	Jan-24	Jan-24	Jul-24	Jul-24	Oct-24	Oct-24				

YTD-Exp - Do Not Include Encumbrances



DATE: August 11, 2023

TO: Honorable Mayor and Members of the City Council

SUBJECT: Dallas Police Department (DPD) Dashboard – July 2023

The Dallas Police Department (DPD) continues to focus on violent crime reduction throughout the city. Violent Crime is down 10.9% Year to Date (YTD), with less than 734 crimes over the last YTD. Total Crime is down 1.9% YTD due to 1,200 fewer offenses.

For your quick reference, you can access DPD's Dashboard using the following link:

**DPD Dashboard** 

We welcome feedback and suggestions for improvement. Please continue to explore the dashboard and let us know if you have any questions or would like to see any changes/additions. Feel free to contact Executive Assistant Chief Lonzo Anderson at

lonzo.anderson@dallaspolice.gov

Please contact me if you have any questions or need additional information.

Jon Fortune

**Deputy City Manager** 

[Attachment]

CC:

T.C. Broadnax, City Manager Chris Caso, City Attorney Mark Swann, City Auditor Bilierae Johnson, City Secretary Preston Robinson, Administrative Judge Kimberly Bizor Tolbert, Deputy City Manager

Majed A. Al-Ghafry, Assistant City Manager M. Elizabeth (Liz) Cedillo-Pereira, Assistant City Manager Dr. Robert Perez, Assistant City Manager Carl Simpson, Assistant City Manager Jack Ireland, Chief Financial Officer Genesis D. Gavino, Chief of Staff to the City Manager Directors and Assistant Directors

#### CITY WIDE SUMMARY OF CRIME STATISTICS 2023

#### **Total Crimes**

Total crimes counted according to NIBRS rules

**62,946** crimes in 2023 YTD **64,146** crimes in 2022 YTD

-1,200 (-1.9%) change year-over-year

#### Violent Crimes

Violent crimes are Aggravated Assault, Murder & Non-negligent Manslaughter, Robbery, Rape, Sodomy, Sexual Assault with an Object, Fondling, Incest, and Statutory Rape.

6,002 crimes in 2023 YTD 6,736 crimes in 2022 YTD -734 (-10.9%) change year-over-year

#### Violent Crime Breakdown

	YTD	YTD Previous	YTD Y/Y %	YTD Y/Y Count
AGGRAVATED ASSAULT		4,641		
ROBBERY				
RAPE			-1.9%	
MURDER & NONNEGLIGENT MANSLAUGHTER				
FONDLING	137	113	21.2%	
SODOMY				
SEXUAL ASSAULT WITH AN OBJECT				
INCEST				
STATUTORY RAPE				

#### **Family Violence**

Family Violence is an act by a member of a family or household against another member that is intended to result in physical harm, bodily injury, assault, or a threat that reasonably places the member in fear of imminent physical harm. The law excludes the reasonable discipline of a child.

8,008 crimes in 2023 YTD 9,136 crimes in 2022 YTD -1,128 (-12.3%) change year-over-year

#### **Hate Crimes**

23 crimes in 2023 YTD 36 crimes in 2022 YTD

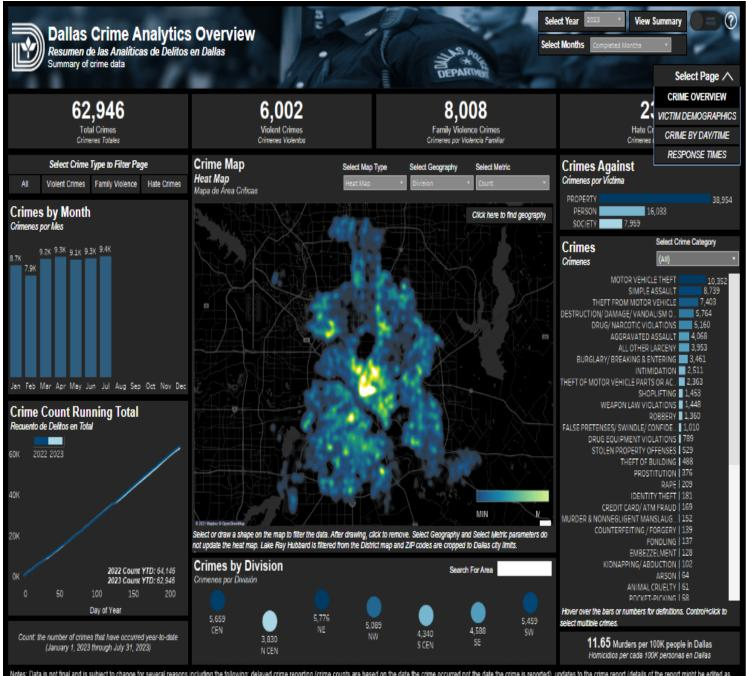
-13 (-36.1%) change year-over-year

#### **Definitions**

Crimes YTD: the number of crimes that have occurred year-to-date (January 1, 2023 to July 31, 2023)

Crimes YTD last year: the number of crimes that occurred year-to-date last year (January 1, 2022 to July 31, 2022)

Change year-over-year: count change and percent change in the Crimes YTD compared to Crimes YTD last year



Notes: Data is not final and is subject to change for several reasons including the following: delayed crime reporting (crime counts are based on the date the crime occurred not the date the crime is reported), updates to the crime report (details of the report might be edited as crimes are investigated), and changes made to NIBRS crime codes as determined by the State of Texas or the FBI. To find your neighborhood police officer (NPO) click here. Dashboard created by Office of Data Analytics and Business Intelligence.

Data through 7/31/2023

#### **Dallas Police Department Dashboard July 2023** FY22-23 BUDGET CRIME REPORTING\*\*\*\*\*\* February Top 10 OT Activity Codes (By Hrs.)\* **Sworn Overtime Total Budget Total Arrests** Year to Date Crime (NIBRS) January 1, 2023 - July 31, 2023 50.000 \$40.2 \$44.6\*\* 4,000 Sum total of all July Hrs. = 46,240 45.000 612M 612M 3,500 DIFF Change 40.000 3.000 2023 2022 Offens Rate 35,000 2,500 ssault Offenses 15,325 16,930 3,087 \$28.1 \$500 Agg Assault FV 1,011 1,098 -7.9% 2,000 \$30 30.000 3,633 Simple Assault FV 8 525 7 605 10.89 4.346 \$25 25,000 nicide Offenses 169 175 -3.4% 55.0% 4,656 \$20 1 000 20,000 FY22-23's July Budget Target ≈ Hrs 33,354 Murder & Nor 153 140 9.3% \$15 15,000 Manslaughter 10,000 7,351 23 idnapping / Abduction 102 86 18.6% 5.000 Sex Offenses 422 432 60.49 Overtime Budget Sub-Total 16,041 17,647 61.8% Call Minimum Scotfing Administrative Speeding Racing Non Patrol Call Speeding Administrative All Other 131 Arson 65 ■ Net Reimburse & Revenue ■ Total Budget 100.00 Bribery ■ 2022 Arrests ■ 2023 Arrests Burglary / Breaking & Entering **■ EOY Estimate** ■ EOY Estimate 3.462 -13.4% 7.29 3,997 ounterfeiting / Forgery 139 208 33.2% 12.39 **SWORN STAFFING AND HIRING FISCAL YEAR\*\*\*\*** PATROL PERFORMANCE CALENDAR YEAR TO DATE 5,768 6,113 -5.6% 9.6% 32.6% 128 190 30.89 FY 22-23 YTD FY 21-22 FY 20-21 **Crime Change by Division** Function Response time Extortion / Blackmail 27 84 **MTD Total YTD Total Priority 1** 89 80 Person Property **Priority 2** 1,374 -1.2% 50.3% 1,391 Larceny / Thef 15.763 17.427 Central 170 180 185 0.43% 1.04% 5.65% 3.18% 7.97 42.56 Motor Vehicle Theft 10,375 7,735 6.7% 34.1% 273 311 327 6.68% -4.92% 10.79 151.59 1.362 22 79 -19.02% -2.19% 1 523 10.69 Stolen Property Offenses 529 402 98.29 265 279 304 -7.00% 2.96% -1.49% -2.62% 12.64 197.07 Sub-Total 9.9% nimal Cruelty 74 16.2% 61 -1.40% SW 244 265 263 -6.89% -2.57% -9.66% 12.63 96.95 Drug / Narcotics 61.89 5 955 5 571 6.9% NW 221 236 237 -4.24% -8.57% -6.00% -3.16% 9.35 63.41 40 13.0% 29 85.79 198 214 187 -17.52% -1.46% -15.52% -6.75% 9.55 50.69 rostitution Offenses 432 125 80.89 251 264 314 14.14 -7.41% 0.13% 8.29% -0.83% 140.53 Weapon Law Violations 1 449 1 529 69 29 10 CBD crime and response time data included in Central Nuisance Abatement 10 Sub-Total 63.3% 7,966 7,379 106 92 82 Community Affairs (NPO) **INTERNAL AFFAIRS\*\*\*\*\*\*** Right Care 22 18 13 **COMMUNICATIONS** 1.849 1.948 2.004 2022 YTD **Patrol Total Complaint Type** 2023 YTD % Change 60 118 105 911 Call Center Information nvestigations Completed 150 188 -20.2% Support 175 136 126 Jse of Force Complaints Received 39 20.5% 911 Calls MTD July Avg Answer **July Service Level Administrative** 501 462 479 Investigations Over 200 Days \*\*\*\*\*\*\* Investigations 174,320 0:04 93.10% 256 257 Tactical and Special Ops 274 Active Investigations Awaiting Chief of Police Hearing 911 Operator Staffing **Trainees** 164 164 149 nvestigation suspended 17 Awaiting Bureau Chief Hearing 12 Trainee Operator Actual Authorized 3,023 Total 3.084 3,120 **Awaiting Corrective Action** 15 90 FY 22-23 Hiring and Attrition **FY22-23 Hiring Goal: 250** Top 911 Calls **July Reports** Calls YTD **Expeditor Reports DORS Reports** July-2023 July-2022 Type 300 90 66,533 1,846 2,019 Major Disturbance 1.247 2.036 250 80 250 32,084 932 900 70 **Dispatched Calls and Response Time** 60 200 1,039 Other Escalated 39,322 1,202 50 15,455 366 448 Suspicious Person 40 150 120 437 911 Calls Minor Accident 14,636 393 100 10,342 356 322 Business Alarm 20 354 Major Accident 12,540 378 Jul-23 11.01 651.68 587.60 45,576 108.66 50 oud Music 12,383 275 210 YTD 2023 11.26 109.92 700.58 742.68 320,759 2,597 21 62 Burg Motor Veh Jul-22 9.52 70.57 419.56 497.49 50,422 226 Hired YTD **Crisis Intervention** 8,331 227 Goal ■ Hired: 120 Attrition: 182 YTD 2022 8.84 54.43 277.14 344.62 336,371

911 Hang-up

#### Notes

\*DPD recently refined its >180 OT activity codes. New overtime activity codes further improve internal management opportunities as well as improve clarity/transparency to City Council. Results of these changes are now reflected in this report. Reimbursement hours are taken out.

\*\*YE estimate based on FY23's YTD expenditure trends.

\*\*\* Reimbursement and Revenue for DPD

\*\*\*\*Staffing shown is end of fiscal year actuals, Right Care officers and NPO tracked separately starting FY 20-21.

Support: Youth Outreach, Communications, Staff Review, Academy, Auto Pound, Detention Services, Crime Analysis, Property Recovery.

\*\*\*\*\*Other Incident Calls - used when a call is received but does not fit into any other category of signals. Ex. harassing phone calls, criminal trespass, death notifications

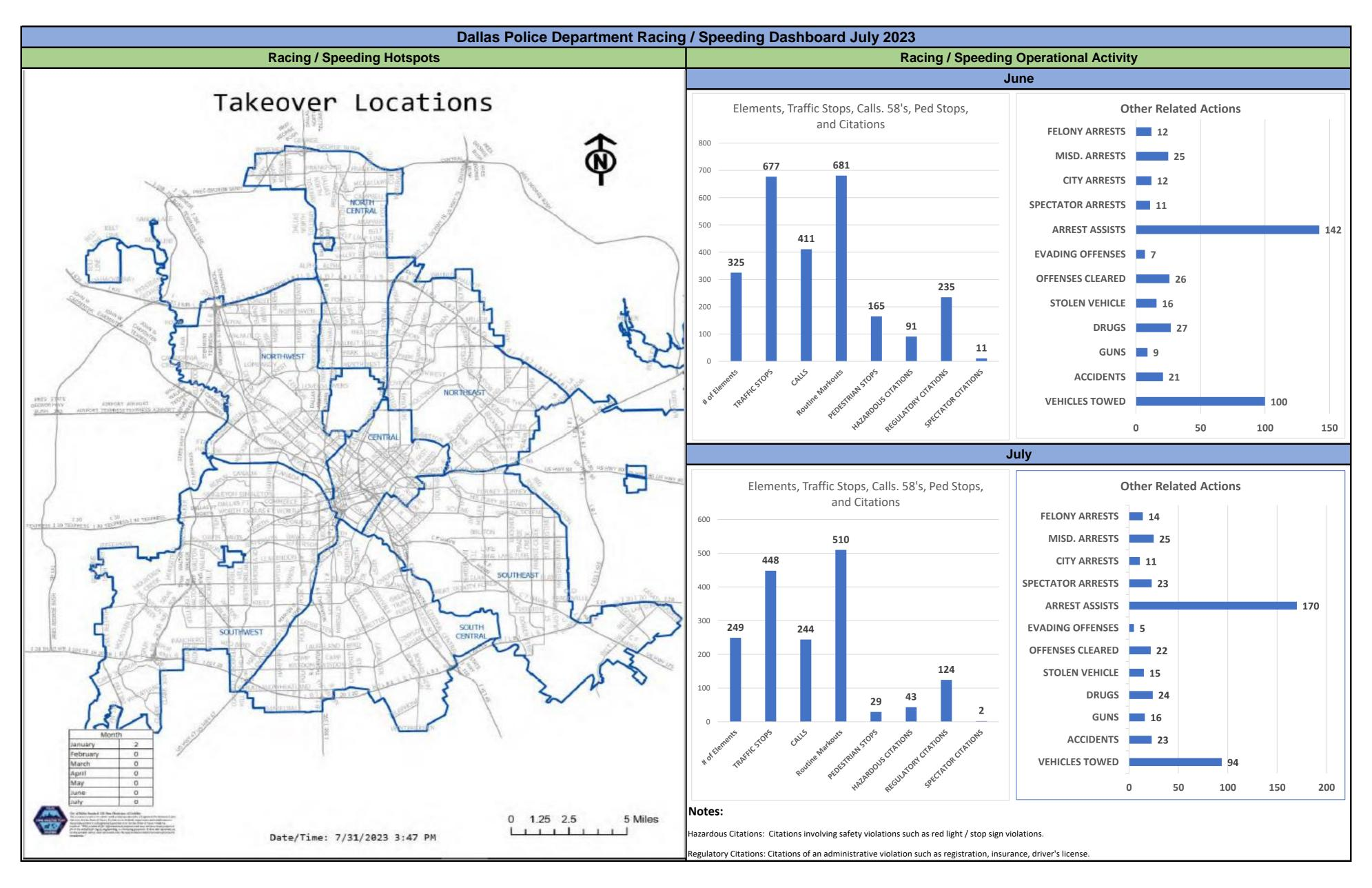
104

- \*\*\*\*\*\*Other Escalated Calls used when a call is received but does not fit into any other category of signals and is a priority in nature. Ex. person walking on the shoulder of freeway, suspicious activity that could lead to an offense.
- \*\*\*\*\*\* Crime reporting now includes NIBRS data. Data is preliminary.

87

3,368

\*\*\*\*\*\*\*\* Investigations suspended: Awaiting criminal investigation. Awaiting Corrective Action: Cases not involving suspension



#### 9-1-1 Communications Dashboard (July) 2023







YTD Level Jan 1 – Jul 31, 2023

91.72%

$\overline{\bigcirc}$
Average Answer Time July 2023
:04





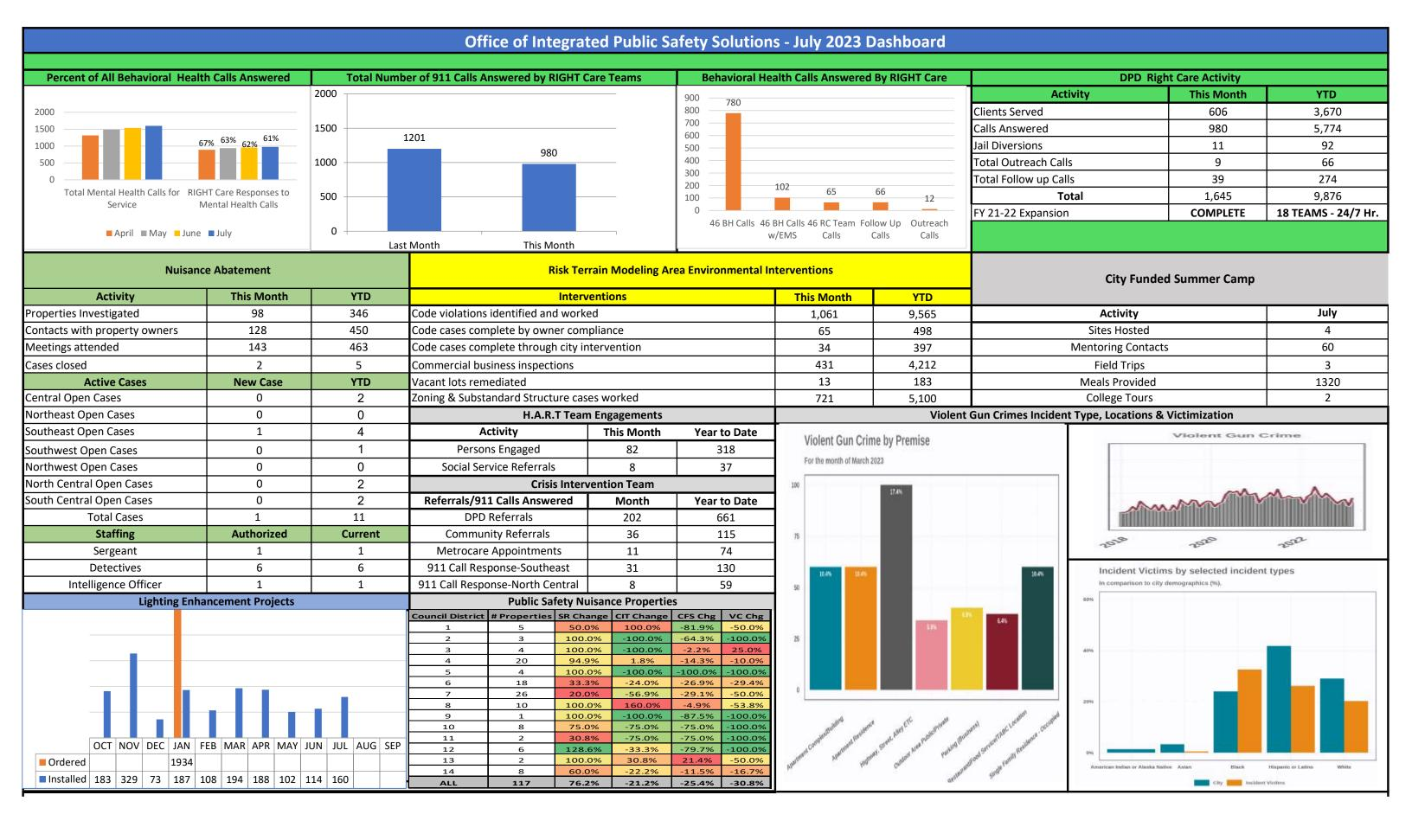


	Service Level Comparison							
Month	FY'23	FY'22	FY'21					
October	98.40%	88.83%	68.97%					
November	98.58%	94.57%	73.94%					
December	97.84%	97.60%	71.90%					
January	98.25%	98.07%	72.54%					
February	98.25%	99.01%	52.91%					
March	97.05%	98.16%	56.59%					
April	94.23%	97.87%	60.24%					
May	75.04%*	97.82%	41.51%					
June	91.12%	97.48%	55.04%					
July	93.10%	94.39%	81.88%					
August		96.92%	88.27%					
September		98.26%	85.85%					

\*Ransomware Incident impacted the 911 service levels.

	Total Emergency Calls							
Month	FY' 23	FY' 22	FY' 21					
October	152,305	169,217	165,038					
November	139,556	146,055	154,647					
December	153,187	155,427	158,259					
January	146,772	142,329	152,558					
February	137,468	126,752	165,670					
March	162,022	149,460	170,351					
April	162,761	154,103	169,187					
May	195,513	162,569	193,895					
June	183,954	154,464	187,044					
July	174,320	167,423	183,655					
August		156,616	163,077					
September		152,545	160,078					

FY' 22 Total 1,836,960 FY' 21 Total 2,023,459 = 9.22% (decrease)

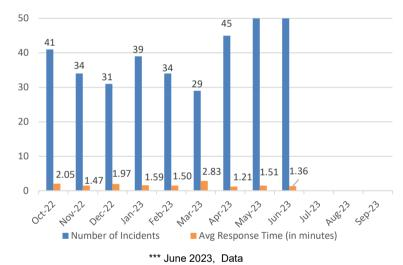


#### **Municipal Court: Month Ending July 2023**

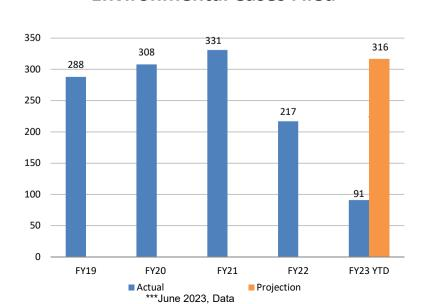
\*\*\*June 2023, Data\*\*\*



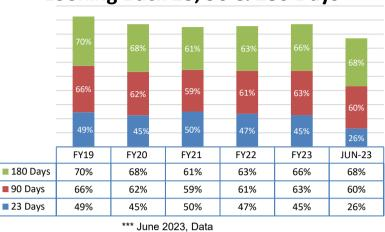
#### **Security Incidents and Response Time**



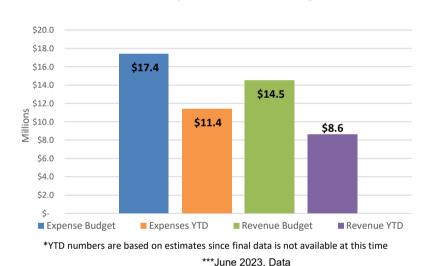
**Environmental Cases Filed** 



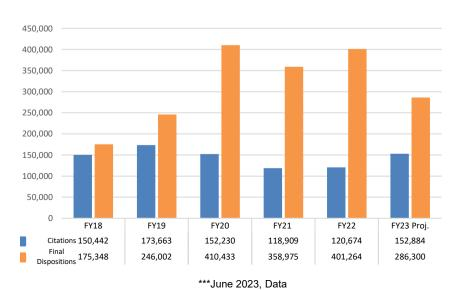
#### **Defendant's Cumulative Response Rate Looking Back 23, 90 & 180 Days**



#### \*Municipal Court Budget

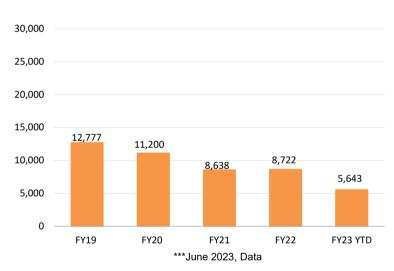


#### **Citation Count & Final Dispositions**



#### Courthouse Dispositions 0.1% 100% 4.64% Trial 11.9% 28.5% 80% 13.09 70% CS/WR/DSC/IND 60% Time Served Def. Dispositio 50% 40% Guilty & Fine 30% 20% 10% \*\*\* June 2023, Data

#### **City Detention Center Book-Ins**



#### **Sobering Center Performance**



\*\*\*June 2023, Data



DATE August 11, 2023

TO Honorable Mayor and Members of the City Council

#### **SUBJECT Sales Tax Receipts**

The June 2023 sales tax receipts from the State Comptroller's Office are \$38.0 million and represents a 1.4 percent decrease in total collections compared to the same reporting period last year. Over the most recent 12 months, sales tax receipts have increased by 6.8 percent.

•	June 2022 actual	\$38,602,297
•	June 2023 budget	\$39,913,555
•	June 2023 actual	\$38,045,795

As part of the FY 2022-23 mid-year budget ordinance approved by the City Council on May 10, we increased the sales tax revenue budget by \$15.5 million from \$417.2 million to \$432.8 million. The budget increase was possible based on year-to-date actual collections for October through February. Since that time, we have experienced three out of four months with actual collections being less than the same reporting period from last year.

Our contract economist, Dearmon Analytics, predicts our growth to slow to a more historical growth rate over the next several months. We will continue to monitor our sales tax forecast closely and provide additional information as it becomes available.

If you have any questions, please contact me or Janette Weedon, Director of Budget and Management Services.

Jack Ireland

Chief Financial Officer

[Attachment]

c: T.C. Broadnax, City Manager
Tammy Palomino, Interim City Attorney
Mark Swann, City Auditor
Bilierae Johnson, City Secretary
Preston Robinson, Administrative Judge
Kimberly Bizor Tolbert, Deputy City Manager
Jon Fortune, Deputy City Manager

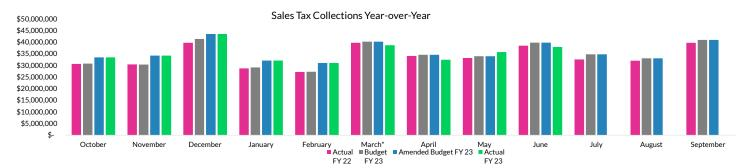
Majed A. Al-Ghafry, Assistant City Manager
M. Elizabeth (Liz) Cedillo-Pereira, Assistant City Manager
Dr. Robert Perez, Assistant City Manager
Carl Simpson, Assistant City Manager
Genesis D. Gavino, Chief of Staff to the City Manager
Directors and Assistant Directors

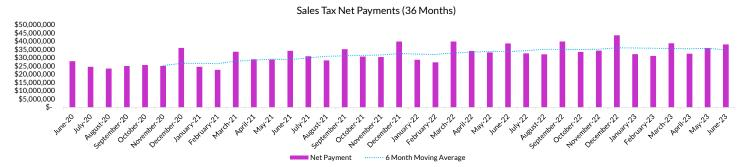
#### Sales Tax

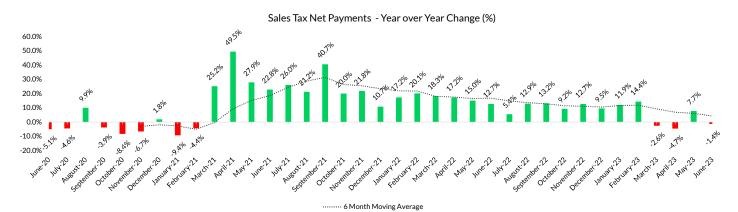
as of June 2023

Month	Actual FY 22	Budget FY 23	В	Amended audget FY 23	Actual FY 23	ΥT	D Variance FY 2022-23 Actuals versus FY 2021-22 Actuals (\$)	YTD Variance FY 2022-23 Actuals versus FY 2021-22 Actuals (%)	Ac	Y 2022-23 etuals versus Amended Budget (\$)	FY 2022-23 Actuals versus Amended Budget
October	\$ 30,717,609	\$ 30,857,310	\$	33,546,824	\$ 33,546,824	\$	2,829,215	9.2%	\$	-	0.0%
November	30,461,440	30,389,940		34,320,398	34,320,398		3,858,958	12.7%	\$	-	0.0%
December	39,784,802	41,477,877		43,576,728	43,576,728		3,791,926	9.5%	\$	-	0.0%
January	28,760,595	29,196,263		32,196,210	32,196,210		3,435,615	11.9%	\$	-	0.0%
February	27,238,115	27,350,419		31,149,534	31,149,534		3,911,419	14.4%	\$	-	0.0%
March*	39,832,144	40,266,992		40,266,992	38,794,242		(1,037,902)	-2.6%		(1,472,750)	-3.7%
April	34,139,323	34,661,953		34,661,953	32,534,853		(1,604,470)	-4.7%		(2,127,100)	-6.1%
May	33,254,120	34,060,402		34,060,402	35,825,917		2,571,797	7.7%		1,765,515	5.2%
June	38,602,297	39,913,555		39,913,555	38,045,795		(556,502)	-1.4%		(1,867,760)	-4.7%
July	32,646,635	34,850,176		34,850,176							
August	32,060,088	33,125,024		33,125,024							
September	39,811,956	41,082,472		41,082,472							
Total	\$ 407,309,124	\$ 417,232,383	\$	432,750,269	\$ 319,990,501	\$	17,200,056	5.7%	\$	(3,702,095)	-1.2%

<sup>\*</sup> Restated to reflect self reported sales tax









**DATE August 11, 2023** 

TO Honorable Mayor and Members of the City Council

#### SUBJECT Taking Care of Business – August 10, 2023

Mayor and City Council,

In this week's issue of Taking Care of Business are the following topics:

#### New Information

- FreshStart Employment Program weekly pre-screening
- Economic Development Staff Selected for Emerging Leaders of North Texas
- ForwardDallas Open Houses
- Get Real- Time Air Quality with our New App
- Code gears up for back to school at community events
- Off- Street Parking Code Listening Sessions

#### **Weekly Updates**

- Convention and Event Services Weekly Event Report
- Office of Procurement Services New Opportunities
- Office of Homeless Solutions Update
  - Responsible Giving Campaign
  - Street Outreach Update
  - o H.A.R.T/eam Update
- Media Inquiries

#### **NEW INFORMATION**

#### FreshStart Employment Program weekly pre-screening

On-site applicant pre-screening to determine eligibility for the FreshStart Employment Program and employment with the City of Dallas is being conducted every Tuesday from 12:00 PM to 5:00 PM at the West Dallas Multipurpose Center, 2828 Fish Trap Rd. Dallas, TX 75212. Also, every Wednesday from 10:00 AM to 1:00 PM at the Janie C. Turner Recreation Center, 6424 Elam Rd. Dallas, TX 75217. Should you have any questions, please contact Marcus Stewart, Reentry Workforce Coordinator for the Small Business Center at <a href="marcus.stewart@dallas.gov">marcus.stewart@dallas.gov</a> or <a href="marcus.stewart@dallas.gov">freshstartemployment@dallas.gov</a>.

SUBJECT Taking Care of Business – August 10, 2023

PAGES 2 of 8

#### **Economic Development Staff Selected for Emerging Leaders of North Texas**



The Office of Economic Development is please to share that Economic Development Coordinators Gabriela Castillo and Pam **Sifuentes** have been selected to participate in North Texas Commission's the 2023 Emerging Leaders North of **Texas** program. The five-month program provides rising young professionals with the knowledge and resources to enhance their professional development with an additional lens to learn about the North Texas' growth. exponential challenges opportunities. The program aims to transform professional development, by providing

knowledge, connections, and insights needed to contribute to the region's future and collaborative spirit. Should you have any questions, please contact Robin Bentley, Director of the Office of Economic Development, at Robin.Bentley@dallas.gov.

#### ForwardDallas Open Houses

Planning & Urban Design (P+UD) will continue to engage the public on the ForwardDallas update with a series of come & go Open Houses to receive comments on the updated draft Future Placetype (land use) map, draft key theme recommendations, and the draft implementation strategy. In addition to the Open Houses. P+UD will host pop-ups around the city to seek public input using our FD on the Move van. To kick-off the public input process, P+UD will host an Open House for city staff comments in City Hall lobby on Friday, August 25 from 11:30 - 1:30. See the Open House schedule below at https://bit.ly/forwarddallasevents.Should you have any questions, please contact Chalonda Mangwiro-Johnson, Supervisor – Service Area Planning.

P+UD, Chalonda.johnson@dallas.gov.



FD Open Houses FD on the Move pop-ups

SUBJECT Taking Care of Business – August 10, 2023

PAGES 3 of 8

#### Dates and Locations:

Aug. 24	ADEX (hosted by AIA Dallas)**
Aug. 25	City Hall Lobby (City Employee Open House)*
Aug. 29	Singing Hills Recreation Center
Aug. 31	Oak Cliff Cultural Center
Sept. 6	Thurgood Marshall Recreation Center
Sept. 7	Renner Frankford Library
Sept. 13	Walnut Hill Rec Center
Sept. 14	Cornerstone Baptist Church
Sept. 18	West Dallas Multipurpose Center
Sept. 20	Central Library
Sept. 21	Bachman Lake Recreation Center
Sept. 28	White Rock Hills Library

Oct. 4

#### Get Real-Time Air Quality Updates with our New App!

Vickery Park Library

The Office of Analytics and Business Intelligence, in collaboration with Office of Environmental Quality & Sustainability, has launched the Air Quality Monitoring Stations App. This tool collects data from 5 air quality monitoring stations in Dallas and provides information on particulate matter, ozone, and nitrogen dioxide levels. The data is automatically updated every hour. More monitoring stations will be added eventually. This tool helps us monitor air quality and provides valuable insights for our communities. Should you have any questions, please contact Dr. Brita Andercheck, Chief Analytics Data Officer, Office Data and Business Intelligence, at brita.andercheck@dallas.gov.

#### Code gears up for back to school at community events

Code staff spent last weekend helping students and families in Dallas prepare for the new school year. The department's Neighborhood Code Representatives and managers got to engage with the community at the 27<sup>th</sup> annual Mayor's Back to School Fair, Back to School Classic Hiawatha Williams Recreation Center, and Back to School Pool Bast at Samuell Grand. For more information contact, Eric Onyechefule, CCS Public Information Coordinator II, <a href="mailto:eric.onyechefule@dallas.gov">eric.onyechefule@dallas.gov</a>.

<sup>\*\*</sup>not on public calendar

SUBJECT Taking Care of Business – August 10, 2023

PAGES 4 of 8







#### City Awarded \$15,000 National League of Cities Grant

The Office of Community Care (OCC) has been awarded \$15,000 for an Advancing Economic Mobility grant to increase access to benefits and services, and reduce disparities in program delivery. The grant will be used to create and implement an awareness campaign to increase participation in the WIC and to connect residents to Dallas Financial Empowerment Center (FEC) and Period Access Dallas (P.A.D) programs in three equity priority areas:

- Martin Luther King Jr., Community Center/WIC Clinic estimated 7,580 WIC-eligible individuals within a 3-mile radius
- Fruitdale WIC Clinic estimated 6,323 WIC-eligible individuals within a 3-mile radius
- Highland Hills WIC Clinic estimated 4,454 WIC-eligible individuals within a 3-mile radius

SUBJECT Taking Care of Business – August 10, 2023

PAGES 5 of 8

To increase the impact, OCC will also leverage technical assistance attained through the WIC Community Innovation and Outreach Project grant to develop, implement, and evaluate innovative outreach strategies and apply them in coordination with the FEC and P.A.D. programs. Additionally, OCC will work with key partners through our WIC and FEC programs to reach the goals and objectives of the Advancing Economic Mobility grant. For more information contact Jessica Galleshaw at Jessica. Galleshaw@dallas.gov.

#### **Off- Street Parking Code Listening Sessions**

Planning & Urban Design (P+UD) staff is resuming the long-anticipated code amendment study of off-street parking and loading requirements! The study began in 2019 at the request of the CPC but was paused in 2021. Dallas is joining the ranks of world cities who are encouraging alternative modes of transportation. Minimum parking requirements, building a transportation demand management program, and shaping design guidelines to ensure parking provision isn't a barrier for a walkable city are being considered. A virtual listening sessions will take place on Thursday, August 10 at 6:00 p.m. To register to attend, visit <a href="https://bit.ly/dallasparkcodeaug10">https://bit.ly/dallasparkcodeaug10</a>. To learn more about the parking code amendment, visit <a href="https://bit.ly/dallasparkingcodeamend">https://bit.ly/dallasparkingcodeamend</a>. Should you have any questions, please contact Michael Wade, Senior Planner for PUD at <a href="mailto:Michael.wade@dallas.gov">Michael.wade@dallas.gov</a>.

#### **WEEKLY UPDATES**

#### **Convention and Event Services Weekly Event Report**

Each week, Convention and Event Services will provide a report featuring two weeks of upcoming events that are either coordinated with the Office of Special Events or hosted at the Kay Bailey Hutchison Convention Center Dallas. The report highlights the dates, location, and Council District for each event, and is attached for your convenience. Should you have any questions or concerns, please contact Rosa Fleming, Director of Convention and Event Services at <a href="mailto:rosa.fleming@dallas.gov">rosa.fleming@dallas.gov</a>.

#### Office of Procurement Services New Opportunities

The Office of Procurement Services (OPS) is excited to announce the following new contract opportunities. More information can be found on the City's <u>electronic bid portal</u>:

Opportunity No.	Opportunity Name
CIZ23-PBW-3036	2024 Two (2) Year Term Agreement Slurry Seal and Polymer Modified Micro-Surfacing Contract
CIZ23-PBW-3037	2024 One (1)Year Term Agreement For Improved Alley Maintenance Program
BC23-00022379	Ronald Kirk Bridge Deck Re-Coat
BCZ23-00022328	Community Ambassadors
BCZ23-00022189	Economic Development Website Redesign & Digital Presence

We are also pleased to share the latest, <u>Procurement Quarterly</u> listing citywide opportunities for the current quarter (of the fiscal year) and published on the OPS <u>website</u>.

SUBJECT Taking Care of Business - August 10, 2023

PAGES 6 of 8

The City of Dallas Office of Procurement Services will host in-person and virtual meetings to engage business and non-profit vendors with technical assistance regarding "Doing Business with the City of Dallas". For more information about the City of Dallas Office of Procurement Services or to schedule an appointment, please contact Angela Akins, at Angela.akins@dallas.gov or call 972.243.2127.

Please be advised that once an opportunity is advertised, it is considered an open procurement until the City Council awards the contract. The Code of Ethics prohibits communication between councilmembers and vendors/ suppliers on open procurements. Should you have any questions, please contact Danielle Thompson, Director of Procurement Services at Danielle.thompson@dallas.gov.

#### Office of Homeless Solutions Updates

#### R.E.A.L. Time Rehousing

The Dallas Real Time Rapid Rehousing (D.R.T.R.R.) team of homeless service providers, co-led by the Office of Homeless Solutions (OHS) and Housing Forward is on track to house over 2,700 unique individuals by 2023. The City and its partners now have a new goal of housing 6,000 unique individuals by 2025 and have rebranded the initiative to reflect the rehousing of those individuals across the expanse of the metroplex to R.E.A.L. Time Rehousing (RTR).

#### **OHS Street Outreach Update**

Outreach is currently targeting several encampments, which will result in closure through the housing of those unsheltered individuals throughout the year. The team will outreach to these sites and meet with various persons experiencing homelessness to assess their needs in preparation for site closure via housing. During this time, the OHS Street Outreach Team will continue to engage with unsheltered residents through normal street outreach, connecting people with the needed resources, such as: getting IDs, working with Community Courts on expunging eligible tickets and offenses from their records, identifying medical needs, and getting them access to the Coordinated Access System (CAS). The RTR Community Dashboard is live and may be found here.

Please see the attached schedule for homeless encampment cleaning the week of August 7 through August 11, 2023. Please note that these will be for debris removal and outreach only. All encampment cleaning requests are being resolved as time and weather allows and are subject to modification in response to special requests by City leadership.

#### **Give Responsibly Campaign Outreach Update**

The Office of Homeless Solutions and Code Compliance work together to promote the Give Responsibly Campaign (GRC). This initiative aims to prevent street charity and illegal solicitation in the community through education and engagement. While providing alternative solutions for our residents experiencing homelessness.

The Office of Homeless Solutions Community Liaison and Code Compliance

SUBJECT Taking Care of Business – August 10, 2023

PAGES 7 of 8

Neighborhood Code Representatives are partnering to visit businesses in hot spots across all districts. This joint effort aims to address issues related to homelessness and the adverse effects street charity and illegal solicitation have on the community. It will provide education on sustainably supporting those in need while ensuring a safer and more comfortable environment for businesses and their patrons. For more information on the GRC, to request GRC materials, or to request event/meeting presence, please reach out to the OHS Community Liaison, Marci Jackson, at Marci Jackson@dallas.gov.

#### H.A.R.T/eam Update

The Homeless Action Response Team (H.A.R.T/eam) is led by the Office of Homeless Solutions (OHS) and encompasses four teams comprised of a core team of the following: Crisis Intervention Team (CIT), Dallas Animal Services (DAS), Dallas Marshals, and Code Compliance (Code). This team is supplemented by Parks and Recreation, Dallas Fire & Rescue, and Public Works as needed. The purpose of H.A.R.T/eam. is to provide a guick response to immediate safety concerns around homeless encampments and hot spots. To report a critical issue regarding an encampment or panhandling, please submit a service request to 311 or the OurDallas smartphone app. For any questions or concerns Supervisor, Anthony please reach out the H.A.R.T. Virgil, Anthony.Virgil@dallas.gov.

The teams are assigned and respond to time-sensitive, critical issues received via 311 and via email which are defined as:

- Issues raised by City Leadership and members of City Council requests
- Issues presenting an immediate safety concern (the presence of firearms, uncontrolled fires, reports of threatening behavior)
- Any issues which would derail the normal street outreach service resolution process
- Panhandling

Please see the attached the H.A.R.T/eams performance measures for the week of July 31 through August 5, 2023, and the H.A.R.T/eams encampment resolution schedule for August 7 through August 12, 2023. OHS staff will also send individual H.A.R.T. encampment resolution reports bi-weekly to applicable Districts for a more comprehensive report out on the data outside of the TCB.

#### **Heat Advisory**

While a heat advisory is in effect, partners within the local Continuum of Care are offering additional services so that our unsheltered neighbors may seek relief from the heat, as well as accepting in-kind donations. For all other donations please see the link provided <a href="https://heep.com/heep.">heep.com/heep.

SUBJECT Taking Care of Business - August 10, 2023

PAGES 8 of 8

OHS continues to urge people who see an encampment to report it via 311 or 311's OurDallas smartphone app to ensure strategic alignment with comprehensive OHS outreach. The OHS Service Request dashboard can be utilized to track the progress of encampment resolution efforts. Please visit the <u>dashboard</u> and feel free to share this tool with residents. If you have any questions please reach out to Christine Crossley, Director of the Office of Homeless Solutions, at <u>Christine.Crossley@dallas.gov</u>.

#### **Media Inquiries**

As of August 7, 2023, the Communications, Outreach, and Marketing (COM) Department has received various media inquiries available to view <a href="here">here</a>. For more information, contact Catherine Cuellar, <a href="catherine.cuellar@dallas.gov">catherine.cuellar@dallas.gov</a>.

#### **Dallas Fire-Rescue Media Inquiries**

The following storylines reference the major media inquiries addressed by Dallas Fire-Rescue (DFR) during the period dating from August 1<sup>st</sup> – 7<sup>th</sup>. A more detailed account of the department's responses to those inquiries, and others, can be viewed at this link. Should you have any questions or concerns, please contact Fire Chief, Dominique Artis, at dominique.artis@dallasfire.gov.

- Advocate Magazine Does Profile Piece on Fire Chief
- DFR Still Working to Restore Monthly Response Dashboard Following May Ransomware Attack
- DFR Deploys New Scorpion Blocker Trucks to Protect Front-Line Units and Personnel
- Fire at Homeless Camp Destroys Acres of Land Near High-Five

Should you have any questions or concerns, please contact Genesis D. Gavino, Chief of Staff.

Tammy Palomino, Interim City Attorney Mark Swann, City Auditor Bilierae Johnson, City Secretary Preston Robinson, Administrative Judge Kimberly Bizor Tolbert, Deputy City Manager Jon Fortune, Deputy City Manager

Majed A. Al-Ghafry, Assistant City Manager
M. Elizabeth (Liz)Cedillo-Pereira, Assistant City Manager
Dr. Robert Perez, Assistant City Manager
Carl Simpson, Assistant City Manager
Jack Ireland, Chief Financial Officer
Genesis D. Gavino, Chief of Staff to the City Manager
Directors and Assistant Directors

# FreshStart Employment Program PRE-SCREENING



This event is to determine eligibility for the FreshStart Employment Program and employment with the City of Dallas.

- » Gainful and stable employment
- » Benefits that start on day one
- » A starting salary of \$18 per hour
- » Growth and advancement opportunities

Every Wednesday | 10 a.m. to 1 p.m.
Janie C. Turner Recreation Center
6424 Elam Rd.
Dallas, TX 75217



For more information about the FreshStart Employment Program and program eligibility, visit bit.ly/FreshStartDallas

Email us to register: freshstartemployment@dallas.gov

# Programa de empleo FreshStart EVALUACIÓN PRELIMINAR



Este evento es para determinar si cumples con los requisitos para el programa de empleo FreshStart y para ser contratado por la Ciudad de Dallas.

- » Empleo remunerado y estable
- » Beneficios desde el primer día
- » Salario inicial de \$18 la hora
- » Oportunidades de crecimiento y ascenso

Todos los miércoles | 10 a.m. a 1 p.m. Janie C. Turner Recreation Center 6424 Elam Rd. Dallas, TX 75217



Para más información sobre el programa de empleo FreshStart y los requisitos, visita bit.ly/FreshStartDallas

Envía un correo para registrarte: freshstartemployment@dallas.gov

# FreshStart Employment Program PRE-SCREENING



This event is to determine eligibility for the FreshStart Employment Program and employment with the City of Dallas.

- » Gainful and stable employment
- » Benefits that start on day one
- » A starting salary of \$18 per hour
- » Growth and advancement opportunities

Every Tuesday | 12 to 5 p.m.
West Dallas Multipurpose Center
2828 Fish Trap Rd.
Dallas, TX 75212



For more information about the FreshStart Employment Program and program eligibility, visit bit.ly/FreshStartDallas

Email us to register: freshstartemployment@dallas.gov

# Programa de empleo FreshStart EVALUACIÓN PRELIMINAR



Este evento es para determinar si cumples con los requisitos para el programa de empleo FreshStart y para ser contratado por la Ciudad de Dallas.

- » Empleo remunerado y estable
- » Beneficios desde el primer día
- » Salario inicial de \$18 la hora
- » Oportunidades de crecimiento y ascenso

Todos los martes | 12 a 5 p.m.
West Dallas Multipurpose Center
2828 Fish Trap Rd.
Dallas, TX 75212



Para más información sobre el programa de empleo FreshStart y los requisitos, visita bit.ly/FreshStartDallas

Envía un correo para registrarte: freshstartemployment@dallas.gov

## OFF-STREET PARKING CODE AMENDMENT LISTENING SESSIONS







City staff is seeking your input on off-street parking and loading regulations. A brief presentation will cover:

- 1. An updated approach to parking minimums;
- 2. A summary of Transportation Demand Management;
  - 3. Potential Design Standards

From 2019 to 2021, PUD staff conducted a study of off-street parking and loading regulations. Staff have refreshed and updated that study, and now want your input!

For more information, contact Michael Wade Email: Michael.Wade@Dallas.gov | Ph: 214-671-5470

### **Meeting Dates:**

Aug. 4, noon to 1 p.m.

https://bit.ly/dallasparkcodeaug4

Aug. 10, 6 p.m. to 7 p.m.

https://bit.ly/dallasparkcodeaug10

Visit our website: https://bit.ly/dallasparkingcodeamend



#### Convention and Event Services Weekly Events Report August 11, 2023

<b>Event Type</b>	Name	Dates	Location	District
Special Event	ROC Back to School Giveaway	8/11/2023	2550 W. Redbird Ln.	3
Special Event	Hatch 2023 #2 & #3	8/12/2023	4349 W. Northwest Hwy.	13
Special Event	Blue Mass	8/12/2023	2215 Ross Ave.	14
Special Event	International Youth Day Celebration	8/12/2023	4212 East Grand Ave.	
Special Event	Deep Ellum Outdoor Market #15	8/12/2023	100 - 100 N. Crowdus St.	2
Special Event	For Oak Cliff Back to School Festival	8/12/2023	907 E. Ledbetter Dr.	4
Special Event	TxDOT – Drive Sober. No Regrets Labor Day Campaign	8/16/2023	1500 Marilla St.	2
Special Event	Private Event	8/18/2023	2821 Turtle Creek Blvd.	14
Special Event	Hot Trot Half Marathon, 10k & 5k	8/19/2023	200 N. Buckner Blvd.	9
Special Event	Happiest Hour Summer Nights with DJ Deux Twins #2	8/19/2023	2616 Olive St.	
Special Event	Sky Elements Drone Show	8/20/2023	3 2401 McKinney Ave.	
Special Event	DJ Zeta Back to School Fest	8/20/2023	109 Continental Ave.	6
Special Event	Celebrating Community	8/24/2023	1400 S. Akard St.	2
Special Event	Free Food Distribution and Health Fair	8/25/2023	3751 Merrell Rd.	13
Special Event	Tlahtokan – La Reunion de Naciones	8/25/2023	2600 Live Oak St.	14
Special Event	ForwardDallas Open House	8/25/2023	1500 Marilla St.	2

#### **KBHCCD Schedule of Events**

KBHCC	Global Business Travel Association Annual 2023	8/14/2023	650 S. Akard St.	2
KBHCC	Success Summit	8/22/2023	650 S. Akard St.	2
KBHCC	2023 Transportation Symposium	8/24/2023	650 S. Akard St.	2

## City of Dallas Office of Homeless Solutions TCB Update – August 3, 2023

Encampment Resolution (Cleaning) Schedule
July 31 – August 4, 2023

Location	District
75 Initiative	Multiple
4420 W. Kiest Blvd	6
8303 N Stemmons	6
3131 N Stemmons	6
12802 N Central	10
10331 Red Elm	10
15353 Dallas N Tollway	11
Coit & LBJ Fwy	11
7998 LBJ Fwy	11

#### OHS H.A.R.T. Outreach and Advocacy July 24 – July 29, 2023

Performance Measure	Total
Number of Service Request Closed within 10 days	13
Number of Service Request still open (pending	
closure)	35
Number of MCC's received for the week	3
Number of Locations Visited	39
Number of Individuals Engaged	73
Number of HMIS Entered	8
Number of Panhandlers Engaged	1

### H.A.R.T. Encampment Resolution (Cleaning) Schedule July 31 – August 6, 2023

Location		District
	None scheduled at this time	

#### **HEAT-RELATED ILLNESSES**

#### WHAT TO LOOK FOR

#### WHAT TO DO

#### **HEAT STROKE**

- High body temperature (103°F or higher)
- Hot, red, dry, or damp skin
- · Fast, strong pulse
- Headache
- Dizziness
- Nausea
- Confusion
- Losing consciousness (passing out)

- Call 911 right away-heat stroke is a medical emergency
- Move the person to a cooler place
- Help lower the person's temperature with cool cloths or a cool bath
- Do not give the person anything to drink

#### **HEAT EXHAUSTION**

- Heavy sweating
- Cold, pale, and clammy skin
- Fast, weak pulse
- Nausea or vomiting
- Muscle cramps
- Tiredness or weakness
- Dizziness
- Headache
- Fainting (passing out)

- Move to a cool place
- Loosen your clothes
- Put cool, wet cloths on your body or take a cool bath
- Sip water

#### Get medical help right away if:

- You are throwing up
- Your symptoms get worse
- Your symptoms last longer than 1 hour

#### **HEAT CRAMPS**

- Heavy sweating during intense exercise
- Muscle pain or spasms

- Stop physical activity and move to a cool place
- Drink water or a sports drink
- Wait for cramps to go away before you do any more physical activity

#### Get medical help right away if:

- Cramps last longer than 1 hour
- You're on a low-sodium diet
- You have heart problems

#### **SUNBURN**

- Painful, red, and warm skin
- Blisters on the skin

- Stay out of the sun until your sunburn heals
- Put cool cloths on sunburned areas or take a cool bath
- Put moisturizing lotion on sunburned areas
- · Do not break blisters

#### **HEAT RASH**

- Red clusters of small blisters that look like pimples on the skin (usually on the neck, chest, groin, or in elbow creases)
- Stay in a cool, dry place
- Keep the rash dry
- Use powder (like baby powder) to soothe the rash



#### **Heat Plan for Unsheltered Residents**

The following **Salvation Army** Dallas locations have Cooling Stations open for those that need to seek refuge from the heat. Snacks and bottled water are available. Additionally, the locations will distribute bottled water and box fans (beginning mid-July) through their food pantries.

- The Salvation Army Carr P. Collins Social Service Center—5302 Harry Hines Boulevard, Dallas; open 7 days a week
- The Salvation Army Pleasant Grove Corps Community Center—8341 Elam Road, Dallas; open M-F 9:00-5:00
- The Salvation Army Oak Cliff Corps Community Center—1617 W. Jefferson Boulevard, Dallas; open M-F 9:00-5:00

Details can also be found here: https://salvationarmyntx.org/north-texas/heat-relief

**Union Gospel Mission Dallas** is extending check-in times to 7:00PM daily at Calvert Place Men's Shelter located at 3211 Irving Blvd. The chapel area has been converted into a pop-up cooling area. The shelter needs bottled water, Gatorade and donations for the purchase of a commercial outdoor misting system. For more information about UGM, please visit <a href="https://ugmdallas.org/">https://ugmdallas.org/</a>

**Our Calling** is open on Monday through Saturday and will remain open if the heat index reaches 105 degrees. The facility will be open until 5:00 PM or until the heat index drops below 105. The heat index is determined using <u>weather.gov</u> for zip code 75215. The facility is closed on Sundays and holidays. There is a great need for bottled water. For more information, please visit https://www.ourcalling.org.

**Austin Street Center** will be providing access to their lobby for air conditioning, hydration and phone charging from 8am – 6pm daily. Any and all are welcome to use the lobby.

- Austin Street will be increasing their bed count to ensure the most vulnerable are able to gain access to a shelter bed. They will be waiving the requirement of having an ID.
- In-kind Donations needed include: Blankets, Towels, feminine products, shampoo, conditioner, toothbrush and toothpaste. A full list can be found at <a href="https://austinstreet.org/donate/">https://austinstreet.org/donate/</a>
- All donations can be dropped off at 1717 Jeffries Street, Dallas TX 75229 daily from 9am – 5pm.

Staff from **The Bridge Homeless Recovery Center**, located at 1818 Corsicana St., are patrolling the immediate area and offering water to individuals. During these engagements, staff is encouraging unsheltered homeless citizens to go to The Bridge's campus to shower, cool down, and take advantage of all services. For more information at about The Bridge, visit <a href="https://www.bridgehrc.org/">https://www.bridgehrc.org/</a>



**DATE August 11, 2023** 

TO Honorable Mayor and Members of the City Council

#### SUBJECT Texas Utility Help Program

The Low-Income Housing Water Assistance Program (LIHWAP) and the Low-Income Home Energy Assistance Program (LIHEAP) provide financial assistance to qualified Texas homeowners and renters who meet the low-income requirements. The programs initially set to close September 30<sup>th</sup> have been extended to December 29, 2023. Eligible expenses include electricity, gas, propane, water, and wastewater fees.

Dallas Water Utilities (DWU) partnered with the State of Texas and Dallas County on the programs administered by the Texas Department of Housing and Community Affairs (TDHCA). The State of Texas launched Texas Utility Help for low-income homeowners and renters to apply for financial assistance for utility bills under these programs. Texas Utility Help began accepting applications in July 2022. Customers may apply for these programs at <a href="texasutilityhelp.com">texasutilityhelp.com</a> or calling (855) 566-2057 or Dallas County at 214-819-1848. Assistance is available in multiple languages.

To date, DWU has received funding assistance for over 2,900 customers. Qualified customer accounts may receive payments up to the total amount due to avoid disconnection, to reconnect service or to pay a current or future bill.

Dallas Water Utilities (DWU) continues to encourage customers to call DWU Customer Service at 214-651-1441 Monday through Friday from 8 a.m. to 5 p.m. to set up a payment plan to avoid late fees and water disconnection. Staff is available to assist DWU customers with developing a payment plan that fits their budget. Our goal is to help customers to maintain this essential service and help in any way possible during this period of hot temperatures and low precipitation.

Kimberly Bizor Tolbert Deputy City Manager

T.C. Broadnax, City Manager
Tammy Palomino, Interim City Attorney
Mark Swann, City Auditor
Bilierae Johnson, City Secretary
Preston Robinson, Administrative Judge
Jon Fortune, Deputy City Manager

c:

Majed A. Al-Ghafry, Assistant City Manager
M. Elizabeth (Liz) Cedillo-Pereira, Assistant City Manager
Dr. Robert Perez, Assistant City Manager
Carl Simpson, Assistant City Manager
Jack Ireland, Chief Financial Officer
Genesis D. Gavino, Chief of Staff to the City Manager
Directors and Assistant Directors