## Memorandum



**DATE January 11, 2019** 

TO Honorable Mayor and Members of the City Council

## SUBJECT Dallas Animal Services' Milestone Month of December 2018

December 2018 marked a historic month for Dallas Animal Services from both, a public safety and lifesaving/caregiving perspective. The primary focus of the department is to keep Dallas safe by reducing the number of loose dogs in the community. To that end, DAS is pleased to report that in the month of December 2018 the department recorded an all-time high in the number of loose dog impoundments through our field services division (2,110). This measure exceeds the department's previous historic high of 1,875, set in 2008, by more than 12% and affirms the department's commitment to public safety.

Equally exciting is the record 91.3% live release rate Dallas Animal Services was able to achieve from a caregiving capacity in December 2018. This live release rate is a historic high-water mark for the City and is the byproduct of a year-over-year 16% growth in adoptions, 44% growth in fosters, and a 45% growth in our success rate of returning loose dogs back to their original owners.

Dallas Animal Services still has many opportunities to improve and we look forward to endeavoring in that effort for the remainder of FY19. To keep City Council abreast of our progress, we have attached our 1<sup>st</sup> Quarter Performance Dashboard for FY19.

If you have any questions, please contact Edward Jamison, Director of Dallas Animal Services.

Nadia Chandler Hardy

Assistant City Manager and Chief Resilience Officer

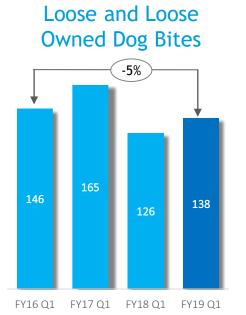
c: T.C. Broadnax, City Manager
Chris Caso, City Attorney (I)
Carol A. Smith, City Auditor (I)
Bilierae Johnson, City Secretary
Preston Robinson, Administrative Judge
Kimberly Bizor Tolbert, Chief of Staff to the City Manager

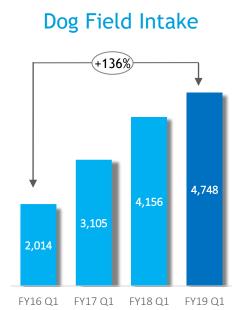
Majed A. Al-Ghafry, Assistant City Manager Jon Fortune, Assistant City Manager Joey Zapata, Assistant City Manager M. Elizabeth Reich, Chief Financial Officer Directors and Assistant Directors

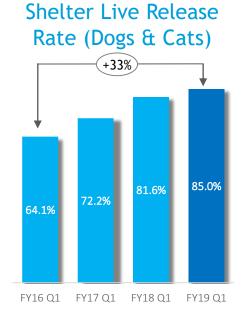
## FY19 Q1- DAS Performance Dashboard

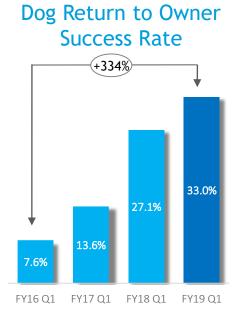
As of 1/10/19











DAS' FY19 Q1 Service Requests	Count:	% of Total
Loose - Loose Stray	2,312	18%
Loose - Loose Owned	1,390	11%
Loose - Loose Aggressive	1,327	10%
Loose - Safety Obstruction on Roadway	934	7%
Vaccine	767	6%
Sick or Injured	705	6%
Welfare Check	626	5%
Spay/Neuter	594	5%
Critical Medical	472	4%
Stray - Confined Animal	445	3%
Noisy/Barking	428	3%
Aggressive Pack Activity	388	3%
Owner Surrender	288	2%
Other	2,054	17%
Total	12.730	100%

