Memorandum



DATE May 22, 2020

CITY OF DALLAS

^{TO} Honorable Mayor and Members of the City Council

SUBJECT Responses to Council Questions from the May 6, 2020 Budget Briefing

Thank you for your questions regarding the May 6 briefing on the Coronavirus Impact on the FY 2019-20 Budget. Below are responses to the remaining questions asked during the meeting.

1. Provide list of all consultant contracts and amounts paid over the last three years and that will continue in FY 2019-20 and FY 2020-21.

Response: Consultant contracts from the prior three years are attached. Historically, the City's contract management process has been largely decentralized. We have provided a list that we believe to be comprehensive but may be missing some contracts due to the manual process required to compile the data. The Office of Procurement is working with departments to ensure that the future state of the City's contract management process includes a single centralized system to store all contracts.

2. Can Aviation "lend" money to the General Fund?

Response: As a general proposition, the use of airport revenues for matters other than the capital or operating costs of the airport that are directly and substantially related to operation and support of the airport system is referred to by the FAA as "revenue diversion." Such diversion is generally unlawful and prohibited and could potentially cause a violation of current grant assurances.

The current provisions restricting the use of airport revenue are found at 49 U.S.C. §§ 47107(b) and 49 U.S.C 47133. Section 47107(b) requires prior to approval of a project grant application for airport development, to obtain written assurances regarding the use of airport revenue and state and local taxes on aviation fuel. Section 47107(b)(1) requires the airport owner or operator to provide assurances that local taxes on aviation fuel (except taxes in effect on December 30, 1987) and the revenues generated by a public airport will be expended for the capital or operating costs of— a. The airport; b. The local airport system; or c. Other local facilities owned or operated by the airport owner or operator and directly and substantially related to the air transportation of passengers or property.

DATE May 22, 2020 SUBJECT Responses to Council Questions from May 6, 2020 Budget Briefing PAGE 2 of 3

3. For all new offices created over the last three years provide org chart, number of positions, and salaries for each.

Response: On Friday, May 15, we provided a response to a question asked during the May 6 budget briefing regarding offices/departments added over the last three years. After the briefing, we were asked to also provide the org chart, number of positions, and salaries for new offices/departments. Based on a comparison of the FY 2016-17 budget to the FY 2019-20 budget, the table below identifies offices that have been created within the past three years. For each one that is <u>new</u>, we have attached the org charts, positions, and salaries.

| General Fund |
|--|
| Dallas Animal Services – Split from Code Compliance |
| EMS Compliance – Consolidated into City Controller's Office |
| Internal Control Task Force - Consolidated into City Controller's |
| Office |
| Office of Business Diversity - Split from Business Development and |
| Procurement Services |
| Office of Community Care – Split from Housing |
| Office of Community Police Oversight – New |
| Office of Equity – New |
| Office of Historic Preservation – Split from Sustainable Development |
| and Construction |
| Office of Homeless Solutions – Split from Housing |
| Office of Innovation – Expanded former Center for Performance |
| Excellence |
| Office of Integrated Public Safety Solutions – New |
| Office of Resilience – New |
| Office of Welcoming Communities and Immigrant Affairs – New |
| Transportation – Split from Mobility and Streets Services |
| Trinity Watershed Management – Consolidated into Dallas Water |
| Utilities |
| Internal Service and Other Funds |
| Equipment and Fleet Management – Split from Equipment and |
| Building Services |
| Office of the Bond Program – New |

DATE May 22, 2020 SUBJECT Responses to Council Questions from May 6, 2020 Budget Briefing PAGE 3 of 3

4. When will Code Compliance staff return to working on typical workload and code issues rather than working on COVID related enforcement?

Response: As of May 18, Code Compliance has transitioned to a plan of 50 percent COVID-19 related educational outreach and enforcement efforts and 50 percent neighborhood code enforcement. The executive management team continues to remind field staff to be flexible due to the dynamic nature of the changes brought about by the COVID-19 pandemic and the ever-present necessity of keeping our neighborhoods clean and safe. We have and will continue to deploy staff based on the most current information and concerns from the City Manager's Office, City Council, Dallas County, Governor Abbott, and the residents of Dallas.

Please let me know if you have additional questions.

M. Elifabeth Reich

M. Elizabeth Reich Chief Financial Officer

[Attachments]

C:

T.C. Broadnax, City Manager Chris Caso, City Attorney Mark Swann, City Auditor Bilierae Johnson, City Secretary Preston Robinson, Administrative Judge Kimberly Bizor Tolbert, Chief of Staff to the City Manager Majed A. Al-Ghafry, Assistant City Manager Jon Fortune, Assistant City Manager

Joey Zapata, Assistant City Manager Nadia Chandler Hardy, Assistant City Manager Dr. Eric A. Johnson, Chief of Economic Development and Neighborhood Services Laila Alequresh, Chief Innovation Officer M. Elizabeth (Liz) Cedillo-Pereira, Chief of Equity and Inclusion Directors and Assistant Directors

City of Dallas Consultant Contracts

| | | | | Effective I | Effective End | | | Order total amt by | Expended |
|------|--|----------------------|---|-------------|---------------|---|---|--------------------|---------------|
| Dept | Vendor Legal Name | Document Name | Description | Begin Date | Date | Order total amt | Expended amt | vendor | Amt by Vendor |
| | | Homeward Bound, Inc | | | | | | | |
| ATT | HOMEWARD BOUND INC | Downtown Night Court | Professional Services contract\$15,000.00 | 10/1/2019 | 9/30/2020 | \$0.00 | \$0.00 | \$0.00 | \$0.00 |
| | | | | | | + | | | |
| ATT | Ciolino, Pritchett & Onstott, LLC | | Expert Witness and others | 1/24/2018 | | \$34,640.00 | \$2,651.89 | | |
| ATT | Craig R. Miller | | Expert Witness and others | 4/3/2018 | | \$25,000.00 | \$13,725.00 | | |
| ATT | Craig R. Miller | | Expert Witness and others | 8/2/2018 | | \$25,000.00 | \$3,075.00 | | |
| ATT | CRRG. INC. | | Expert Witness and others | 12/2/2016 | | \$50.000.00 | \$49,990,94 | | |
| ATT | Exam Works, Inc. | | Expert Witness and others | 7/22/2013 | | \$150,000.00 | \$148,963.16 | | |
| ATT | FT! Consulting, Inc. | | Expert Witness and others | 7/13/2016 | | \$128,620.00 | \$128,543.02 | | |
| ATT | Garrett Group LLC | | Expert Witness and others | 2/1/2017 | | \$48,000.00 | \$28,525.00 | | |
| ATT | Goodenough & Associates | | Expert Witness and others | 2/18/2010 | | \$5,000.00 | \$3,469.89 | | |
| ATT | Herrera & Boyle PLLC | | Expert Witness and others | 12/31/2015 | | \$125,000.00 | \$114,506.06 | | |
| | Jessica Lockhart dba Fairview | | | | | * · _ • , • • • • • • | * · · · , · · · · · · · · · · · · · · · · · · | | |
| ATT | Behavior Associates LLC | | Expert Witness and others | 10/19/2018 | | \$1,000.00 | \$380.00 | | |
| ATT | Julia Whaley & Associates | | Expert Witness and others | 11/19/2015 | | \$10,000.00 | \$9,506.15 | | |
| ATT | Paul Hornsby & Company | | Expert Witness and others | 1/31/2013 | | \$45,000.00 | \$41,777.21 | | |
| ATT | Resolve Utility Consulting | | Expert Witness and others | 2/1/2017 | | \$45,000.00 | \$41,850.00 | | |
| ATT | Richard N. Ernest | | Expert Witness and others | 6/14/2018 | | \$25,000.00 | \$23,140.00 | | |
| ATT | Rimkus Consulting | | Expert Witness and others | 5/16/2014 | | \$50,000.00 | \$44,859.50 | | |
| ATT | Riverbend Engineering, LLC | | Expert Witness and others | 5/20/2016 | | \$50,000.00 | \$26,235.38 | | |
| ATT | RUHTER & REYNOLDS | | Expert Witness and others | 7/10/2017 | | \$25,000.00 | \$2,370.00 | | |
| ATT | Ruhter & Reynolds, Inc. | | Expert Witness and others | 9/14/2016 | | \$25,000.00 | \$9,374.68 | | |
| ATT | Ruhter & Reynolds, Inc. | | Expert Witness and others | 1/2/2019 | | \$25,000.00 | \$5,792.75 | | |
| ATT | Ruhter & Reynolds, Inc. | | Expert Witness and others | 3/15/2010 | | \$5,000.00 | \$2,750.69 | | |
| ATT | Ryder Scott Company, L.P. | | Expert Witness and others | 10/16/2013 | | \$50,000.00 | \$11,078.01 | | |
| ATT | Steven D. Ashley | | Expert Witness and others | 6/20/2018 | | \$25,000.00 | \$15,248.41 | | |
| ATT | Steven D. Ashley | | Expert Witness and others | 9/14/2016 | | \$27,412.20 | \$27,304.60 | | |
| ATT | The Wolfe Group LLC | | Expert Witness and others | 12/2/2016 | | \$15,000.00 | \$14,943.75 | | |
| | Barnes & Thornburg LLP - | | | | | * · • , • • • • • • • • • • • • • • • • • • • | + · · ,• · • • | | |
| ATT | Councilman Kingston | | Outside Counsel | | | \$30,000.00 | \$26,201.80 | | |
| | Best Best & Krieger LLP - Cable | | | | | , | | | |
| ATT | Communications Act 1984 | | Outside Counsel | | | \$10,000.00 | \$0.00 | | |
| | Best Best & Krieger LLP - Small | | | | | · · /· · · · | | | |
| ATT | Cell Deployment | | Outside Counsel | | | \$15,000.00 | \$15,000.00 | | |
| | Bickerstaff Heath Delgado Acosta | 1 | | | | , ,, | | | |
| ATT | LLP - SB1004 | | Outside Counsel | | | \$180,000.00 | \$176,840.52 | | |
| | Boyle & Lowry LLP - City of Dallas | s' | | | | ,, | | | |
| ATT | Code of Ethics | | Outside Counsel | | | \$7,500.00 | \$7,500.00 | | |
| | | | | | | ,, | , , | | |
| ATT | Bradley Arant Boult Cummings LL | a- | Outside Counsel | | | \$194,811.84 | \$41,396.04 | | |
| ATT | Brown & Hofmeister | | Outside Counsel | | | \$175,000.00 | \$79,406.81 | | |
| ATT | Brown & Hofmeister | | Outside Counsel | | | \$50,000.00 | \$37,575.74 | | |
| ATT | Brown & Hofmeister | | Outside Counsel | | | \$50,000.00 | \$13,596.04 | | |
| | Brown & Hofmeister - Jim's Car | | | | | + 30,000.00 | + . 0,000.01 | | |
| ATT | Wash | | Outside Counsel | | | \$70,000.00 | \$66,711.65 | | |
| | Brown & Hofmeister - Dallas Fair | | | | | ÷: 0,000.000 | ÷20,00 | | |
| ATT | Housing | | Outside Counsel | | | \$25.000.00 | \$9.159.00 | | |
| | ······································ | | | | | +20,000.00 | \$5,150.00 | | |

| | | | | Effective | Effective End | | | Order total amt by | Expended |
|------------|-------------------------------------|------------------------------------|-------------|------------|---------------|-----------------------------|-----------------------------|--------------------|---------------|
| Dept | Vendor Legal Name | Document Name | Description | Begin Date | Date | Order total amt | Expended amt | vendor | Amt by Vendor |
| ATT | Brown & Hofmeister LLp - K.Felder | Outside Counsel | | | | \$2,500.00 | \$1,170.56 | | |
| | Brown & Hofmeister LLp- | | | | | +_, | <i> </i> | | |
| ATT | Dissolution Committee | Outside Counsel | | | | \$5,000.00 | \$3,227.41 | | |
| ATT | Carter Arnett PLLC | Outside Counsel | | | | \$106,000.00 | \$105,375.42 | | |
| ATT | Carter Arnett PLLC | Outside Counsel | | | | \$5,000.00 | \$3,710.00 | | |
| | Carter Scholer Arnett Hamada & | | | | | | | | |
| ATT | Mockler PLLC - C. Thomas | Outside Counsel | | | | \$10,000.00 | \$5,729.12 | | |
| | Carter Scholer Arnett Hamada & | | | | | | | | |
| ATT | Mockler PLLC - Felder | Outside Counsel | | | | \$5,000.00 | \$4,520.00 | | |
| | Carter Scholer Arnett Hamada & | | | | | | | | |
| ATT | Mockler PLLC - Felder | Outside Counsel | | | | \$5,000.00 | \$3,650.00 | | |
| | Carter Scholer, Arnet Hamada & | | | | | | | | |
| ATT | Mockler PLLC | Outside Counsel | | | | \$1,575,000.00 | \$1,457,066.13 | | |
| | Ciolino, Pritchett & Onstott, LLC - | | | | | *••••••••••••• | *0 054 00 | | |
| ATT | A. Jenkins | Outside Counsel | | | | \$34,640.00 | \$2,651.89 | | |
| ATT | DL Piper LLp | Outside Counsel | | | | \$25,000.00 | \$9,200.22 | | |
| ATT | Fanning Harper Martinson Brandt | Outside Counsel Outside Counsel | | | | \$825,000.00 | \$750,209.77 | | |
| ATT ATT | Hankinson LLP Hankinson LLP | Outside Coursel | | | | \$20,000.00 \$715,000.00 | \$15,165.00 \$641,463.91 | | |
| ATT | Herrera & Boyle PLLC | Outside Coursel | | | | \$715,000.00 | \$114,506.06 | | |
| ATT | | Outside Courisei | | | | \$125,000.00 | φ114,500.00 | | |
| | James M. McCormack, Attorney & | | | | | | | | |
| ATT | Counselor at Law-grievance matter | Outside Counsel | | | | \$12,500.00 | \$10,750.00 | | |
| ATT | Law Office of Mark Goldstucker | Outside Coursel | | | | \$50,000.00 | \$15,720.00 | | |
| ATT | Law Office of Mark Goldstucker | Outside Coursel | | | | \$50,000.00 | \$13,720.00 | | |
| ATT | Law Office of Mark Goldstucker | Outside Coursel | | | | \$50,000.00 | \$21,425.00 | | |
| ATT | Law Office of Mark Goldstucker | Outside Counsel | | | | \$50,000.00 | \$20,750.00 | | |
| ATT | Law Office of Mark Goldstucker | Outside Counsel | | | | \$50,000.00 | φ20,730.00 | | |
| | Law Offices of William W. Krueger | Guiside Gourisei | | | | ψ50,000.00 | | | |
| ATT | III, PC | Outside Counsel | | | | \$200,000.00 | \$81,990.40 | | |
| 7.11 | Matthews, Shiels, Knott, Eden | | | | | φ200,000.00 | φ01,000.40 | | |
| ATT | Davis & Beanland LLp | Outside Counsel | | | | \$50,000.00 | \$2,003.25 | | |
| ATT | McKool Smith PC | Outside Counsel | | | | \$50,000.00 | \$50,000.00 | | |
| ATT | Moses, Palmer & Howell LLP | Outside Counsel | | | | \$1,175,000.00 | \$1,031,274.88 | | |
| | Mounce, Gree, Myers, Safi, Paxson | | | | | +.,, | Ţ., | | |
| ATT | & Galatzan | Outside Counsel | | | | \$50,000.00 | \$33,700.13 | | |
| | Mounce, Gree, Myers, Safi, Paxson | | | | | | , | | |
| ATT | & Galatzan | Outside Counsel | | | | \$35,000.00 | \$5,679.22 | | |
| | Mounce, Gree, Myers, Safi, Paxson | | | | | | | | |
| ATT | & Galatzan | Outside Counsel | | | | \$35,000.00 | \$25,075.33 | | |
| | Mounce, Gree, Myers, Safi, Paxson | | | | | | | | |
| ATT | & Galatzan | Outside Counsel | | | | \$35,000.00 | \$28,081.38 | | |
| | Mounce, Gree, Myers, Safi, Paxson | | | | | | | | |
| ATT | & Galatzan | Outside Counsel | | | | \$50,000.00 | \$49,463.73 | | |
| | Mounce, Gree, Myers, Safi, Paxson | | | | | | | | |
| ATT | & Galatzan | Outside Counsel | | | | \$25,000.00 | \$0.00 | | |
| | Mounce, Gree, Myers, Safi, Paxson | | | | | | | | |
| ATT | & Galatzan | Outside Counsel | | | | \$25,000.00 | \$13,189.44 | | |
| | Mounce, Gree, Myers, Safi, Paxson | | | | | | | | |
| ATT | & Galatzan | Outside Counsel | | | | \$50,000.00 | \$15,309.50 | | |
| ATT | Nickelson Law Firm | Outside Counsel | | | | \$25,000.00 | \$5,600.00 | | |

| | | | | Effective | Effective End | | | Order total amt by | Expended |
|------------|--|---|--|------------|---------------|-----------------------------|--|----------------------|---------------------------|
| Dept | Vendor Legal Name | Document Name | Description | Begin Date | Date | Order total amt | Expended amt | vendor | Amt by Vendor |
| ATT | Norman J. Gordon | | Outside Counsel | | | \$40,000.00 | \$23,078.13 | | |
| ATT | Norman J. Gordon | | Outside Counsel | | | \$50,000.00 | \$29,347.63 | | |
| | Norman J. gordon - Atmos Mid-Tex | < | | | | | | | |
| | Division's Appeal to the Railroad | | | | | | | | |
| | Commission of City's council | | | | | | | | |
| ATT | decision on the DARR | | Outside Counsel | | | \$50,000.00 | \$29,347.63 | | |
| | Ogletree, Deakins, Nash, Smoak 8 | L Contraction of the second | | | | | | | |
| ATT | Stewart PC | | Outside Counsel | | | \$250,000.00 | \$156,748.56 | | |
| A TT | Ogletree, Deakins, Nash, Smoak & | L. C. | Outside Osennad | | | #05 000 00 | #04 450 70 | | |
| ATT | Stewart PC | | Outside Counsel | | | \$25,000.00 | \$24,459.72 | | |
| | Ogletree, Deakins, Nash, Smoak & | L Contraction of the second | | | | | | | |
| ATT | Stewart PC-City Wage Overpayment Policies | | Outside Counsel | | | \$25,000.00 | \$13,269.00 | | |
| ATT | Sayles Werbner | | Outside Counsel | | | \$1,850,000.00 | \$1,655,188.16 | | |
| ATT | Squire Patton Boggs LLP - K. | | | | | \$1,030,000.00 | φ1,055,100.10 | | |
| ATT | Felder | | Outside Counsel | | | \$8,561.32 | \$8,561.32 | | |
| , | Squire Patton Boggs LLP - Welch | | | | | \$0,001.0 <u>2</u> | φ0,001.0 <u>2</u> | | |
| ATT | v. Hughes | | Outside Counsel | | | \$4,500.00 | \$4.465.00 | | |
| ATT | Squire Patton Boggs LLP | | Outside Counsel | | | \$3,420.00 | \$3,420.00 | | |
| ATT | Walker Bright | | Outside Counsel | | | \$135,000.00 | \$66,456.23 | | |
| ATT | Walker Bright | | Outside Counsel | | | \$50,000.00 | \$24,789.67 | | |
| ATT | Walker Bright | | Outside Counsel | | | \$150,000.00 | \$22,915.00 | | |
| | Weiss Serota Helfman Cole & | | | | | | | | |
| ATT | Bierman PL | | Outside Counsel | | | \$50,000.00 | \$45,190.01 | | |
| ATT | White & Wiggins | | Outside Counsel | | | \$355,000.00 | \$319,574.65 | | |
| | White & Wiggins LLP - D. Payton, | | | | | A- - - - - - - - - - | * (* * * | | |
| ATT | Landmark Commission | | Outside Counsel | | 10/04/004/7 | \$5,000.00 | \$4,890.00 | <u> </u> | <u> </u> |
| AVI | Ruby Canyon Engineering Inc | Ruby Canyon Engineering Inc | Airport Carbon Accreditation Program for DAL | 2/28/2017 | 12/31/2017 | \$8,750.00 | \$8,750.00 | \$8,750.00 | \$8,750.00 |
| AVI | UNISON CONSULTING, INC. | MASC AVIUNISON | Airport Financial and Management Consulting Services | 1/1/2016 | 12/31/2019 | \$24,848.25 | \$24,848.25 | \$24,848.25 | \$24,848.25 |
| AVI | UNISON CONSULTING, INC. | MASC AVIONISON | Aliport i mancial and management consulting Services | 1/1/2010 | 12/31/2019 | φ24,040.23 | φ24,040.2J | φ24,040.2J | φ24,040.2J |
| AVI | UNISON CONSULTING, INC. | MASC AVIUNISON | Airport Financial and Management Consulting Services | 1/1/2016 | 7/10/2019 | \$250,832.18 | \$250,832.18 | \$250,832.18 | \$250,832.18 |
| AVI | ROCKET RED, LTD. | ROCKET RED | COMMUNICATIONS MARKETING SERVICES | 1/24/2017 | | \$156,228.54 | \$156,228.54 | \$156,228.54 | \$156,228.54 |
| | | | Planning Study for Architectural Services @ Dallas | | | ¢:00,22010 1 | ¢:00,220.01 | ¢.00,220101 | ¢.00,220101 |
| AVI | CORGAN ASSOCIATES, INC. | Corgan Associates Inc | LoveField | 1/1/2017 | 10/10/2018 | \$46,257.04 | \$46,257.04 | \$46,257.04 | \$46,257.04 |
| | | 5 | | | | . , | | · · · | |
| AVI | M S BENBOW AND ASSOCIATES | MS Benbow & Associates | Specialty Consulting and Professional Services | 1/13/2016 | 1/13/2018 | \$989,750.00 | \$989,750.00 | \$989,750.00 | \$989,750.00 |
| AVI | Revision Inc | Revision Inc | Consulting Service for IT Organizational | | | | | | |
| | | | | | | | | | |
| AVI | EL CREATIVE ^ | EL Creative Inc. | AA w/service contract for Commemorative Book for DAL | 6/23/2016 | | \$28,000.00 | \$28,000.00 | \$28,000.00 | \$28,000.00 |
| AVI | Alpha Business Images | Marketing | Marketing | 6/26/2019 | | \$411,405.00 | A 4 - 400 C - | A / = / A A = - | A 4 - 400 C - |
| AVI | NueBridge | Consultant | Consulting Contract | 5/15/2018 | | \$45,199.88 | \$45,199.88 | \$45,199.88 | \$45,199.88 |
| AVI | Airport Business Solution | Consultant | DEA Consultant | 5/15/2018 | | \$25,000.00 | \$12,500.00 | \$12,500.00 | \$25,000.00 |
| AVI | Revision DDJ Professional | Consultant | IT Organization AVI EDU/Workforce | 1/9/2020 | | \$49,000.00 | \$49,000.00 | \$0.00 | \$49,000.00 \$2,950.00 |
| AVI AVI | M S Benbow | | Telecom Consultant | 1/27/2020 | | \$49,500.00 \$48,000.00 | \$10,000.00 \$48,000.00 | \$7,050.00 \$0.00 | \$2,950.00 |
| BMS | HUNTON & WILLIAMS LLP | Hunton & Williams-DPFP | professional services \$50,000 | 1/11/2017 | | \$48,000.00 | \$50,000.00 | \$50,000.00 | \$50,000.00 |
| BMS | Crowe, LLP | Professional services contract | | 9/3/2019 | | \$49,600.00 | \$35,650.00 | ψ30,000.00 | φ00,000.00 |
| 51115 | C. CHO, ELI | Economic Anlaysis, Forecasting, and | | 5,6,2010 | 0,00/2020 | φ r0,000.00 | <i>\\\\\\\\\\\\\\\\\\\\\\\\\\\\\\\\\\\\\</i> | | |
| BMS | Dearman Analytics, LLC | Research Services | 43705 | 8/29/2023 | 1/3/2541 | | | | |
| BMS | ETC Institute | Community Survey | | 10/1/2019 | | \$46,677.00 | | | |
| BMS | MGT of America Consulting, LLC | | Fee Study | 10/1/2018 | | \$35,625.00 | | | |
| | 0, - | | | | | | | | |

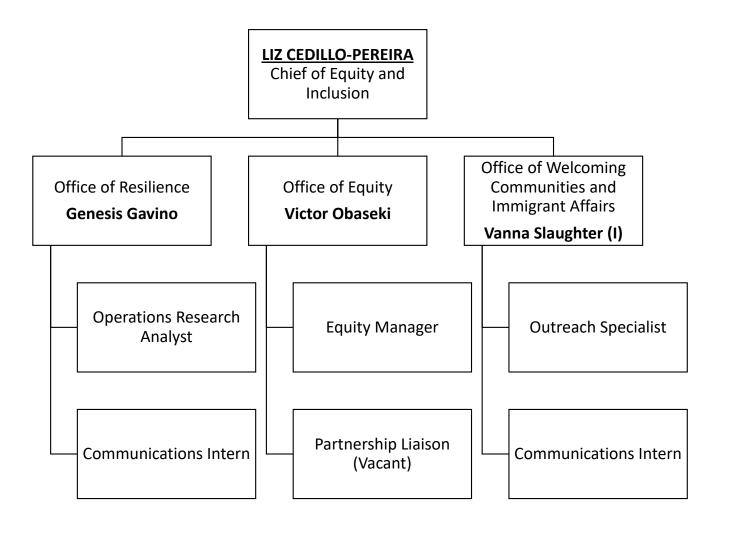
| | | | | | Effective End | | | Order total amt by | Expended |
|------|-----------------------------------|--------------------------------------|---|------------|---------------|--|---|-----------------------|----------------|
| Dept | Vendor Legal Name | Document Name | Description | Begin Date | Date | | Expended amt | vendor | Amt by Vendor |
| BMS | Matrix Consulting Group, Ltd | | Cost Allocation Plan | 10/1/2018 | 9/30/2019 | \$15,000.00 | | | |
| | | | Authorize payment to Charles Gojer & Associates for | | | | | | |
| | | Southwest Transfer Station - Charles | emergency investigation of the structural integrity at the | | | | | | |
| BSD | CHARLES GOJER & ASSOC ^ | Gojer & Assoc. | Southwest Transfer Station. | 3/1/2020 | 9/30/2020 | \$1,800.00 \$ | | \$1,800.00 \$ | |
| BSD | Kleinfelder, Inc. | MA POM BPZ1424 - EBS | Non-Engineering & Environmental Services | 9/21/2016 | 9/20/2020 | \$939,760.35 | \$668,097.63 | \$87,728.90 | \$11,440.90 |
| | Aptim Environmental & | | | 0/04/0040 | 0.000.0000 | * ~~~ 7 ~~ ~ | * ~~~~~~~~~~~~~~~~~~~~~~~~~~~~~~~~~~~~ | | |
| BSD | Infrastructure, Inc. | MA POM BPZ1424 - EBS | Non-Engineering & Environmental Services | 9/21/2016 | 9/20/2020 | \$939,760.35 | \$668,097.63 | \$131,407.00 \$ | |
| 000 | | Delette MACO | Deloitte Consulting, LLP actuarial services related to | 4/4/0047 | 0/00/0040 | ¢ 400 705 00 | ¢ 400 705 00 | \$ 400 7 05 00 | ¢ 400 705 00 |
| CCO | DELOITTE CONSULTING LLP | Deloitte MASC | DPFP | 1/1/2017 | 6/30/2018 | \$426,765.00 | \$426,765.00 | \$426,765.00 | \$426,765.00 |
| | | | External audit service contract - for annual audit services | | | | | | |
| ссо | Fitch & Associates, LLC | Administration Action No. 18-185791 | of EMS claims submitted to federal health care programs | 4/1/2018 | 4/1/2020 | \$22,450.00 | | | |
| 000 | FILCH & ASSOCIATES, LLC | Administration Action No. 16-165791 | External audit service contract – this service is required | 4/1/2010 | 4/1/2020 | φzz,450.00 | | | |
| ссо | Grant Thornton, LLP | BKZ1517 – Resolution No. 15-1046 | by the City Code and state law | 6/10/2015 | 6/30/2020 | \$4,459,678.00 | \$4,422,618.00 | | |
| 000 | Grant Moniton, EE | Consultant contract for professional | Co-Financial Advisors: Obligations secured by designated | 0/10/2013 | 0/30/2020 | ψ+,+39,070.00 | φ4,422,010.00 | | |
| ссо | Hilltop Securities Inc. | financial advisory services | enterprise revenues | 11/1/2016 | 10/31/2021 | \$75,000.00 | \$0.00 | \$0.00 | \$0.00 |
| 000 | | Consultant contract for professional | Financial Advisors: Obligations secured by governmental | 11/1/2010 | 10/01/2021 | <i><i><i>ψ1</i>0,000.00</i></i> | φ0.00 | φ0.00 | φ0.00 |
| ссо | PFM Financial Advisors LLC | financial advisory services | fund revenues | 11/1/2016 | 10/31/2021 | \$375,000.00 | \$0.00 | \$0.00 | \$0.00 |
| 000 | | Consultant contract for professional | Co-Financial Advisors: Obligations secured by designated | 11/1/2010 | 10/0 1/2021 | | | φ0.00 | |
| ссо | ESTRADA HINOJOSA & CO INC | financial advisory services | enterprise revenues | 11/1/2016 | 10/31/2021 | \$50,000.00 | \$0.00 | \$0.00 | \$0.00 |
| | First Southwest Asset | | Consultant to provide arbitrage rebate calculation and | | 10/01/2021 | <i><i><i>ϕ ϕ ϕ ϕ ϕ ϕ ϕ ϕ ϕ ϕ</i></i></i> | \$0100 | çoloo | <i></i> |
| ссо | Management, LLC | Contract No. CCO-2018-000044167 | compliance services. | 11/1/2017 | 10/31/2022 | \$95,000.00 | \$39,900.00 | \$39,900.00 | \$39,900.00 |
| | TEXAS A&M ENGINEERING | | | | | +, | +, | +, | +, |
| CCS | EXTENSION SERVICE- TEEX | TEEX - VC0000004488 | 3454 - Basic Code Enforcement Training | 3/1/2018 | 12/31/2020 | \$42,335.00 | \$42,335.00 | \$42,335.00 | \$42,335.00 |
| CCS | Breaking the Chain | Leadership Training CCS | 3-Day Interactive Leadership Training | 10/31/2019 | 9/30/2020 | \$21,948.40 | , , | \$21,948.40 | , , |
| CCS | Jeffrey Lewis Hurt | Leadership Training CCS | *10-45 minute Interactive Workshop Course | 2/17/2020 | 9/30/2020 | \$8,000.00 | | \$8,000.00 | |
| | | Learning Course & Materials (Nicole | | | | | | | |
| CCS | National Safety Council | Myers) | DDC 10th Ed - Instructor Resource Kit w/USB | 1/21/2020 | 2/6/2020 | \$1,615.33 | \$1,615.33 | \$1,615.33 | \$1,615.33 |
| CTS | True North Consultant | | Security Assessment | | | \$111,850.00 | \$0.00 | \$0.00 | \$0.00 |
| CTS | ThinkScale | | Culture Assessment | 8/1/2019 | 11/30/2019 | \$14,937.00 | \$14,937.00 | \$0.00 | \$0.00 |
| | INDUSTRIAL ORGANIZATIONAL | Consulting Fire Battalion Chief | Professional services and expenses related to Fire BC | | | | | | |
| CVS | SOLUTIONS, INC. | Assessment Center | AC | 3/1/2017 | 9/30/2017 | \$22,840.00 | \$22,840.00 | \$22,840.00 | \$22,840.00 |
| | | | | | | | | | |
| CVS | Convectus Solutions LLC | Consulting and Training | Professional Services to assist CVS with hiring process | 4/1/2017 | 6/30/2019 | \$7,700.00 | \$7,700.00 | \$7,700.00 | \$7,700.00 |
| | | | | | | | | 6% of the ASPP | |
| DFD | Public Consulting Group | BKZ1903 | Ambulance Supplemental Payment Program | 2/13/2019 | 2/12/2022 | \$411,862.26 pa | | Payment | \$411,862.26 |
| DFD | Fitch & Assiciates | DFD-2020-000L2829 | EMS Consulting Services | 2/19/2020 | 4/30/2020 | \$0.00 | \$13,200.00 | \$13,200.00 | \$4,400.00 |
| | KIMLEY-HORN AND | | | | | | | | |
| DPD | ASSOCIATES INC | Parking System Financial Plan | Consultant Services for Parking System Financial Plan | 1/1/2017 | 3/31/2018 | \$0.00 | \$0.00 | \$0.00 | \$0.00 |
| | | Meter Operation and Parking | | | | | | | |
| DPD | Dixon Resources Unlimited | Management Information Systems m | Consultant Services for post award implementation | 7/11/2016 | 9/30/2018 | \$41,103.37 | \$41,103.37 | \$41,103.37 | \$41,103.37 |
| | KIMLEY-HORN AND | | | | | * • • • • | * • • • • | * ••••• | * ••••• |
| DPD | ASSOCIATES INC | Parking Advisory Group | Consultant to provide Technical Support to DPD | 1/1/2017 | 3/31/2018 | \$0.00 | \$0.00 | \$0.00 | \$0.00 |
| DPD | Del Carmen Consulting, LLC | | Consulting Services for DPD Racial Profiling Study | 10/7/2019 | 12/31/2020 | \$24,500.00 | \$24,500.00 | \$24,500.00 | \$24,500.00 |
| | KDMCLLD | Contract # DPD-2018-00007901 - | Uniforma Chaffin a Chudu | 44/00/0040 | 44/07/0000 | ¢500.000.00 | | | ¢500.000.00 |
| DPD | KPMG LLP | DPD Staffing Analysis | Uniform Staffing Study | 11/28/2018 | 11/27/2020 | \$500,000.00 | \$500,000.00 | \$500,000.00 | \$500,000.00 |
| | Austin CSL LLC | | Customer Journey Mapping Sessions for 311 implementation project | 12/10/2017 | 10/17/0010 | ¢25,220,00 | ¢25 220 00 | ¢25,200,00 | ¢25,220,00 |
| DSV | Austin CSI, LLC BLACK & VEATCH | | Consulting Contract for P25 Trunked Radio Network | 12/18/2017 | 12/17/2018 | \$25,220.00 | \$25,220.00 | \$25,200.00 | \$25,220.00 |
| DSV | CORPORATION | | System | 12/9/2015 | 12/12/2020 | ¢2 87/ 101 72 | \$2 061 552 52 | \$2 87/ 101 72 | \$2 061 552 52 |
| 037 | CORPORATION | | Enterprise Work and Asset Management (EWAMS) | 12/9/2013 | 12/12/2020 | \$2,874,101.73 | \$2,061,553.53 | \$2,874,101.73 | \$2,061,553.53 |
| DSV | BRIO SERVICES, LLC | | Program Phase 1 | 1/30/2017 | 4/2/2021 | \$4,367,999.00 | \$3,022,008.12 | \$4,367,999.00 | \$3,022,008.12 |
| 000 | DIVIO OFICIOLO, LEO | | | 1/30/2017 | 4/2/2021 | φ4,001,000.00 | ψ0,022,000.1Z | φ+,007,333.00 | ψ0,022,000.1Z |

| | | | | Effective | Effective End | | | Order total amt by | Expended |
|------|-------------------------------------|---|--|------------|---------------|--|-----------------------------|--|---|
| Dept | Vendor Legal Name | Document Name | Description | Begin Date | Date | Order total amt | Expended amt | vendor | Amt by Vendor |
| | | | BUZ1831 - Enterprise work order and asset management | | | | | | |
| DSV | BRIO SERVICES, LLC | | system Phase 2 | 9/12/2018 | 9/11/2023 | \$6,503,686.00 | \$1,231,374.26 | \$4,100,952.00 | \$1,231,374.26 |
| DSV | DLT SOLUTIONS, LLC | | Workday Deployment Support Services | 8/28/2019 | 8/27/2020 | \$1,366,421.05 | \$998,249.84 | \$1,366,421.05 | \$998,249.84 |
| | DYNAMIC COMPUTING SERVICES | | Development of Adobe Experienced Manager (AEM) electronic Security Authorization Request (SAR) form | 10/1/2016 | 2/24/2017 | ¢20.250.00 | 00.00 | \$0.00 | ¢0,00 |
| DSV | SERVICES | | electronic Security Authorization Request (SAR) form | 10/1/2016 | 3/31/2017 | \$30,350.00 | \$0.00 | φ0.00 | \$0.00 |
| DSV | ECIFM SOLUTIONS INC. | | Enterprise Capital Project Management System Phase 1 | 1/17/2018 | 8/14/2019 | \$646,940.00 | \$588,636.00 | \$620,726.00 | \$588,636.00 |
| 201 | | | Enterprise Capital Project Management System Phase 2 | | 0,11,2010 | <i>\\\\\\\\\\\\\\\\\\\\\\\\\\\\\\\\\\\\\</i> | \$000,000100 | <i>volo</i> ,: 20.00 | <i><i><i>tccctccccccccccccc</i></i></i> |
| DSV | ECIFM SOLUTIONS INC. | | (BUZ1904) | 4/24/2019 | 4/23/2024 | \$2,169,090.00 | \$262,750.00 | \$1,892,130.00 | \$262,750.00 |
| | | | Consulting services to launch resiliency information using | | | | | | |
| DSV | ESRI INC | | ArcGIS off DIR Contract No. DIR-TSO-3446 | 9/26/2017 | 9/25/2019 | \$47,380.00 | \$46,933.84 | \$46,933.84 | \$46,933.84 |
| | | | Tririga Application Consultant for Enterprise Capital | | | | • • • • • • • • • | • • • • | • • • • • • • • • |
| DSV | IBM Corporation | | Project System | 5/21/2018 | 7/20/2018 | \$47,252.80 | \$41,775.54 | \$41,775.54 | \$41,775.54 |
| | | | Consulting consists to configure new colony tables for | | | | | | |
| DSV | iTK Technologies, LLC | | Consulting services to configure new salary tables for Police and Fire in the City's Lawson HR/Payroll system | 8/28/2019 | 8/27/2020 | \$147,700.00 | \$86,787.50 | \$147,700.00 | \$86,787.50 |
| 030 | MISSION CRITICAL PARTNERS, | | Police and File III the City's Lawson HR/Payloli System | 0/20/2019 | 0/21/2020 | \$147,700.00 | \$00,767.50 | \$147,700.00 | φου,707.30 |
| DSV | INC. | | Consultant Services for assessment of 911 call center | 3/11/2015 | 5/1/2020 | \$212,728.00 | \$186,314.14 | \$186,314.14 | \$186,314.14 |
| | Premier International Enterprises, | | Data validation services related to human resources and | 0,11,2010 | 0/ 1/2020 | <i> </i> | <i><i>ϕ</i> : c c , c :</i> | <i><i><i>ϕϕϕ</i></i></i> | <i><i><i></i></i></i> |
| DSV | Inc. | | payroll data contained in the City's systems | 4/1/2020 | 3/31/2021 | \$936,000.00 | \$512,493.75 | \$936,000.00 | \$512,493.75 |
| | | | Consulting services for telephony infrastructure E-Rate | | | | | | |
| DSV | Tel/Logic Inc. d.b.a. E-Rate Centra | | options for Dallas Library | 2/1/2019 | 1/31/2021 | \$49,000.00 | \$49,000.00 | \$49,000.00 | \$49,000.00 |
| | | | | | | | | • • • • • • • • • • • | |
| DSV | THE HARBECK COMPANY, INC. | | Communication Styles Employee Assessments | 6/1/2017 | 5/31/2018 | \$16,300.00 | \$10,337.50 | \$10,337.50 | \$10,337.50 |
| DWU | WEBB & WEBB ^ | Webb & Webb | 3 year professional services contract \$400,000.00 | 10/1/2016 | 9/30/2019 | \$161,233.73 | \$161,233.73 | \$161,233.73 | \$161,233.73 |
| | | | Provides water consumpion audits to the City's industrial, | | | | | | |
| | | | commerical and institutional cutomers to assist in the | | | | | | |
| DWU | Alan Plummer Associates, Inc | BMZ1728 | identification of potential water savings in their facilities | 11/8/2012 | 11/7/2022 | \$842,320.00 | \$538,259.00 | \$842,320.00 | \$538,259.00 |
| 20 | | 2 | Provides environmental education services related t wate | | | <i>\\\\</i> | <i>\\</i> | <i>vo</i> .12,020.00 | <i><i><i>ttttttttttttt</i></i></i> |
| | | | conservation for school-aged children in the City of Dallas | | | | | | |
| DWU | University of North Texas | BMZ1818 | and County of Dallas | 1/23/2019 | 1/22/2024 | \$2,252,475.00 | \$455,302.00 | \$2,252,475.00 | \$455,302.00 |
| | | | | | | | | | |
| | | | Consultant Contract with Alvarez & Marsal Public Sector | | | | | | |
| | | | Services, LLC for a management efficiency study of the | | | | | | |
| | Alvarez & Marsal Public Sector | Fleet Mgmt efficiency study - Alvarez & | | F/40/2040 | | ¢ 475 000 00 | ¢ 4 7 4 0 7 5 50 | ¢ 475 000 00 | ¢ 474 075 00 |
| EBS | Services LLC | Marsal | Public Works, Sanitation and Trinity Watershed Consultant contract for support on a RNG – Renewable | 5/10/2018 | | \$475,209.00 | \$474,375.53 | \$475,209.00 | \$474,375.33 |
| | | | Natural Gas Proposal/Solicitation. Would use the | | | | | | |
| | | | information from this report to launch a solicitation to | | | | | | |
| | | | generate a revenue contract and a savings on our use of | | | | | | |
| EFM | TBD | TBD | natural gas | Planned | : | >\$50,000 | | | |
| | | | Consultant contract for support of a fleet electrification | | | | | | |
| | | | plan. Would use this study to help support infrastructure | | | | | | |
| | | | planning and evaluate which function/departments can | | | | | | |
| | | | make the most efficient use of EV technology/vehicles | | | | | | |
| | | | with little to no limitations on production. This would also | | | | | | |
| EFM | ТВD | TBD | tie back to the CECAP (Comprehensive Environmental Climate Action Plan) | Planned | | >\$50,000 | | | |
| HOU | TDA Consulting Inc | TDA CONSULTING | CONSULTING SERVICES | 5/24/2017 | 8/24/2017 | \$44,000.00 | \$44,000.00 | \$44,000.00 | \$44,000.00 |
| 100 | LEGAL AID OF NORTHWEST | | | 5/24/2011 | 0/24/2017 | φ-+,000.00 | ψ ++ ,000.00 | φ-++,000.00 | φ++,000.00 |
| HOU | TEXAS | Legal Aid of Northwest Texas | Legal Services to the Homeless | 10/1/2016 | 9/30/2017 | \$16,887.00 | \$16,887.00 | \$16,887.00 | \$16,887.00 |
| - | | <u> </u> | | | | , | , | | |

| | | | | Effective | Effective End | | | Order total amt by | Expended |
|------|--------------------------------------|------------------------------------|--|------------|---------------|--------------------------------|------------------------------|--|--|
| Dept | Vendor Legal Name | Document Name | Description | Begin Date | Date | Order total amt | Expended amt | vendor | Amt by Vendor |
| | Brunk Government Relations | Brunk Government Relations | | | | | | | |
| MGT | Services | Consultant Contract | Consultant for interagency transportation representation | 10/1/2017 | 12/1/2018 | \$35,317.50 | \$35,317.50 | \$35,317.50 | \$35,317.50 |
| | Brunk Government Relations | Brunk Government Relations | . . | | | | | | |
| MGT | Services | Consultant Contract | Consultant for interagency transportation representation | 10/1/2017 | 12/1/2018 | \$2,167.50 | \$2,167.50 | \$2,167.50 | \$2,167.50 |
| мот | Mana hastituta of hasting has | CR 19-0901 - VERA Legal Services | | 0/40/0040 | 0/45/0000 | #04.074.00 | #0.00 | #04.074.00 | #0.00 |
| MGT | Vera Institute of Justice, Inc. | Contract | CR 19-0901 - VERA Legal Services Contract | 9/16/2019 | 9/15/2020 | \$84,374.00 | \$0.00 | \$84,374.00 | \$0.00 |
| MGT | Kimley-Horn and Associates | Professional Service Contract | City of Dallas ADA Self Evaluation and Transition Plan | 9/25/2019 | 9/30/2020 | \$276,000.00 | \$50,000.00 | \$226,000.00 | \$276,000.00 |
| MGT | The University of Texas at Arlington | n Professional Sanvias Contrast | Analysis of Impodiments to Fair Housing | 12/1/2018 | 7/31/2019 | \$72,536.00 | \$68,436.93 | \$4,099.07 | \$72,536.00 |
| MGT | The University of Texas at Annigton | I Professional Service Contract | Analysis of Impediments to Fair Housing Membership in a consortium, consultation on Equity, | 12/1/2010 | 7731/2019 | φ72,550.00 | φ00,430.93 | \$4,099.07 | \$72,550.00 |
| | | | Equity assessment survey, and citywide traaining on | | | | | | |
| MGT | Gov. Alliance on Race and Equity | Professional Service Contract | equity | 12/1/2018 | 12/31/2019 | \$178,500.00 | \$131,750.00 | \$46,750.00 | \$178,500.00 |
| MOT | TARRANT REGIONAL WATER | Creative Services Water is Awesome | oquity | 12/1/2010 | 12/01/2010 | ψ170,000.00 | φ101,700.00 | ψ+0,7 50.00 | φ170,000.00 |
| MGT | DISTRICT | Campaign | Creative Services Water is Awesome Campaign | 11/12/2018 | 5/12/2019 | \$17,258.51 | \$17,258.51 | \$17,258.51 | \$17,258.51 |
| mor | Biotraior | Professional Media Monitoring | | 11/12/2010 | 0/12/2010 | ψ11,200.01 | ¢11,200.01 | ψ11,200.01 | ¢11,200.01 |
| MGT | MELTWATER NEWS US, INC | Services | Professional Media Monitoring Services | 7/22/2019 | 7/21/2020 | \$15,000.00 | \$15,000.00 | \$15,000.00 | \$15,000.00 |
| MGT | AECOM Technical Service, Inc | | Non-Engineering & Environmental Services | 1/23/2019 | 9/30/2020 | \$521,692.80 | \$494,622.60 | \$521,692.80 | \$537,384.70 |
| MGT | Randy C. Cain | | State legislative services | 11/1/2018 | 10/31/2019 | \$71,000.00 | + | + | <i>•••••••••••••••••••••••••••••••••••••</i> |
| MGT | Lorena Campos | | State legislative services | 11/1/2018 | 10/31/2019 | \$64,000.00 | | | |
| MGT | Kwame Walker | | State legislative services | 11/1/2018 | 10/31/2019 | \$70,000.00 | | | |
| | Brunk Government Relations | | | | | | | | |
| MGT | Services, LLC | | State legislative services | 11/1/2018 | 10/31/2019 | \$37,500.00 | | | |
| MGT | Paul Schlesinger | | Federal legislative services | 11/1/2018 | 10/31/2019 | \$31,600.00 | | | |
| MGT | Hector Alcalde | | Federal legislative services | 11/1/2018 | 10/31/2019 | \$53,400.00 | | | |
| MGT | CapitalEdge Strategies, LLC | | Federal legislative services | 11/1/2018 | 10/31/2019 | \$160,000.00 | | | |
| MGT | Hector Alcalde | | Federal legislative services | 11/1/2019 | 10/31/2020 | \$53,400.00 | | | |
| MGT | Paul Schlesinger | | Federal legislative services | 11/1/2019 | 10/31/2020 | \$31,600.00 | | | |
| MGT | CapitalEdge Strategies, LLC | | Federal legislative services | 11/1/2019 | 10/31/2020 | \$16,000.00 | | | |
| MGT | CapitalEdge Strategies, LLC | | Federal legislative services | 1/1/2018 | 9/30/2018 | \$120,109.59 | | | |
| MGT | Hector Alcalde | | Federal legislative services | 1/1/2018 | 9/30/2018 | \$40,086.58 | | | |
| MGT | Paul Schlesinger | | Federal legislative services | 1/1/2018 | 9/30/2018 | \$23,721.64 | | | |
| MGT | MGT Consulting Group | | Availability and Disparity Study | 10/9/2018 | | \$400,568.00 | | | |
| | | | 2018 Dallas Cultural Plan consultants - 1/2 paid by | | | | | | |
| ~~. | Lord Cultural Resources Planning | Lord Contracting Resources AA#17- | philanthropy, used local subcontractors bcWorkshop, | | 10/01/0010 | * == • • • • • • | | *=== | |
| OCA | and Management Inc. | 0847 | idyllic interactive, and local HR&A office | 7/1/2017 | 12/31/2018 | \$559,000.00 | \$559,000.00 | \$559,000.00 | \$559,000.00 |
| OCA | Headquarters LTD | OCA - Headquarters LLC | Website design for SpaceFinderDallas.com | 5/8/2019 | 5/8/2020 | \$23,550.00 | \$23,530.00 | \$23,530.00 | \$23,530.00 |
| | INNOVATIVE EMERGENCY | | | | | | | | |
| 0514 | MANAGEMENT | | | 44/00/0040 | F/00/0000 | #00.070.74 | \$00.070.74 | #00.070.74 | #00.070.74 |
| OEM | | Disaster Recovery Plan for OEM | Disaster Recovery Plan for OEM | 11/26/2019 | 5/26/2020 | \$96,672.71 | \$96,672.71 | \$96,672.71 | \$96,672.71 |
| | | | Concultant convises for Complex Coordinated Terrorist | | | | | | |
| OEM | MANAGEMENT | Houston-Galveston CO-OP for CCTA | Consultant services for Complex Coordinated Terrorist Attack Grant | 7/1/2018 | 7/31/2020 | \$673,963.81 | \$192,317.40 | \$673,963.81 | \$192,317.40 |
| OEM | | EMS External Auditor Contract | | 1/1/2010 | 113 1/2020 | φ073,903.01 | φ192,317.40 | \$073,903.01 | φ192,317.40 |
| OEQS | DQS, Inc. | Extension | EMS External Auditor Extension of Contract | 8/30/2019 | 9/30/2020 | \$960,898.00 | | | |
| OEQS | BSI EHS Services and Solutions | Extension | EMS Database Creation and Maintenance | 5/24/2017 | 5/24/2022 | \$153,350.00 | | | |
| | USI Insurance Services National | | | 5/24/2017 | JIZ4/2022 | φ100,000.00 | | | |
| ORM | Inc | BKZ1614 | insurance and consulting services | 10/1/2019 | 9/30/2020 | \$2,132,078.15 | \$2,039,913.15 | \$2,132,078.15 | \$2,039,913.15 |
| PER | Holmes Murphy & Associates | Holmes Murphy & Associates | Employee Health Benefits Consultants | 11/1/2019 | 6/30/2020 | \$126,000.00 | \$126,000.00 | \$126,000.00 | \$126,000.00 |
| PER | Holmes Murphy & Associates | Holmes Murphy & Associates | Employee Health Benefits Consultants | 12/20/2018 | 10/31/2019 | \$221,550.00 | \$120,000.00 | \$221,550.00 | \$221,550.00 |
| PER | Holmes Murphy & Associates | Holmes Murphy & Associates | Employee Health Benefits Consultants | 11/1/2016 | 9/30/2019 | \$224,550.00 | \$224,550.00 | \$224,550.00 | \$224,550.00 |
| PER | Holmes Murphy & Associates | Holmes Murphy & Associates | Employee Health Benefits Consultants | 11/1/2017 | 9/30/2019 | \$212,172.88 | \$212,172.88 | \$212,172.88 | \$212,172.88 |
| PER | Holmes Murphy & Associates | Holmes Murphy & Associates | Employee Health Benefits Consultants | 11/1/2016 | 6/30/2017 | \$225,000.00 | \$225,000.00 | \$225,000.00 | \$225,000.00 |
| | | | Employee Hourin Bonomo Conounanto | 11/1/2010 | 0,00,2011 | <i>\\</i> 220,000.00 | <i><i><i><i></i></i></i></i> | <i><i><i><i><i><i></i></i></i></i></i></i> | <i>\\\\\\\\\\\\\</i> |

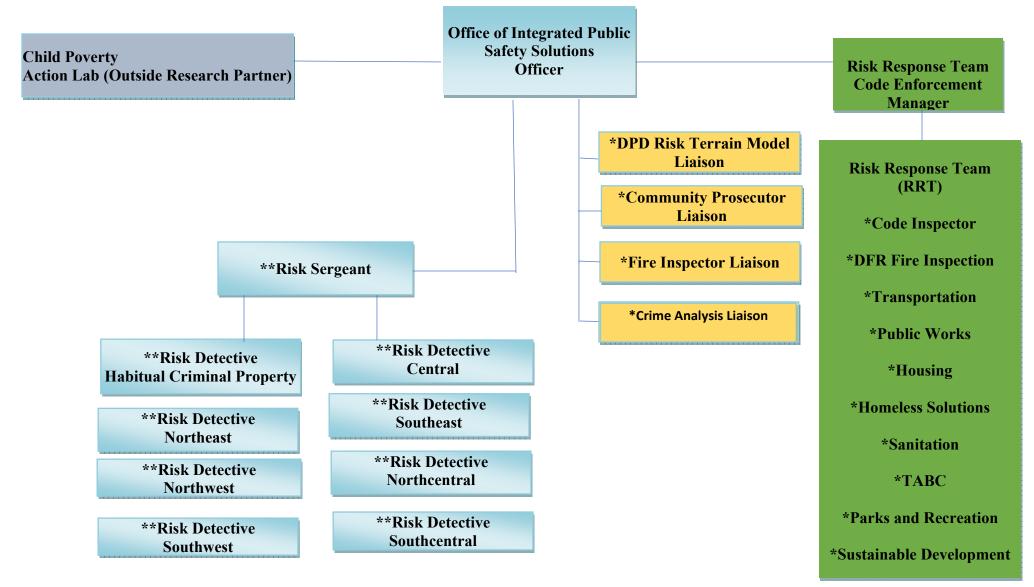
| | | | | Effective | Effective End | | | Order total amt by | Expended |
|------|--|--|--|------------|---------------|----------------------|----------------|--------------------|----------------|
| Dept | Vendor Legal Name | Document Name | Description | Begin Date | Date | Order total amt | Expended amt | vendor | Amt by Vendor |
| PER | AFFION PUBLIC | Professional service contract | Professional Services | 1/4/2016 | 12/31/2018 | \$29,000.00 | \$29,000.00 | \$29,000.00 | \$29,000.00 |
| PER | AFFION PUBLIC | Professional service contract | Professional Services | 8/25/2016 | 7/30/2017 | \$30,000.00 | \$30,000.00 | \$30,000.00 | \$30,000.00 |
| PER | Anthony W. Gilliard | Professional service contract | Professional Services | 11/18/2015 | 12/31/2017 | \$7,175.00 | \$7,175.00 | \$7,175.00 | \$7,175.00 |
| | Denton Navarro Rocha Bernal & | | | | | | | | |
| PER | Zech, P.C. | Professional service contract | Professional Services | 1/11/2016 | 12/31/2019 | \$28,836.82 | \$28,836.82 | \$28,836.82 | \$28,836.82 |
| PER | Management Partners Inc. | Consultant service contract | Professional Services | 10/1/2018 | 9/30/2020 | \$26,089.85 | \$26,089.85 | \$26,089.85 | \$26,089.85 |
| PER | Management Partners Inc. | Consultant service contract | Professional Services | 5/1/2017 | 4/30/2019 | \$49,900.00 | \$49,900.00 | \$49,900.00 | \$49,900.00 |
| PER | NP&S Management | Service contract | Professional Services | 10/1/2015 | 9/30/2017 | \$24,000.00 | \$24,000.00 | \$24,000.00 | \$24,000.00 |
| PER | NP&S Management | Service contract | Professional Services | 10/1/2015 | 9/30/2017 | \$24,000.00 | \$24,000.00 | \$24,000.00 | \$24,000.00 |
| PER | Prudential Global Network, LLC | Professional service contract | Professional Services | 12/17/2018 | 9/30/2019 | \$48,000.00 | \$48,000.00 | \$48,000.00 | \$48,000.00 |
| PER | Ralph Andersen & Associates | Professional service contract | Professional Services | 3/22/2017 | 3/21/2019 | \$53,950.00 | \$53,950.00 | \$53,950.00 | \$53,950.00 |
| PER | Ralph Andersen & Associates | Professional service contract | Professional Services | 3/20/2017 | 3/1/2018 | \$28,750.00 | \$28,750.00 | \$28,750.00 | \$28,750.00 |
| PER | Ralph Andersen & Associates | Service contract | Professional Services | 8/5/2015 | 7/31/2017 | \$28,750.00 | \$28,750.00 | \$28,750.00 | \$28,750.00 |
| PER | RiseSmart, Inc. | Professional Service | Professional Services | 6/1/2017 | 9/30/2018 | \$5,000.00 | \$5,000.00 | \$5,000.00 | \$5,000.00 |
| PER | Springsted Waters Incorporated | Professional Service | Professional Services | 8/4/2017 | 7/31/2019 | \$14,700.00 | \$14,700.00 | \$14,700.00 | \$14,700.00 |
| | | | | | | | | | |
| PER | THE HARBECK COMPANY, INC. | | Professional Services | 10/1/2015 | 9/30/2017 | \$25,000.00 | \$25,000.00 | \$25,000.00 | \$25,000.00 |
| PER | Public Sector Personnal | Compensation Study | Compensation Study | 8/28/2019 | 8/27/2021 | \$225,000.00 | \$225,000.00 | \$225,000.00 | \$67,000.00 |
| PER | Prudential Global Network | Emp. Comp consulting service | Emp. Comp consulting service | 1/17/2019 | 6/30/2019 | \$48,000.00 | \$48,000.00 | \$48,000.00 | \$48,000.00 |
| PER | Deloitte Consulting LLP | Process Improvement | Process Improvement | 12/11/2019 | 3/30/2020 | \$49,995.00 | \$49,995.00 | \$49,995.00 | |
| PER | Deloitte Consulting LLP | Forensic Analysis | Forensic Analysis | 5/22/2019 | 3/30/2020 | \$49,999.00 | \$49,999.00 | \$49,999.00 | \$49,999.00 |
| | | of roles and responsibilities, business practices, management systems, communications, work planning and | Consultant service for an assessment of roles and responsibilities, business practices, management | | | | | | |
| PER | Management Partners | goal setting | systems, communications, work planning and goal setting | 10/1/2018 | 9/20/2020 | \$33,900.00 | \$33,900.00 | \$33.900.00 | \$2,110.00 |
| | Management i artifers | Employee Well Being and Support | systems, communications, work plaining and goal setting | 10/1/2010 | 5/20/2020 | φ00,000.00 | φ00,000.00 | ψ00,000.00 | φ2,110.00 |
| PER | UT Southwestern | Initiative | Employee Well Being and Support Initiative | 9/25/2019 | 9/20/2020 | \$12,000.00 | \$12,000.00 | \$12,000.00 | |
| | er coulinectori | Cultural Assessment to identify issues | | 0/20/2010 | 0/20/2020 | ¢12,000.00 | ¢12,000.00 | ¢12,000.00 | |
| PER | ThinkScale | and weakness in the sanitation services department | Cultural Assessment to identify issues and weakness in the sanitation services department | 6/1/2019 | 5/31/2021 | \$23,750.00 | \$23,750.00 | \$23,750.00 | \$23,750.00 |
| | | Organizational development and | P | | | , , | , , | , ., | , , |
| | | training for HR leaders and Strategic | Providing organizational development and training for HR | | | | | | |
| PER | Lead Strong | Planning Sessions | leaders and Strategic Planning Sessions | 4/1/2019 | 4/1/2020 | \$36,500.00 | \$36,500.00 | \$36,500.00 | \$28,900.00 |
| | C.H. JOHNSON CONSULTING, | | | | | | | | |
| PKR | INC | Fair Park Consulting Services | Fair Park Consulting Services | 4/12/2018 | 12/31/2018 | \$88,720.89 | \$88,720.89 | \$88,720.89 | \$88,720.89 |
| | Brunk Government Relations | Brunk Government Relations | | | | | | | |
| PNV | Services | Consultant Contract | Consultant for interagency transportation representation | 5/11/2016 | 10/31/2017 | \$104,032.20 | \$104,032.20 | \$104,032.20 | \$104,032.20 |
| | | RFP for Comprehensive Land Use | Consultant services focused on scenario | | | | | | |
| PNV | | Plan Udpate | development/analysis and community engagement | | | \$650,000.00 | | | |
| PNV | | Informal Bid for Website Templates | Consultant services to develop web templates to support the comprehensive plan update | | : | \$35,000 to \$50,000 | | | |
| | FIRST SOUTHWEST ASSET | | | | | | | | |
| POM | MANAGEMENT | BSZ1021 | Arbitrage Rebate Calculation and Compliance Services | 1/1/2011 | 9/30/2017 | \$0.00 | \$0.00 | \$0.00 | \$0.00 |
| | PetroChem Inspection Services, | | | | | | | | |
| POM | Inc. | Elevator & Esc. Consulting Services | Elevator & Esc. Consulting Services | 3/25/2015 | 3/25/2020 | \$109,315.00 | \$108,565.00 | \$109,315.00 | \$108,565.00 |
| POM | HACH COMPANY | Formal Proposal BMZ1701 | Flow Monitoring Services & Data Analysis | 4/12/2017 | 4/13/2021 | \$1,104,750.74 | \$1,104,055.74 | \$1,104,750.74 | \$1,104,055.74 |
| POM | ExamWorks, Inc. | | Independent Medical Review Services | 5/11/2016 | 11/10/2020 | \$60,050.00 | \$57,900.00 | \$60,050.00 | \$57,900.00 |
| РОМ | TEXAS A&M ENGINEERING EXTENSION SERVICE- TEEX | TEEX | TEEX Training DFD/DWU | 9/6/2016 | 8/31/2020 | \$333,438.59 | \$316,438.59 | \$333,438.59 | \$316,438.59 |
| | | | | | | | | | |

| | | | | Effective | Effective End | | | Order total amt by | Expended |
|---------|-------------------------------|---|--|------------|---------------|-----------------|--------------|--------------------|---------------|
| Dept | Vendor Legal Name | Document Name | Description | Begin Date | Date | Order total amt | Expended amt | vendor | Amt by Vendor |
| | | | PROF. SERVICE CONCTRACT FOR ENVIRONMENTAL | | | | | | |
| SAN | MODERN GEOSCIENCES, LLC | MODERN GEOSCIENCES LLC | CONSULTING SERVICE | 2/24/2016 | 6 4/30/2017 | \$93,605.79 | \$93,605.79 | \$93,605.79 | \$93,605.79 |
| SAN | Biggs & Matthews | AA-SAN-2020-00013021 | | | | \$14,300.00 | \$14,300.00 | | |
| SAN | Biggs & Matthews | CT-BIGG&Matthw | Envir. Monitor | 8/9/2017 | , | \$191,573.00 | \$189,872.00 | | |
| | Burns & McDonnell Engineering | | Cooperative purchasing agreement contract through ILA with City of San Antonio for on-call solid waste consultant | | | | | | |
| SAN | Company | SAN-2020-00013419 | services | 4/23/2020 | 4/22/2022 | \$454,090.00 | | | |
| | Burns & McDonnell Engineering | | | | | | | | |
| SAN | Company | SAN-2018-00006023 | Solid Waste Consulting Services for SAN | 5/9/2018 | 5/8/2021 | \$226,800.00 | \$151,880.50 | | |
| | | Historic Context Assessment and Survey of Greater Downtown and | | | | | | | |
| SDC/OHP | HHM & Associates Inc. | Intown Dallas | Historic Resources survey and context statement | 5/27/2020 | 5/26/2022 | \$195,000.00 | \$0.00 | \$0.00 | \$0.00 |





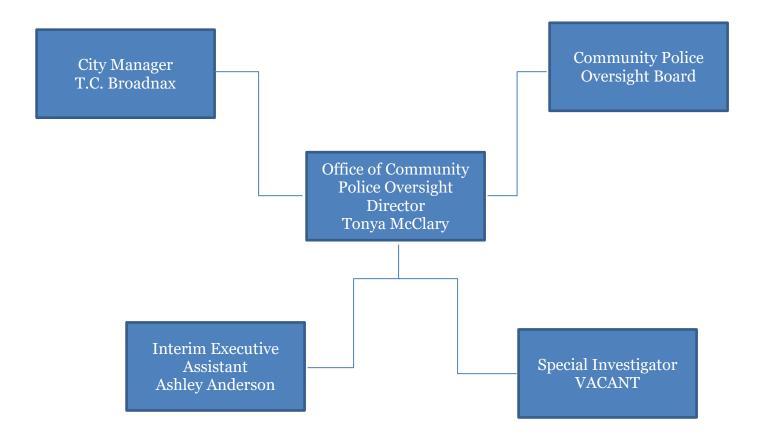
Office of Integrated Public Safety Solutions Organization Chart



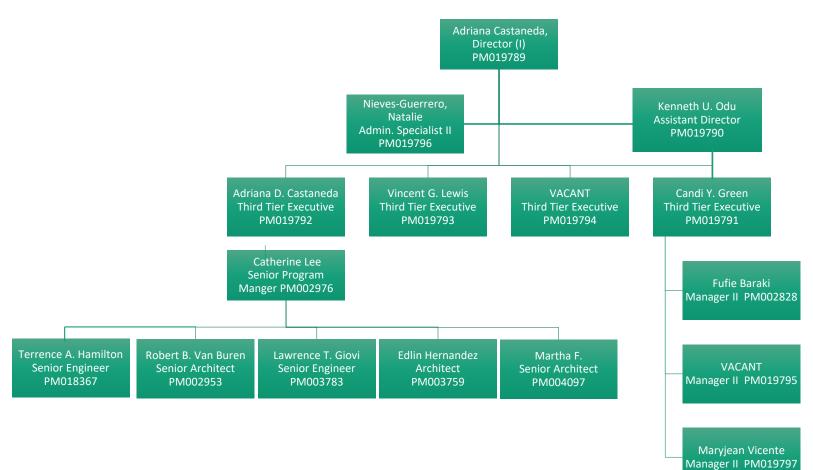
KEY:

* Employee serves as Liaison only and is not assigned to the Office of Integrated Public Safety Solutions ** Risk employees will report up through the OIPSS Officer but will remain assigned to DPD

Office of Commuity Police Oversight Organizational Chart



Office of the Bond Program: Administration





City of Dallas

DEPARTMENT OF PUBLIC WORKS

Division Of The Office Of The Bond Program

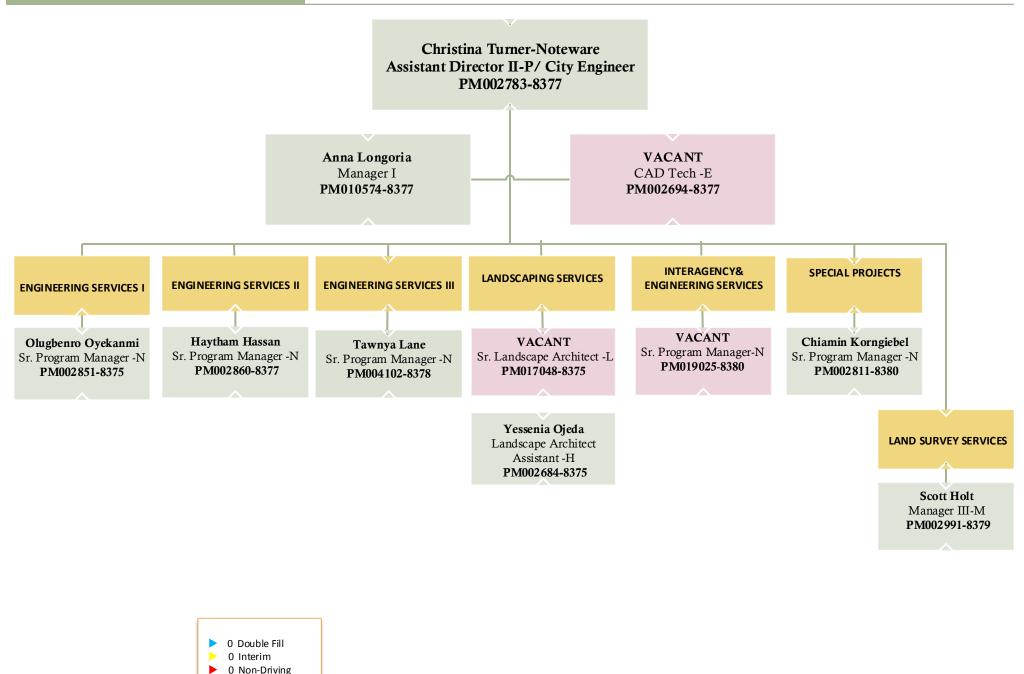
Departmental Org. Chart

Robert M. Perez Director II PM002765-3311

Christina Turner-Noteware

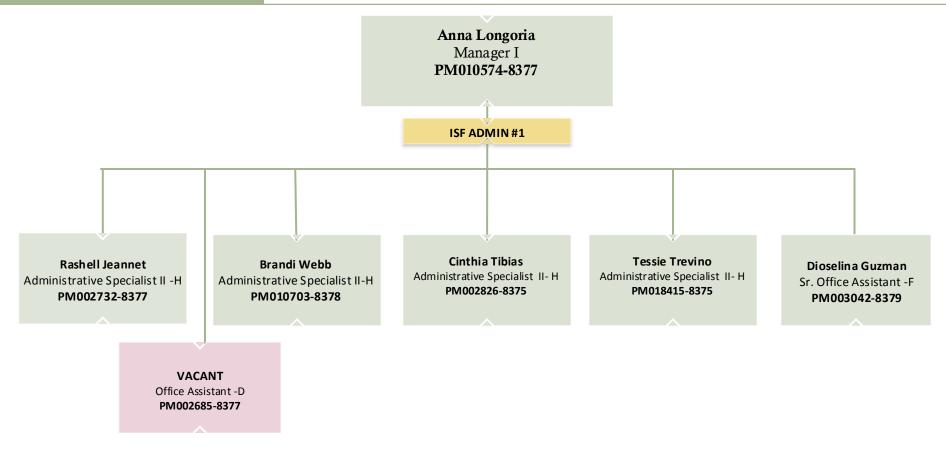
Engineering, Interagency, and Survey Assistant Director II-P City Engineer **PM002783-8377** Alireza (Ali) Hatefi Resurfacing, Street Cut, Construction Inspection and Pavement Management Assistant Director II PM003022-8376






9 Filled

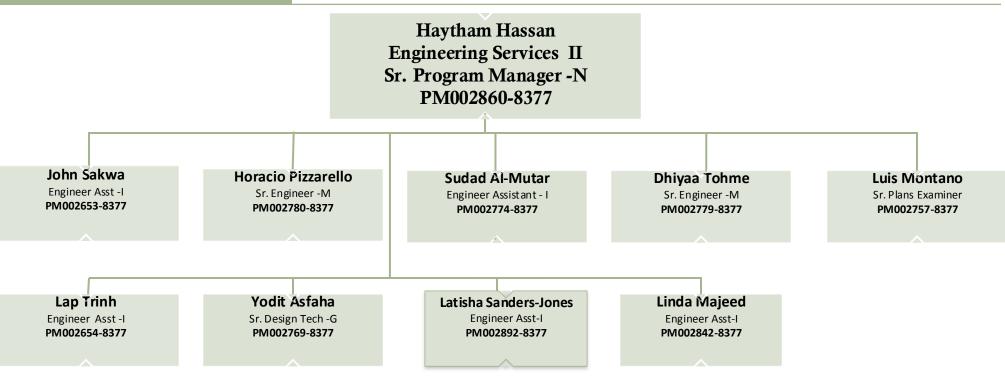
3 Vacant 11 Total FTE



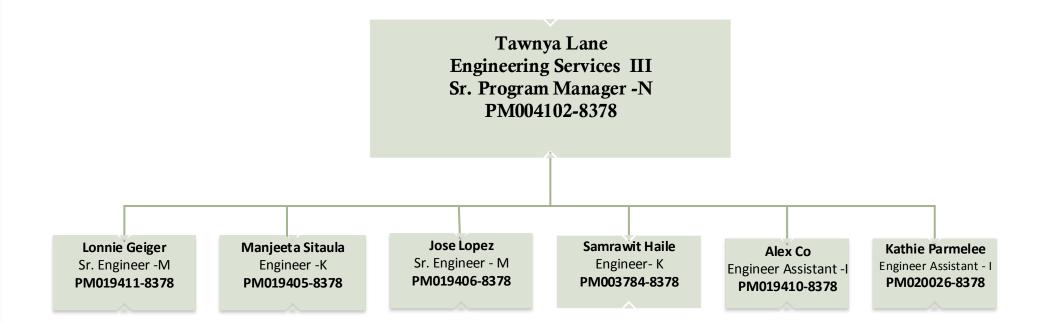




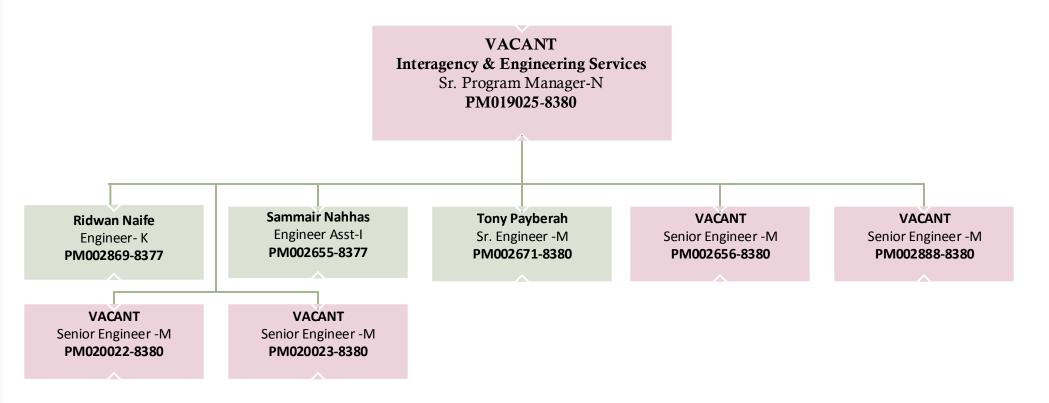









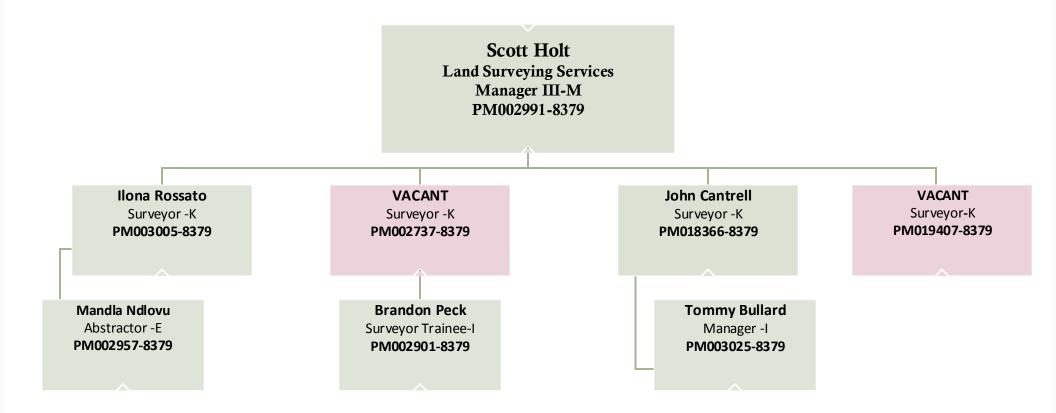




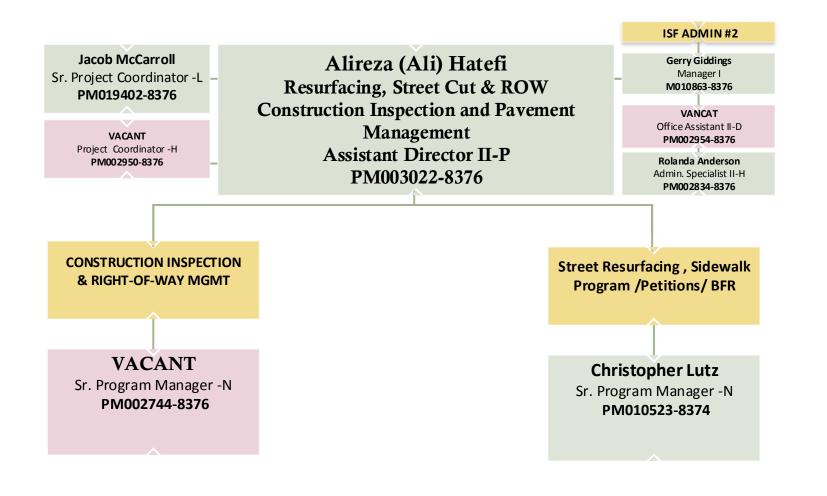




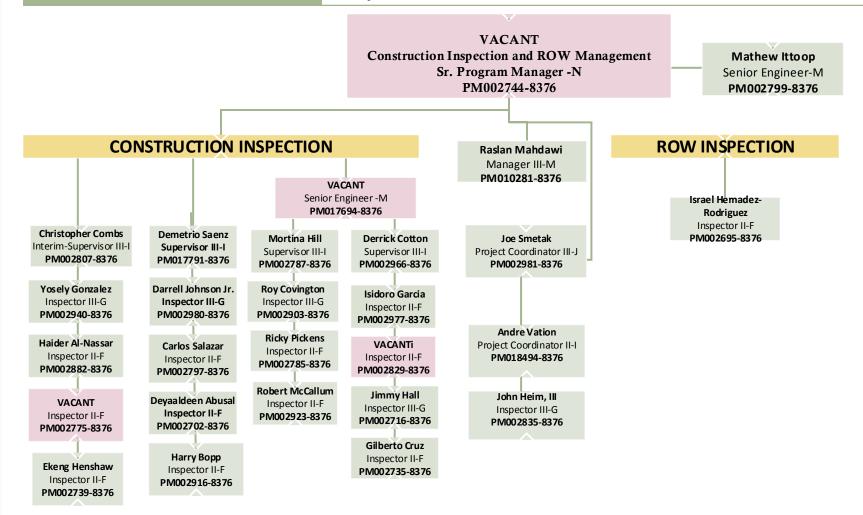





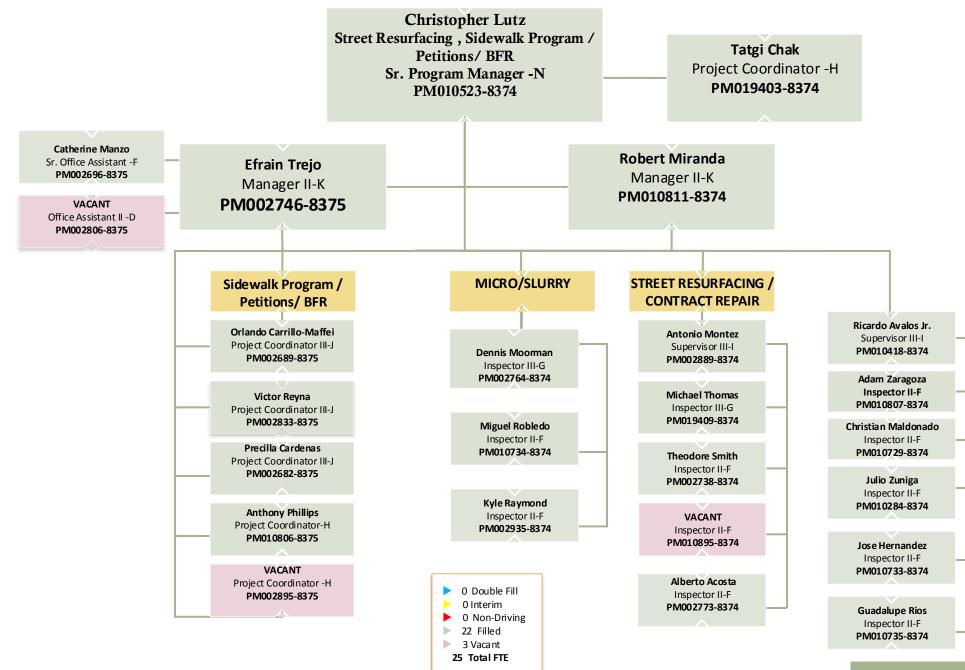




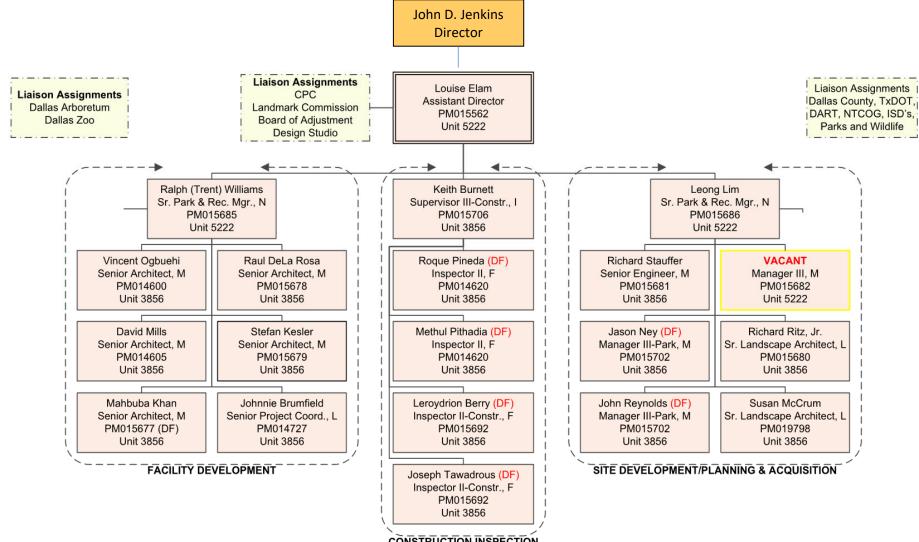






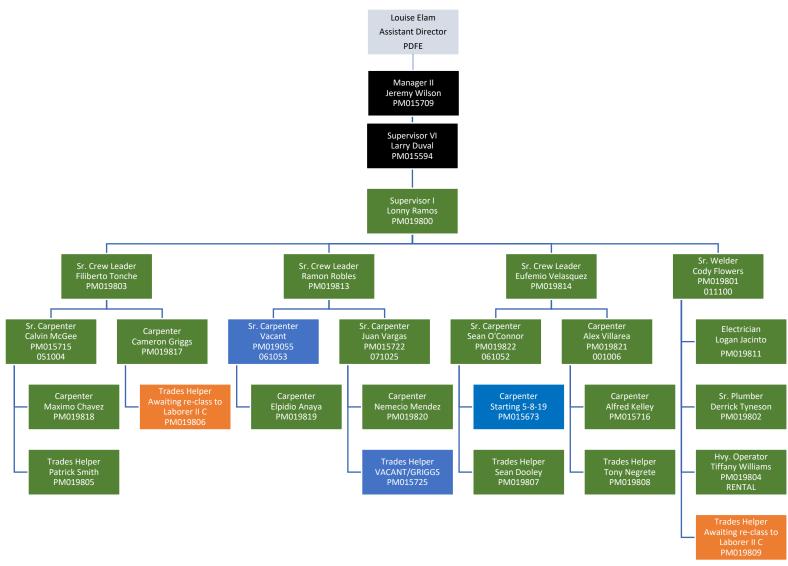


Park and Recreation Office of the Bond Program



CONSTRUCTION INSPECTION

Park and Recreation Office of the Bond Program



Blue = positions that need to be hired

Green = Filled positions

Orange = Paperwork started, waiting for re-class approval

Black = Paid 100% from other Org.

| New Offices: Positions and Salaries |
|-------------------------------------|
|-------------------------------------|

| Department | Positions | New Exist | | | Salary |
|--------------------------------------|-----------------------------|--------------|-------|----|-----------|
| | Assistant Director | New | | \$ | 130,512 |
| Office of Community Police Oversight | Executive Assistant | New | | \$ | 66,110 |
| – New | Operations Research Analyst | New | | \$ | 72,720 |
| | | | Total | \$ | 269,342 |
| | Program Administrator | New | | \$ | 117,588 |
| Office of Equity – New | Manager II | New | | \$ | 88,958 |
| | Partner Liaison | Existing | | \$ | 73,365 |
| | | | Total | | 279,910 |
| Office of Integrated Public Safety | Assistant Director | Existing | | \$ | 150,211 |
| Solutions – New | | | Total | \$ | 150,211 |
| | Sr Program Manager | Existing | | \$ | 101,994 |
| Resilience - New | Operations Research Analyst | Existing | | \$ | 71,575 |
| Itesilence - New | Intern | Existing | | \$ | 15,000 |
| | | | Total | - | 188,569 |
| | Director | Existing | | \$ | 166,376 |
| Office of Welcoming Communities | Outreach Specialist I | Existing | | \$ | 79,839 |
| and Immigrant Affairs – New | Sr Program Manager | New | | \$ | 125,614 |
| | | | Total | - | 371,829 |
| | Manager II | Existing | | \$ | 75,750 |
| | Director | New | | \$ | 159,085 |
| | Asst Dir | New | | \$ | 135,277 |
| | Third Tier Exec | New | | \$ | 126,688 |
| | Third Tier Exec | New | | \$ | 125,768 |
| | Third Tier Exec | New | | \$ | 121,642 |
| | Third Tier Exec | New | | \$ | 123,000 |
| | Manager II | New | | \$ | 79,994 |
| Office of the Bond Program: | Admin Specialist II | New | | \$ | 48,457 |
| Administration – New | Manager II | New | | \$ | 80,302 |
| | Sr Architect | Existing | | \$ | 116,216 |
| | Sr Program Manager | Existing | | \$ | 96,626 |
| | Architect | Existing | | \$ | 79,994 |
| | Sr Engineer | Existing | | \$ | 104,717 |
| | Sr Architect | Existing | | \$ | 108,639 |
| | Sr Engineer | Existing | | \$ | 73,180 |
| | Sr Engineer | New | | \$ | 97,734 |
| | | | Total | \$ | 1,753,067 |

| Department | Positions | New or Existing | | Salary |
|-----------------------------------|----------------|--------------------|----------------------------|-----------|
| | Sr Arch | Existing | \$ | 100,257 |
| | Sr Arch | Existing | \$ | 115,381 |
| | Inspector II | Existing | \$ | 54,844 |
| | Sr Proj Coord | Existing | \$ | 93,661 |
| | Sr Account | New | \$ | 66,110 |
| | Mgr II | New | \$ | 79,994 |
| | Mgr II | New | \$ | 79,994 |
| | Mgr III | Existing | \$ \$ \$ \$ | 130,888 |
| | Sr Arch | Existing | \$ | 98,324 |
| | Sr Arch | Existing | \$ | 128,100 |
| | Sr Arch | Existing | \$ | 102,517 |
| | Sr Lands Arch | Existing | \$ | 94,786 |
| | Sr Engineer | Existing | \$ | 118,814 |
| | Inspector II | Existing | \$ | 52,238 |
| | Mgr III | Existing | \$ | 96,547 |
| | Supv III | Existing | \$ | 81,087 |
| | Sr Lands Arch | New | \$ | 88,849 |
| | Mgr III | New | | 97,734 |
| | Inspector II | Existing | \$ \$ \$ \$ \$ \$ \$ \$ | 52,238 |
| | Sr Lands Arch | Existing | \$ | 88,849 |
| | Carpenter | Existing | \$ | 39,859 |
| | Sr. Carpenter | Existing | \$ | 48,487 |
| | Carpenter | Existing | \$ | 41,049 |
| Park and Recreation Office of the | Sr. Carpenter | Existing | \$ | 47,075 |
| Bond Program – New | Trades Helper | Existing | \$ | 32,941 |
| | Sr. Carpenter | Existing | \$ | 43,845 |
| | Supervisor | Existing | | 68,260 |
| | Sr Welder | Existing | \$ \$ | 37,878 |
| | Sr Plumber | Existing | \$ | 56,786 |
| | Sr Crew Leader | Existing | \$ | 52,111 |
| | Hvy Equip Oper | Existing | \$ | 40,409 |
| | Trades Helper | Existing | \$ | 27,648 |
| | Trades Helper | Existing | \$ | 32,941 |
| | Trades Helper | Existing | \$ | 27,648 |
| | Trades Helper | Existing | \$ | 32,941 |
| | Trades Helper | Existing | \$ | 32,941 |
| | Trades Helper | Existing | \$ | 32,941 |
| | Electrician | Existing | \$ | 54,812 |
| | Sr Crew Leader | Existing | | 52,238 |
| | Sr Crew Leader | Existing | \$ \$ | 53,295 |
| | Carpenter | Existing | \$ | 37,566 |
| | Carpenter | Existing | Ψ \$ | 37,566 |
| | Carpenter | Existing | Ψ \$ | 36,470 |
| 1 | Carpenter | Existing | φ \$ | 36,470 |
| | Carpenter | Existing | φ \$ | 37,566 |
| 1 | Sr Carpenter | Existing | φ \$ | 42,487 |
| | | | tal \$ | 2,905,444 |

New Offices: Positions and Salaries

| New Offices: Positions and Salaries | New Offices: | Positions | and | Salaries |
|-------------------------------------|--------------|-----------|-----|----------|
|-------------------------------------|--------------|-----------|-----|----------|

| Project Spec Inspector II | Existing Existing | \$ | 65,000 |
|------------------------------|--|--|--|
| , , | - | | 0000 |
| | Existing | \$ | 54,844 |
| Inspector III | Existing | \$ | 54,942 |
| Inspector II | Existing | \$ | 53,200 |
| Supv III | Existing | \$ | 57,939 |
| Inspector II | Existing | \$ | 52,292 |
| Inspector II | Existing | \$ | 55,112 |
| Supv III | Existing | \$ | 69,056 |
| | 5 | \$ | 101,458 |
| • | | | 48,471 |
| • | • | \$ | 52,543 |
| - | • | \$ | 53,035 |
| • | • | \$ | 53,053 |
| • | - | \$ ¢ | 48,574 |
| - | • | ን ድ | 105,412 |
| • | 5 | ን ድ | 45,000 |
| • | 0 | φ Φ | 69,993 59,234 |
| • | • | φ Φ | 59,234 85,000 |
| - | 0 | Ψ \$ | 75,478 |
| | • | Ψ \$ | 56,820 |
| | - | \$ | 74,402 |
| - | • | | 61,243 |
| | • | \$ | 36,112 |
| | - | | 82,811 |
| - | • | \$ | 85,000 |
| OA II | Existing | \$ | 35,000 |
| Admin Spc II | Existing | \$ | 45,000 |
| Proj Coord III | Existing | \$ | 77,008 |
| Sr Prog Mgr | Existing | \$ | 128,015 |
| Sr Engineer | Existing | \$ | 63,651 |
| | • | | 101,416 |
| - | - | | 67,381 |
| | - | | 45,000 |
| | • | \$ | 109,149 |
| - | - | \$ | 67,381 |
| | - | \$ | 65,797 |
| | - | \$ | 80,000 |
| • | - | ራ የ | 45,000 |
| | - | ው ወ | 48,916 45.000 |
| • | - | ф Ф | 45,000 59,234 |
| • | • | | 59,234 45,000 |
| - | • | ዋ ድ | 45,000 48,867 |
| | - | | 120,750 |
| | Inspector II Supv III Inspector II Inspector II Supv III Sr Prog Mgr Inspector II Inspector II Inspector II Inspector II Inspector II Inspector II Inspector II Inspector II Inspector II Inspector III Sr Engineer Proj Coord III Lands Arch Asst Proj Coord III Sr Design Tech Sr OA Mgr II Sr Engineer OA II Admin Spc II Proj Coord III Sr Prog Mgr | Inspector IIExistingSupv IIIExistingInspector IIExistingSupv IIIExistingSr Prog MgrExistingInspector IIExistingInspector IIIExistingInspector IIIExistingSr EngineerExistingProj Coord IIIExistingSr Design TechExistingSr OAExistingMgr IIExistingSr Cord IIIExistingSr Prog MgrExistingSr Prog MgrExistingSr Prog MgrExistingSr EngineerExistingSr EngineerExisting | Inspector IIExisting\$Supv IIIExisting\$Inspector IIExisting\$Inspector IIExisting\$Supv IIIExisting\$Supv IIIExisting\$Inspector IIExisting\$Inspector IIIExisting\$Inspector IIIExisting\$Inspector IIIExisting\$Inspector IIIExisting\$Inspector IIIExisting\$Inspector IIIExisting\$Sr EngineerExisting\$Proj Coord IIIExisting\$Sr Design TechExisting\$Sr EngineerExisting\$Proj Coord IIIExisting\$Sr EngineerExisting\$Sr Prog MgrExisting\$Sr EngineerExisting\$Sr EngineerExisting\$Sr EngineerExisting\$Sr EngineerExisting\$Sr EngineerExisting\$Sr EngineerExisting\$Sr EngineerExisting\$ </td |

| New Offices: Positions ar | nd Salaries |
|---------------------------|-------------|
|---------------------------|-------------|

| Department | Positions | New or Existing | | Salary |
|---------------------------------|----------------|--------------------|----------------------------|---------|
| | Inspector II | Existing | \$ | - |
| | Inspector II | Existing | \$ | 49,835 |
| | Supv III | Existing | \$ | 69,010 |
| | Inspector II | Existing | \$ | 47,690 |
| | Sr Engineer | Existing | \$ | 95,898 |
| | Supv III | Existing | | 62,546 |
| | Inspector II | Existing | \$ \$ \$ \$ \$ | 45,000 |
| | Admin Spc II | Existing | \$ | 42,430 |
| | Inspector III | Existing | \$ | 55,210 |
| | Inspector II | Existing | | 52,313 |
| | Inspector III | Existing | \$ \$ | 60,339 |
| | Inspector II | Existing | | 51,705 |
| | Inspector II | Existing | \$ | 54,844 |
| | Inspector III | Existing | \$ \$ \$ | 45,000 |
| | Proj Coord | Existing | \$ | 45,000 |
| | OA II | Existing | \$ | 30,000 |
| | Supv III | Existing | \$ | 60,419 |
| | Inspector II | Existing | \$ | 47,810 |
| | Inspector III | Existing | \$ | 55,507 |
| | Proj Coord III | Existing | \$ | 78,653 |
| | Asst Dir | Existing | \$ | 148,160 |
| Public Works Office of the Bond | Mgr III | Existing | \$ | 84,254 |
| Program – New | Inspector II | Existing | \$\$\$\$\$ | 55,292 |
| | Sr Engineer | New | | 85,000 |
| | Supv III | Existing | \$ | 70,676 |
| | Proj Coord II | Existing | \$ | 66,752 |
| | Supv IV | Existing | \$ \$ \$ \$ | 93,868 |
| | Sr Engineer | New | \$ | 64,418 |
| | Sr Engineer | Existing | \$ | 75,310 |
| | Sr Engineer | Existing | \$ \$ | 64,418 |
| | OA II | New | | 85,000 |
| | CAD Tech | Existing | \$ | 40,000 |
| | Admin Spc II | Existing | \$ | 57,609 |
| | Sr Plans Exam | Existing | \$ | 68,921 |
| | Sr Design Tech | Existing | \$ | 52,800 |
| | Sr Engineer | Existing | \$ | 66,463 |
| | Sr Engineer | Existing | \$ | 100,899 |
| | Sr Engineer | Existing | \$ | 101,716 |
| | Asst Dir | Existing | \$ | 169,096 |
| | Sr Engineer | Existing | \$ | 69,434 |
| | Sr Prog Mgr | Existing | \$ | 128,135 |
| | Sr Engineer | Existing | \$ | 73,722 |
| | Sr Engineer | New | \$ | 85,000 |
| | | Existing | \$ | 71,247 |
| | Sr Engineer | Existing | \$ | - |

New Offices: Positions and Salaries

| Department | Positions | New o Existin | | Salary |
|---------------------------------|--------------|------------------|-------------------------------|-----------|
| | Sr Prog Mgr | Existing | \$ | 129,640 |
| | Admin Spc II | Existing | \$ | 46,953 |
| | Sr Engineer | Existing | \$ | 81,596 |
| | Sr Engineer | Existing | \$ \$ \$ \$ | 96,359 |
| | Sr Engineer | Existing | \$ | 95,093 |
| | Sr Engineer | Existing | \$ | 99,778 |
| | Sr Engineer | Existing | \$ | 64,418 |
| | Surveyor | Existing | | 102,561 |
| | Surveyor Trn | Existing | \$ \$ \$ \$ \$ \$ \$ \$ \$ \$ | 62,533 |
| | Abstractor | Existing | \$ | 45,822 |
| | Mgr III | Existing | \$ | 110,415 |
| | Surveyor | Existing | \$ | 90,890 |
| Public Works Office of the Bond | Mgr | Existing | \$ | 52,522 |
| Program – New | Sr OA | Existing | \$ | 45,513 |
| Program – New | Surveyor | Existing | \$ | 84,160 |
| | Surveyor | Existing | \$ | 80,000 |
| | Sr Engineer | New | \$ | 85,000 |
| | Sr Engineer | Existing | \$ | 81,698 |
| | Sr Engineer | Existing | \$ | 100,052 |
| | Sr Prog Mgr | Existing | \$ | 129,298 |
| | Sr Engineer | Existing | \$ | 85,000 |
| | Sr Prog Mgr | Existing | \$ | 124,642 |
| | Sr Engineer | Existing | \$ \$ | 85,000 |
| | Sr Engineer | Existing | | 85,000 |
| | Sr Engineer | Existing | \$ | 85,000 |
| | Sr Engineer | Existing | \$ | 85,000 |
| | | - | Total \$ | 8,129,923 |